

# FELLSMERE WATER CONTROL DISTRICT

## **INDIAN RIVER COUNTY**

LANDOWNERS' MEETING & REGULAR BOARD MEETING MAY 11, 2023 10:00 A.M.

Special District Services, Inc.
The Oaks Center
2501A Burns Road
Palm Beach Gardens, FL 33410

www.fellsmerewcd.org

561.630.4922 Telephone 877.SDS.4922 Toll Free 561.630.4923 Facsimile

#### AGENDA FELLSMERE WATER CONTROL DISTRICT

109 North Willow Street Fellsmere, Florida 32948

#### LANDOWNERS' MEETING

May 11, 2023 10:00 a.m.

A.	Call to Order
B.	Proof of Publication
C.	Establish Quorum
D.	Consider Adoption of Election Procedures
E.	Election of Chair for Landowners Meeting
F.	Election of Secretary for Landowners' Meeting
G.	Approval of Minutes
	1. May 12, 2022 Landowners' Meeting Minutes
H.	Election of Supervisors
	1. Determine Number of Voting Units Represented or Assigned by Proxy
	2. Nomination of Supervisors
	3. Casting of Ballots
	4. Ballot Tabulation and Result
I.	Other Business
	1. Receive Treasurer's Report
	2. Receive Engineer's Report
J.	Landowners' Comments
K.	Adjourn

#### **Public Notice**

04/20/2023

**Share** 

**Print** 

FELLSMERE WATER CONTROL DISTRICT NOTICE OF ANNUAL LANDOWNERS' MEETING & REGULAR BOARD MEETING NOTICE IS HEREBY GIVEN that the Board of Supervisors (Board) of the Fellsmere Water Control District (District) will hold an Annual Landowners' Meeting on May 11, 2023, at 10:00 a.m. in the District Offices located at 109 North Willow Street, Fellsmere, Florida 32948. The primary purpose of the Landowners' Meeting is to elect one (1) Supervisor to the District Board of Supervisors. Each Landowner may vote in person or by written proxy and is entitled to cast one vote per acre of land owned within the respective District. Copies of proxy forms and the Agendas for this meeting may be obtained from the District's website or by contacting the District Manager at (772) 345-5119 and/or toll free at 1-877-737-4922 at least five (5) days prior to the date of this meeting. Immediately following the Annual Landowners' Meeting, a Regular Board Meeting will be held. The purpose of the Regular Board Meeting is for the Board to address any business which may lawfully & properly come before the Board. The meetings are open to the public and will be conducted in accordance with the provisions of Florida law. There may be occasions when Board Members or District Staff may participate by speaker telephone. A copy of the Agendas for the meetings may be obtained from the District's website (www.fellsmerewatercontroldistrict.org) or by contacting the District Manager at (772) 345-5119. Any person requiring special accommodations at these meetings because of a disability or physical impairment should contact the District Manager's Office at least forty-eight (48) hours prior to the meetings. If you are hearing or speech impaired, please contact the Florida Relay Service by dialing 7-1-1, or 1-800-955-8771 (TTY) / 1-800-955-8770 (Voice), for aid in contacting the District Manager's Office. Each person who decides to appeal any decision made by the Board with respect to any matter considered at the meetings is advised that person will need a record of proceedings and that accordingly, the person may need to ensure that a verbatim record of the proceedings is made, including the testimony and evidence upon which such appeal is to be based. FELLSMERE WATER CONTROL DISTRICT www.fellsmerewatercontroldistrict.org PUBLISH: ST. LUCIE NEWS TRIBUNE 04/20/23 & 04/27/23 TCN5671975



## FELLSMERE WATER CONTROL DISTRICT ELECTION PROCEDURES

#### 1. Landowners' Meeting

In accordance with the provisions of Chapter 2007-309, Laws of Florida, and applicable provisions of Chapter 298, it is required that an annual meeting of the Landowners of the District be held in June of each year for the purpose of electing a supervisor. To take the place of the retiring supervisor and hearing reports of the board of supervisors. The assembled Landowners shall organize by electing a Chairperson, who shall preside over the meeting; and a Secretary shall also be elected for recording purposes.

#### 2. Establishment of Quorum

Any Landowner(s) present or voting by proxy shall constitute a quorum at the meeting of the Landowners.

#### 3. Nomination of Candidates

At the meeting, the Chairperson shall call for nominations from the floor for Candidates for the Board of Supervisors. When there are no further nominations, the Chairperson shall close the floor for nominations. The names of each Candidate and the spelling of their names shall be announced. Nominees need not be present to be nominated.

#### 4. Voting

Each Landowner shall be entitled to cast one vote for each acre (or lot parcel), or any fraction thereof, of land owned by him or her in the District, for each open position on the Board. (For example, if there are three positions open, an owner of one acre or less (or one lot parcel) may cast one vote for each of the three positions. An owner of two acres (or two lot parcels) may cast two votes for each of the three positions.) Each Landowner shall be entitled to vote either in person or by a representative present with a lawful written proxy.

#### 5. Registration for Casting Ballots

The registration process for the casting of ballots by Landowners or their representatives holding their proxies shall be as follows:

a) At the Landowners' Meeting and prior to the commencement of the first casting of ballots for a Board of Supervisor position, each Landowner, or their representative if proxies are being submitted in lieu thereof, shall be directed to register their attendance and the total number of votes by acreage (or lot parcels) to which each claims to be entitled, with the elected Secretary of the meeting or the District's Manager.

- b) At such registration, each Landowner, or their representative with a lawful proxy, shall be provided a numbered ballot for the Board of Supervisor position(s) open for election. A District representative will mark on the ballot the number of votes that such Landowner, or their representative, is registered to cast for each Board of Supervisor position open for election.
- c) All Landowner proxies shall be collected at the time of registration and retained with the Official Records of the District for subsequent certification or verification, if required.

#### 6. Casting of Ballots

Registration and the issuance of ballots shall cease once the Chairperson calls for the commencement of the casting of ballots for the election of a Board of Supervisor and thereafter no additional ballots shall be issued.

The Chairperson will declare that the Landowners, or their representatives, be requested to cast their ballots for the Board of Supervisor(s). Once the ballots have been cast, the Chairperson will call for a collection of the ballots.

#### 7. Counting of Ballots

Following the collection of ballots, the Secretary or District Manager shall be responsible for the tabulation of ballots in order to determine the total number of votes cast for each candidate that is seeking election.

The board of supervisors shall consist of three persons who, except as herein otherwise provided, shall hold office for a term of 3 years and until their successors are duly elected and qualified.

#### 8. Contesting of Election Results

Following the election and announcement of the votes, the Chairperson shall ask the Landowners present, or those representatives holding proxies for Landowners, whether they wish to contest the election results. If no contests are received, said election results shall thereupon be certified.

If there is a contest, the contest must be addressed to the Chairperson and thereupon the individual casting a ballot that is being contested will be required to provide proof of ownership of the acreage for which they voted at the election within five (5) business days of the Landowners' Meeting. The proof of ownership shall be submitted to the District Manager who will thereupon consult with the District's General Counsel and together they will review the material provided and will determine the legality of the contested ballot(s). Once the contests are resolved, the Chairperson shall reconvene the Landowners' Meeting and thereupon certify the election results.

#### 9. Recessing of Annual Landowners' Meeting

In the event there is a contest of a ballot or of the election, the Landowners' Meeting shall be recessed to a future time, date and location, at which time the election findings on the contest shall be reported in accordance with the procedure above and the newly elected Supervisor(s) shall thereupon take their Oath of Office.

#### 10. Miscellaneous Provisions

- a) Each Landowner shall only be entitled to vote in person or by means of a representative attending in person and holding a lawful written proxy in order to cast said Landowner's votes.
- b) Proxies will not require that proof of acreage (or lot parcel) ownership be attached. Rather, proof of ownership must be provided timely by the holder of the proxy, if the proxy is contested in accordance with the procedure above.

#### **DRAFT**

## ANNUAL LANDOWNERS MEETING May 12, 2022 @10:00 a.m.

The annual public meeting of the Landowners of the Fellsmere Water Control District was held on Thursday May 12, 2022, pursuant to public notice published in the <u>Vero Beach Press Journal</u> on April 25, 2022 and May 2, 2022 The meeting was called to order by the Secretary of the Board of Supervisors, Joyce Hertel.

She welcomed everyone to the 104<sup>nd</sup> Annual Landowners Meeting.

Present were Frank Sakuma from SDS., Inc., Richard Carnell, Rodney Tillman, Tyler Spencer from Carter Associates, Mark Mathis from City of Fellsmere and Joyce Hertel.

Frank Sakuma was elected temporary chairman and Joyce Hertel temporary secretary of the meeting, whereupon they assumed the duties of their offices.

Joyce reported representation of 17,573.98 acres present.

Upon motion duly made, seconded and carried, Chairman Frank Sakuma and Secretary Joyce Hertel were made permanent officers of the meeting.

FELLSMERE WATER CONTROL DISTRICT ANNUAL ENGINEER'S REPORT MAY 2022

We are pleased to submit this annual engineer's report as a yearly summary of the engineering related activities involved in the operations and functions of the Fellsmere Water Control District (F.W.C.D.), as required under Chapter 298 of the Florida Statutes.

#### CLIMATOLOGICAL REVIEW

For the seventh consecutive year, hurricane activity began prior to the official June 1st start of the season, with Tropical Storm Ana forming in late May. Three named storms (Elsa, Fred, and Mindy) made landfall in Florida along the panhandle. For the fifth consecutive year, no storms made landfall along the east coast of Florida. The 2021 hurricane season became the second consecutive season to not feature a Category 5 hurricane, after Hurricane Iota was downgraded to Category 4 in late 2020.

Overall activity in the Atlantic basin in 2021 was above-average, with twenty-one named storms, seven hurricanes, four major hurricanes and at least \$70 billion in damages (4th most all-time). This season became the second consecutive season with at least 21 named storms. Making it the first time in history that all of the 21-designated names were utilized in back-to-back seasons. This compares to the long-term averages of 14 named storms, seven hurricanes, and three major hurricanes. The initial NOAA forecast outlook for the 2021 season called for 13-20 named storms, 6-10 hurricanes and 3-5 major hurricanes.

In terms of Accumulated Cyclone Energy (ACE), which measures the combined strength and duration of tropical storms and hurricanes, preliminary data indicate that the 2021 season was above normal. As a comparison, the 2021 season's ACE was 20% above the long-term mean (1991-2020).

Storm	Name Dates	Storm Category at Peak Inter	nsity	Max Wind [mph]	Min. Pressure [mbar]
Ana	May 22 - 23	Tropical Storm	45	1004	
Bill	June 14 - 15	Tropical Storm	65	992	
Claudet	tte June 19	9 – 22     Tropical Storm	45	1004	
Danny	June 27 - 29	Tropical Storm	45	1009	
Elsa	July 1 - 9	Category 1 Hurricane	85	991	
Fred	Aug. 11 - 17	Tropical Storm	65	991	

Grace	Aug. 13 - 21	Categor	y 3 Hurricane	125	962
Henri	Aug. 16 - 23	Categor	ry 1 Hurricane	75	986
Ida	Aug. 26 - Sept.	. 1	Category 4 hurricane	150	929
Kate	Aug. 28 - Sept.	. 1	Tropical Storm	45	1004
Julian	Aug. 28 - 30	Tropica	l Storm	60	993
Larry	Aug. 31 - Sept.	11	Category 3 Hurricane	125	953
Mindy	Sept. 8 - 10	Tropica	l Storm	45	1002
Nichola	s Sept. 12 - 16	Categor	y 1 Hurricane	75	988
Odette	Sept. 17 - 18	Tropico	l Storm	45	1005
Peter	Sept. 19 - 22	Tropico	l Storm	50	1005
Rose	Sept. 19 - 23	Tropica	l Storm	50	1003
Sam	Sept. 22 - Oct.	. 5	Category 4 Hurricane	155	929
Teresa	Sept. 24 - 25	Subtro	pical Storm	45	1008
Victor	Sept. 29 - Oct.	. 4	Tropical Storm	65	997
Wanda	Oct. 31 -				
Nov. 7	Tropical Storm			50	987

See attached U.S. National Weather Service 2021 North Atlantic Hurricane Tracking Chart.

Thankfully, the East Central Coast of Florida, including the F.W.C.D., made it through another year without enduring the devastation of a hurricane event.

Rainfall intensity and distribution varies significantly across the limits of the district in any given rainfall or storm event. The 2021 total yearly rainfall observed and recorded at the Vero Beach Municipal Airport was 40.6 inches, approximately 12.7 inches below the average 53.3"/year.

Measured monthly rainfall, at the FWCD office, during 2021 is as follows:

January	- 0.0"
February	- 1.19"
March	- 0.4"
April	- 6.0"
May	- 0.0"
June	- 2.26"
July	- 3.64"
August -	6.85"
September	- 2.61"
October	- 0.4"
November	- 5.44"
December	- 1.02"

Total annual rainfall measured at the district office is estimated to be 29.81 inches for 2021. This amounts to approximately 22"+/- below the long term annual average rainfall (52") for the area.

Observed rainfall during the current dry season through the first three months of 2021 are: January - 1.75"; February - 0.35", March - 3.46".

MAY 13, 2021 - ANNUAL LANDOWNERS AND BOARD OF SUPERVISORS MEETING - MINUTES

At the May 13, 2021, Annual Landowners Meeting, Greg Nelsen, was nominated and elected to the Board of Supervisors for a three-year term.

At the following Board of Supervisors Organizational Meeting, the following officials were elected/appointed to serve for the following year:

President Richard Carnell

Vice-President Greg Nelson

Secretary Joyce Hertel
Treasurer Rodney Tillman
Deputy Secretary Dawn Cosner
Deputy Treasurer Dawn Cosner

#### FELLSMERE WATER CONTROL DISTRICT ANNUAL PERMIT SUMMARY

Twenty-two (22) permit applications (Numbers 229-21 through 250-22) have been submitted since last year's annual engineer's report.

One (1) of the permit applications was for a AT&T utility crossing, (KMV fiberoptic). Two (2) permits were issued to the City of Fellsmere; for the Broadway Sidewalk, and the New York Sidewalk Projects. O'Reilly Auto Parts and Family Dollar, and Jose De La Hoz submitted permits and they are still under review. The balance of the permit applications is for new culvert driveway crossings, or for outfall/discharge culverts into district canals.

The South Regional Lake, a City of Fellsmere Project was permitted on October 23, 2018 as a Two (2) Phase Project. Phase (1) was completed in the Fall of 2020 and is currently functioning. Phase (2) is currently under construction. This project provides water quality improvements and additional flood storage for the FWCD system during large storm events. A structure located in Ditch 18 diverts water flow into the South Regional Lake where it is cleaned up. The lake is designed to overflow back into the FWCD Ditch 18 at the downstream end during normal flows. During large storm events the water can short circuit by overflowing the diversion structure in Ditch 18 and/or an emergency overflow weir designed into the lake system. The bypass conveyances ensure that the upstream flood elevations are not increased during large storm events after the lake system is placed into service.

The City of Fellsmere's 100th Lane Paving Project was permitted May 31, 2019, and constructed during 2021. This project included the cleaning and regrading of the FWCD Sub-lateral Ditch No PL-12 from the pipe at Willow to the east 680+/- feet.

The permit process for the modification of the Florida Organic Aquaculture site plan has been on-going since 2013. The original permit was issued in 2013 and the site work was started. The F.O.A. applicant/developer submitted a permit modification request with plans and calculations prepared by a new Engineer, The Milcor Group, Inc. Multiple submittals and review comments from the F.W.C.D. occurred over several years. The control of the development has changed hands several times over the years and that has contributed to the delay in addressing the permit process issues. The FWCD adopted a policy of requiring a project approval letter from the land owner before the issuance of a FWCD permit. To date the FWCD has not received the approval letter. No progress has been made in the last year to address the review comments provided to the applicant's engineer on April 24, 2020.

Parabel obtained a permit to construct the site plan improvements on June 8, 2016. They completed the first phase of their duck weed production facility just south of Ditch 23 and west of Park Lateral in the spring of 2018 and

started the permit closeout process. Based on the review of the as-built survey the site work was not completed as per the approved permit plans. Parabel indicated during 2018 and 2019 that the non-compliances would be addressed. Then they updated FWCD that the subject Fellsmere site would be shut down and operations will be consolidated into their facility located on 154th avenue south of SR 60. Recently observations at the site indicate that the facility is still in operation.

A permit application dated 2012 from the F.D.O.T., pertaining to replacement of the I-95 Bridge over the Main Canal was never issued due to disputed design and construction issues. The F.W.C.D. required additional fill and rock rip rap slope stabilization treatment for the transition sections of the realigned F.W.C.D. maintenance road. This requirement was intended to accommodate a safe maintenance road under the bridge for F.W.C.D., as was the conditions before construction started. The contractor has demobilized without constructing the required rip rap. The Courts have dismissed the case without the work being completed.

#### CITY OF FELLSMERE (C.O.F.)

The City of Fellsmere continues to develop strategies and implement improvements to its street and drainage infrastructure, including paving and drainage, and flood mitigation grants. The City has established a Stormwater Utility to aid in funding the projects.

The C.O.F. Stormwater Management Utility Program primarily addresses the secondary drainage system within the City, additional flood protection, and water quality issues mandated by other jurisdictional agencies. It does not overlap or duplicate the responsibilities of the F.W.C.D. regarding the maintenance and operations of the district's primary Lateral and Sub-lateral drainage ditches.

The City has obtained CDBG Grant funds for a Flood Mitigation Project drainage improvement to the Ditch 14, New York Ditch. Also, Fellsmere has obtained a Grant for the 97th Street Flood Mitigation project.

#### ST. JOHNS RIVER WATER MANAGEMENT DISTRICT (S.J.R.W.M.D.)

The S.J.R.W.M.D. Governing Board has budgeted monies for a dispersed water storage pilot project within the F.W.C.D. The land owner, FJV, is currently in the permitting phase. When constructed a pump will redirect water from flowing east in the FWCD Main Canal to the Indian River Lagoon and discharge it into an above ground impoundment located west of Lateral U. The goal is to provide significant reductions in the volume of water being discharged to the Indian River Lagoon. This results in two

benefits, improvement to the water quality of the Lagoon, and secondly additional fresh water is introduced into the St Johns River.

#### WATER QUALITY IN MAIN CANAL

Representative Water Quality sampling for the F.W.C.D. are taken from the Main Canal quarterly (approximately every three months) at the County Road 507 (Babcock Road) bridge.

Currently, and for some time now, the sampling, field analyses, and laboratory analyses are conducted by Pace Analytical Services, Inc. out of Pompano Beach, Florida. The discussion of water quality for this report is based on samples taken during: the 2nd quarter of 2021 through the 1st quarter of 2022.

The acceptable Florida Nutrient Numeric Threshold Limits for Phosphorus is (0.12 mg/L). The F.W.C.D. water quality results for phosphorus are as follows, May 2021 (N/A no test mg/l), August 2021 (0.18 mg/l), November 2021 (0.047 mg/l), and the February 2022 (0.025 mg/l). The August sample has concentration levels that are greater than the 0.12 limit, however, the May and February levels are lower and the overall average of the results is close to the limit.

The Nutrient Numeric Threshold Limit for Total Nitrogen in the Florida Peninsula region is a maximum concentration of 1.54 mg/l. The F.W.C.D. water quality results for Nitrogen for this past year, all samples were below the threshold.

#### ANNUAL ENGINEERING RELATED ACTIVITIES

Attendance at the public/stakeholders' forums, conference calls conducted by the F.D.E.P, or by watching the webinar recordings to represent and assist the F.W.C.D. in addressing Basin Management Action Plan (BMAP) mandates to reduce the pollution currently being discharged into the Indian River Lagoon. The FDEP has determined that pollution reduction allocations to the F.W.C.D. will not be assigned. Instead, the FWCD will be required to report maintenance efforts and support the implementation of water quality improvement projects as may be proposed by other BMAP stakeholders.

On-going annual engineering activities include the following:

- 1) Attend all regularly scheduled meetings of the Board of Supervisors and maintain a District Engineering file.
- 2) Remain on daily call to provide technical assistance and information to District personnel, supervisors, landowners and other governmental and public agencies concerning the operations, functions and regulations of the district.
- 3) Continue to provide technical permit review assistance to the district, and project consultants, in the submission and issuance of all permit applications to assure compliance with F.W.C.D. policies and requirements.
- 4) Attendance at pre-construction meetings for significant site plan or subdivision type projects in the F.W.C.D. Also, provide limited construction inspection to check compliance with F.W.C.D. permit conditions and to minimize the discharge of turbidity from construction sites.
- 5) Review the quarterly stormwater quality analysis from the district.
- 6) Monitor and review the actions and activities of other jurisdictional agencies and related organizations that may affect the operations and functions of the district.
- 7) Review records and files in preparation of the Annual Engineer's Report as required under Florida Statutes Chapter 298.

The FWCD Board of Supervisors entered into a contract with Special District Services in 2019 to provide some of the district's administrative duties along with Joyce Hertel, a long-term District employee who continues to manage the daily office duties.

Once again, we are pleased to report that the district staff, under the direction, guidance and support of the District's Board of Supervisors, continues to maintain and protect the works of improvement of the district, and to provide the landowners within the district a cost-effective level of service for flood protection.

Respectfully submitted, CARTER ASSOCIATES, INC.

## George Simons

George Simons, P.E. District Engineer Fellsmere Water Control District May 11, 2022 Florida Registration #40437 C.O.A. / L.B. #205

The Annual Engineer's report written by George Simons CAI, was read by Tyler Spencer, by motion duly made by Rodney and seconded by Richard was unanimously approved, as submitted was ordered filed and spread upon the minutes.

Joyce stated that the Proof of call was placed in the Scripps treasure coast newspaper for publication.

#### Notice of Landowner's Meeting

Notice is hereby given to all it may concern that the Annual Meeting of the Landowners of the Fellsmere Water Control District will be held Thursday May 12, 2022 at 10:00 a.m. At such meeting, one Supervisor will be elected. Each owner shall be entitled to one vote in person or by proxy in writing, duly signed for each acre of land owned by him in said District. The Department of Environmental Protection, at any such meeting, may represent the state, and shall have the right to vote for Supervisors or upon any matter to come before said meeting to the extent of acreage owned by the state in such District, provided such acreage is subject to assessment to water control district, which vote may be cast by any person designated by said Department.

Guardians may represent their wards, executors, administrators & personal representatives may represent estates or deceased persons and private corporations may be represented by their officers of duly authorized agents. The owners and proxy holders of District acreage who are present at a notice meeting shall constitute a quorum for the purpose holding such election. If a person decides to appeal any decision made by the Board, with respect to any matter considered at such meeting or hearing, she/he will need to ensure that a verbatim record of the proceedings is made which record includes the testimony and evidence upon which the appeal is to be based. Anyone who needs a special accommodation for this meeting may contact the district's office at (772)571-0640 at least 48 hours in advance of meeting. There will be a meeting of the Board of Supervisors immediately following adjournment of the Landowners Meeting.

Board of Supervisors Richard Carnell Greg Nelson Rodney Tillman

The Secretary stated that said call had been published according to law in the <u>Vero Beach Press Journal</u> and that she had received affidavit of publication, and the District Attorney Michael O'Haire reviewed the affidavit. Upon motion duly made, seconded and unanimously carried, reading of the minutes of the previous Landowners Meeting of May 1, 2021 were waived as copies were circulated and adopted with no corrections noted. Joyce then read the roll call of the Landowners presented as follows:

Richard Carnell Proxy for:

Fellsmere Joint Venture 15,551
Bernard Egan Groves 2,008
Fellsmere Estates 14.98
In person 2
TOTAL 17,573.98

Chairman then stated the meeting was now in order to proceed with the nomination and election of one Supervisor for a three-year term, and called for nominations.

Richard Carnell was nominated for a three-year term. There being no further nominations made, the Secretary was instructed on motion duly made, seconded and unanimously carried to cast the entire vote of 17,573.98 acres in behalf of Richard Carnell for a three (3) year term.

#### Oath of Supervisor

State of Florida

Indian River County

I, Richard Carnell do hereby solemnly swear that I will honestly, faithfully and impartially perform the duties involving upon me in office as Supervisors of Fellsmere Water Control District to which office I have been elected, and that I will not neglect any of the duties imposed upon me, Chapter 6458 of laws of Florida (acts of 1913), and all amendments thereto.

#### Signature

Sworn to and subscribed before me this 12th day of May 2022.

#### Richard Carnell

Personally Known Joyce Hertel
Produced Identification Notary Public

State of Florida My commission expires

#### Treasurers Report:

The annual report of the Treasurer was given by Rodney Tillman. It was reported to the Landowners that the financial affairs of the district are in order. Mr. Tillman stated that according to the audit by Kmetz, Etwell, Graham and company CPA the District is in reporting compliance with Chapter 120.553.C of the rules of the Auditor General. Mr. Tillman brought to the Boards attention, the Statement of Revenue and Cash Disbursement" noting there was one posted on the Bulletin Board and in the district's master file and website. This report has been approved and sent to the proper agencies. The report was ordered filed and spread upon the minutes.

#### Attorney's Report:

Michael O'Haire has resigned and retired from the District Attorney so Richard Carnell has tried to contact Michael several times and has not received a call back. Richard has contacted Steve Henderson as a potential attorney and plan on calling Edward Beck Attorney and an attorney in Palm Bay that have knowledge with Special Districts. Richard will bring this information back to the Board at the July 14, Board Meeting with information.

The only other issue pending is to talk to Michael Tomkeiwicz attorney for the litigation FWCD vs. FDOT. If the District choses to appeal the decision, then this paperwork needs to be filed by May 16.

#### Annual Report of the Supervisors:

The Board deferred its' report to that information included in the Engineers Report filed above.

The Landowners meeting adjourned at 10:17 a.m. and proceeded into the Supervisors Meeting.

# LANDOWNER PROXY FELLSMERE WATER CONTROL DISTRICT LANDOWNERS' MEETING

KNOW ALL MEN BY THESE PRESENTS, that the under					
described herein, hereby constitutes and appoints					
considered at said meeting including, but not limited to the Boa in accordance with their discretion on all matters not known o proxy, which may be legally considered at said meeting.	rd of Supervisors. Said Proxy Holder may vote r determined at the time of solicitation of this				
This proxy is to continue in full force and effect from the helandowners' meeting and any adjournment or adjournments written notice of such revocation presented at the annual meet voting rights conferred herein.	thereof, but may be revoked at any time by				
Printed Name of Legal Owner					
Signature of Legal Owner	Date				
Parcel Description*	# of Acres				
* Insert in the space above the street address of each parcel, the identification number of each parcel. [If more space is needed incorporated by reference to an attachment hereto.]					
Pursuant to section 298 Florida Statutes (2023), a fraction of an landowner to one vote with respect thereto.	acre is treated as one (1) acre entitling the				
TOTAL NUMBER OF AUTHORIZED VOTES:  Please note that each eligible acre of land or fraction thereof	is entitled to only one vote, for example, a				

If the Legal Owner is not an individual, and is instead a corporation, limited liability company, limited partnership or other entity, evidence that the individual signing on behalf of the entity has the authority to do so should be attached hereto. (e.g. bylaws, corporate resolution, etc.)

husband and wife are together entitled to only one vote per their residence if it is located on one acre or less

of real property.

#### **BALLOT**

DALLOT#	
BALLOT #	

# FELLSMERE WATER CONTROL DISTRICT LANDOWNERS' MEETING

### **ELECTION OF BOARD SUPERVISORS**

MAY 11, 2023

representative of lawful proxy of a Water Control District, constituting	e is the owner () or duly authorized an owner () of land in the Fellsmere acre(s) and hereby casts up to the (s) for the following candidate/candidates to
Name of Candidate	Number of Votes
Signature:	
Printed Name:	
Street Address or Tax Parcel Id Number	er for your Real Property:

May 11, 2023

#### Fellsmere Water Control District Treasurer's Report For Annual Landowners Meeting

The fund balance for the Fellsmere Water Control District at the close of Fiscal Year 2020/2021 (September 30, 2021) was \$1,234,778.

The fund balance for the Fellsmere Water Control District at the close of Fiscal Year 2021/2022 (September 30, 2022) was \$1,249,671.

The following table illustrates Fiscal Year 2021/2022 revenues and expenditures budgeted versus actuals:

	Budgeted	Actual	Percentage
Revenue	\$631,556	\$699,850	111%
Expenditures	\$631,556	\$684,957	109%
Excess/(Shortfall)	\$0	\$14,893	

Special District Services, Inc.

## **RECEIVE ENGINEER'S REPORT**

# TO BE DISTRIBUTED UNDER SEPARATE COVER

#### AGENDA FELLSMERE WATER CONTROL DISTRICT

#### 109 North Willow Street Fellsmere, Florida 32948

#### REGUALR BOARD MEETING

May 11, 2023 10:00 A.M.

A.	Ca	ll to Order
В.	Pro	oof of PublicationPage 18
C.	Sea	at New Board Members
D.	Ad	Iminister Oath of Office & Review Board Member Responsibilities and Duties
E.	Est	tablish Quorum
F.	Ele	ection of Officers
	•	President Vice President Secretary/Treasurer Assistant Secretaries
G.	Ad	lditions or Deletions to Agenda
H.	Co	omments from the Public
I.	Ap	proval of Minutes
	1.	March 9, 2023 Regular Board Meeting Minutes
J.	Ole	d Business
	1.	Discussion Regarding the Status of the FWCD Culvert Inventory and Needed Update
K.	Ne	ew Business
	1.	Discussion Regarding FDEP Buffer Preserve Permit 274-23
	2.	Discussion of Corrective Quit Claim Deed
	3.	Discussion Regarding Health Insurance Options
	4.	Discussion Regarding Business Account Closure
	5.	Discussion Regarding District Consultants for Fiscal Year 2023/2024
	6.	Consider Approval of Proposal for Aquatic Maintenance – Future Horizons
	7.	Consider Resolution No. 2023-01 – Re-Designating Registered Agent & OfficePage 67
	8.	Consider Resolution No. 2023-02 – Adopting a Fiscal Year 2023/2024 Proposed BudgetPage 68
	9.	Consider Resolution No. 2023-03 – Levying Non-Ad Valorem Assessments
L.	Ad	Iministrative Matters
	1.	FinancialsPage 79
	2.	Water Quality ReportsPage 89
	3.	Attorney
	4.	Manager

N. Adjourn Page 17

M. Board Members Comments

#### **Public Notice**

04/20/2023

**Share** 

**Print** 

FELLSMERE WATER CONTROL DISTRICT NOTICE OF ANNUAL LANDOWNERS' MEETING & REGULAR BOARD MEETING NOTICE IS HEREBY GIVEN that the Board of Supervisors (Board) of the Fellsmere Water Control District (District) will hold an Annual Landowners' Meeting on May 11, 2023, at 10:00 a.m. in the District Offices located at 109 North Willow Street, Fellsmere, Florida 32948. The primary purpose of the Landowners' Meeting is to elect one (1) Supervisor to the District Board of Supervisors. Each Landowner may vote in person or by written proxy and is entitled to cast one vote per acre of land owned within the respective District. Copies of proxy forms and the Agendas for this meeting may be obtained from the District's website or by contacting the District Manager at (772) 345-5119 and/or toll free at 1-877-737-4922 at least five (5) days prior to the date of this meeting. Immediately following the Annual Landowners' Meeting, a Regular Board Meeting will be held. The purpose of the Regular Board Meeting is for the Board to address any business which may lawfully & properly come before the Board. The meetings are open to the public and will be conducted in accordance with the provisions of Florida law. There may be occasions when Board Members or District Staff may participate by speaker telephone. A copy of the Agendas for the meetings may be obtained from the District's website (www.fellsmerewatercontroldistrict.org) or by contacting the District Manager at (772) 345-5119. Any person requiring special accommodations at these meetings because of a disability or physical impairment should contact the District Manager's Office at least forty-eight (48) hours prior to the meetings. If you are hearing or speech impaired, please contact the Florida Relay Service by dialing 7-1-1, or 1-800-955-8771 (TTY) / 1-800-955-8770 (Voice), for aid in contacting the District Manager's Office. Each person who decides to appeal any decision made by the Board with respect to any matter considered at the meetings is advised that person will need a record of proceedings and that accordingly, the person may need to ensure that a verbatim record of the proceedings is made, including the testimony and evidence upon which such appeal is to be based. FELLSMERE WATER CONTROL DISTRICT www.fellsmerewatercontroldistrict.org PUBLISH: ST. LUCIE NEWS TRIBUNE 04/20/23 & 04/27/23 TCN5671975

#### FELLSMERE WATER CONTROL DISTRICT REGULAR BOARD MEETING MARCH 9, 2023

#### A. CALL TO ORDER

The Regular Board Meeting of the Fellsmere Water Control District ("District") of March 9, 2023, was called to order at 10:00 a.m. in the District office located at 109 North Willow Street, Fellsmere, Florida 32948.

#### B. PROOF OF PUBLICATION

Proof of publication was presented that showed notice of the Regular Board Meeting had been published in the *St. Lucie News Tribune* on February 27, 2023, as legally required.

#### C. ESTABLISH A QUORUM

Mr. Sakuma stated that the attendance of Supervisors Greg Nelson, Richard Carnell and Rodney Tillman constituted a quorum and it was in order for the meeting to proceed.

Also in attendance were: District Manager Frank Sakuma of Special District Services, Inc.; District Engineer George Simons, P.E. of Carter Associates; and District Attorney Jonathan Johnson of Kutak Rock LLP (by phone).

#### D. ADDITIONS OR DELETIONS TO AGENDA

There were no additions or deletions to the agenda.

#### E. COMMENTS FROM THE PUBLIC

There were no comments from the public.

#### F. APPROVAL OF MINUTES

#### 1. September 8, 2022, Annual Meeting

The September 8, 2022, Annual Meeting minutes were approved on a **motion** made by Mr. Carnell, seconded by Mr. Tillman and the **motion** passed unanimously.

#### G. OLD BUSINESS

There were no Old Business matters to come before the Board.

#### H. NEW BUSINESS

#### 1. Discussion Regarding the Status of the FWCD Culvert Inventory and Needed Update

Both items under New Business were considered at the same time. Action taken by the Board is provided under No. 2 below.

## 2. Consider Approval for the Conversion of the FWCD Stormwater Model from ICPR 3 to ICPR 4

Mr. Simons explained the need for an update to the culvert inventory and answered questions from the Board about historical information and what may be gained by having an updated inventory and converting to ICPR 4. He estimated about 30 days of field time and 20 days of office time to accomplish. After further discussion, a **motion** was made by Mr. Tillman, seconded by Mr. Carnell and passed unanimously directing the District Manager to circulate a proposal from the District Engineer to all Supervisors, and if no objection is made by any Supervisor, to authorize the President to enter into an agreement to update the District Culvert Inventory and convert the stormwater model to ICPR 4.

#### I. ADMINISTRATIVE MATTERS

#### 1. Financials

Mr. Sakuma noted the report for the Board was included in the Board package. He highlighted the insurance increase and noted other districts under management had seen similar increases.

#### 2. Water Quality Report

Mr. Simons presented the water quality report and answered questions from the Board Supervisors.

#### 3. Attorney

Attorney Jonathan Johnson of Kutak Rock LLC introduced himself to the Board and advised of several items related to sovereign immunity and conflict of interest moving through the legislative session.

#### 4. Manager

Mr. Sakuma brought several administrative items forward:

- > Spray Truck: the truck is not being used and is not intended to be used by the District. After discussion the Board recommended the truck be sold as surplus;
- ➤ Culvert Failures: owners of several failed culverts have been notified to either correct the failed culverts or risk their removal or replacement by the District. After discussion, it was determined to come up with a process for replacing those failed culverts by the District;
- ➤ Staff cost of living adjustment: the approved budget included a cost of living adjustment for staff, but was not implemented. After discussion, a **motion** was made by Mr. Carnell, seconded by Mr. Tillman and passed unanimously directing the District Manager to adjust staff pay with a 3% cost of living increase retroactive to October 31, 2022, the beginning of the fiscal year;
- > Surplus Property: the City of Fellsmere is interested in obtaining the vacant lot owned by the District, and the Board asked for staff to move forward with any required action to facilitate offering the parcel to the City;
- > 99<sup>th</sup> Street Canal Maintenance Access: the access along a section of the canal adjacent to 99<sup>th</sup> Street is too tight for the excavator to access. Staff was asked by the Board to research the

District records to determine if a survey exists which could help determine if the maintenance area could be increased in size to allow access.

- > AT&T: after meeting with ATT, a reduced cost of internet and phone service is being implemented.
- ➤ Cellular Phone: Mr. Sakuma recommended the Board authorize a cell phone for staff in the field and advised of a proposal from AT&T for about \$76.00 per month (plus taxes). After discussion, a **motion** was made by Mr. Tillman, seconded by Mr. Carnell and passed unanimously authorizing a cellular phone for District employee Rob Vereen.

#### J. BOARD MEMBER COMMENTS

Mr. Carnell led a brief discussion about how a permit holder would be treated if the holder was in bankruptcy and still allowed to conduct business.

#### K. ADJOURNMENT

There being no further business to coa.m. There were no objections.	ome before the Board, Mr. Nelson adjourned the meeting at 11:39
111010 Word 110 00J001101101	
Secretary/Assistant Secretary	President/Vice-President

#### FELLSMERE WATER CONTROL DISTRICT

c/o Special District Services, Inc., 2501A Burns Rd., Palm Beach Gardens, FL 33410 District Engineer: George Simons, P.E. <a href="mailto:georges@carterassoc.com">georges@carterassoc.com</a> (772) 562-4191 District Manager: B. Frank Sakuma, Jr. CDM <a href="mailto:bsakuma@sdsinc.org">bsakuma@sdsinc.org</a> (772) 571-0640 772-571-0203 fax

#### Application for Utilities and Connection to District or Use of Facilities

DATE: 5-1-2023	Permit #	274-23	(leave blank if	unknown)
APPLICANT INFORMATION:	Name: Robert Ye	ero		
	Bureau Chief			
	FL Departmen	t of Environme	ental Protection	
	District 3 Adn	ninistration		
	1800 Wekiwa	Cir		
	Apopka, FL 3			
		FloridaDEP.gov		
	Office: 407-55			
Authorized Agent and Title:	See	contact info ab	ove	
Telephone Number:	See	contact info ab	ove	
PROPOSED CONNECTION USE	al for irrigation or d	rainage.	oxes) NON-	Refundable \$250.00
Pump connection to District canal				\$400.00
Culvert and /or control structure i	n District canal for	crossing and/		\$250.00
UTILITIES:			\$250.00 to	\$1,000.00
Plus additional Engineering or L		22.50 ( 25	2.2	
Circle one or more: Electric, Telep	ohone, Gas, Cable,	Water, Sewer,	Other (specify)	
C. LOCATION: TRACT #				
	description: See Lo	ongitude and La	atitude on Attachme	ent
Property I.D. Parc				
Attach drawing to	show details (inclu	de acreage to b	e served) See Attac	ched
		Lance West Control		13.00
D. DETAILS OF PROPOSED C				
rated capacity of pump; height and sections.) See Attachment	width of riser or oth	ier details on w	ater control structu	re including cro
E. Special Conditions: (for Distric	ct use only)			
F. Estimated date of Construction				
Estimated date of Completion:	July 31, 2023			
				A
G. As the Applicant for permit, I				
construction within, the right-of-w				
with the details of the approved ske				M. T
Application; and if any changes are	The state of the s	Contract to the Contract of th		
and additional hourly rate charges	will apply to chang	es as well as vi	olations. (Condition	ns on back)
Signed: Thum Jumo		Date: 5/1,	123	
Signed: Applicant				
	(For District's	Use Only)		
Application approved by:		District M	anager FWCD	
Application Approved By:			ociates District End	ineer Dogo

#### **Scope of Work**

# Culvert and Low Water Crossing (LWC) Installations St Sebastian River Preserve State Park Florida Department of Environmental Protection Division of Recreation and Parks (DRP) 2023/24 Budget Year

#### CONTACT:

Florida Park Service St Sebastian River State Park 1000 Buffer Preserve Dr Fellsmere, FL 32948

#### **DEP Project Manager:**

Justin Teall

Office: 321-953-5005 Cell: 552-327-1128

Email: justin.teall@floridadep.gov

#### **Alternate Contact:**

Jason DePue, District 3 Biologist

Cell: (321) 299-4038

Email: <u>Jason.Depue@floridadep.gov</u>

#### F4 Tech Contact:

Jeff Vowell

Cell: (850) 933-6558

Email: <a href="mailto:jvowell@thinkf4.com">jvowell@thinkf4.com</a>

#### I. PROJECT LOCATION:

This project is located within the Park (See Figure 1), which is just north of Fellsmere, FL 32948.

#### **II. GENERAL PROJECT DESCRIPTION AND GOALS:**

The goal of this project is to install culverts and LWC's at various locations within the Park, to improve access for management and fire control, and to provide a more natural hydrologic regime within the Park.

#### **III. EQUIPMENT SPECIFICATIONS:**

a. Any mobilization/transportation fees or other costs must be included in this amount. Bidder should list the primary type of equipment to be used. A Bidder may be removed from consideration if, in the judgment of the Project Manager or designee, the listed equipment does not meet the needs of the project. b. Once equipment is agreed upon, no substitutions will be made unless approved by the Project Manager.

#### Please provide pictures of equipment you intend to use.

#### **IV. PROJECT TIMELINE:**

- 1) **Targeted Start Date**: The Contractor will begin work within 14 days of contract execution.
- 2) Targeted End Date: The project will be completed by June 30, 2023.
- 3) Blackout Days/Dates/Hours: None

#### V. GENERAL INFORMATION AND REQUIREMENTS

- 1) The Subcontractor shall furnish all labor, equipment, and materials needed for the project within its bids.
- 2) The Subcontractor shall follow all applicable safety procedures and guidelines outlined by OSHA.
- 3) The Subcontractor is responsible for complying with all federal, state, and local laws, statues, rules, etc.
- 4) The Subcontractor shall be responsible for all tasks according to the scope of work.
- 5) All equipment used by the selected Subcontractor will be clean (free of soil and plant debris) upon arrival at the project site and free of exotic plant seeds/stems. Equipment will be inspected by the Project Manager or designee and entry denied if equipment cleanliness is deemed unsatisfactory.
- 6) The Subcontractor shall use appropriate methods to minimize damage to desirable groundcover and vegetation in and around the project area.
- 7) The Subcontractor shall be on the lookout for cultural and historical resources such as shell material or battle artifacts in the soil. Stop work and notify the Project Manager immediately if any such material is found.
- 8) The Subcontractor shall leave existing roads open and clear of fallen debris, equipment, or other obstructions.
- 9) The Subcontractor shall leave all park roads and any other landowner roads and all other structures that are used on the project in equal or better condition than when they move onto the property. Final payment will not be released until all damages are corrected to FDEP's satisfaction.
- 10) Maps of all project areas will be provided by the Project Manager to the Subcontractor. These maps will include boundaries, roads, trails, and other related information.
- 11) The Subcontractor shall coordinate with the Project Manager or his designee to finalize project logistics and establish a mutually agreeable work schedule.

- 12) The Subcontractor shall notify the Project Manager or his designee before entering the site to begin work.
- 13) The Subcontractor must always have a designated Crew Supervisor onsite.
- 14) The Subcontractor shall notify the F4 Tech Project Manager if on-site conditions change such that resource damage or safety concerns exist.
- 15) The Subcontractor shall notify the F4 Tech Project Manager if key personnel changes are pending or have occurred.
- 16) Interactions with the public shall be directed to the F4 Tech Project Manager.
- 17) All wildlife (<u>including venomous snakes</u>), plants, and cultural resources are protected in state parks and should not be collected or intentionally harmed. Areas known to have listed species will be flagged and must be avoided. The Subcontractor will avoid direct impact to any threatened or endangered species.
- 18) The Subcontractor shall work cooperatively with Park Staff to resolve issues regarding safety or environmental concerns.
- 19) No garbage shall be left on site by the Subcontractor.
- 20) All work must be completed, reviewed, and accepted by the Project Manager or designee, and the final invoice received, no later than two weeks after completion of this project. The Subcontractor will be paid upon acceptance and completion of work described herein.
- 21) Insurance requirements are found in Exhibit B.
- 22) The Subcontractor shall comply with all written park rules unless expressly exempted from them in writing.
- 23) The Subcontractor is responsible for ensuring that all employees maintain professional behavior and appearance while working on FDEP managed lands.
- 24) A kickoff meeting involving the Contractor, Subcontractor(s), and FDEP staff will be held on site.
- 25) The Subcontractor shall not be compensated by the FDEP for anything not outlined in this scope of work.
- 26) The Subcontractor will use Best Management Practices (BMPs) for all silviculture related work. The BMP Manual can be found at <a href="https://www.fdacs.gov/Forest-Wildfire/Silviculture-Best-Management-Practices">https://www.fdacs.gov/Forest-Wildfire/Silviculture-Best-Management-Practices</a>

#### V. GENERAL PROJECT SPECIFICATIONS:

• The SUBCONTRACTOR shall provide and maintain adequate erosion and turbidity control during all construction activities – this will avoid adverse environmental impacts to on-site and off-site wetlands and drainage systems. The SUBCONTRACTOR shall

implement BMPs at all times during construction of this project. Prior to construction in ditches, streams, and wet areas, the Contractor shall install staked hay bales, filter cloth, or other turbidity reduction measures immediately down stream of disturbed areas as necessary to minimize impacts to water quality.

- The SUBCONTRACTOR will ensure that upland buffers adjacent to wetlands remain natural, vegetated, and undisturbed, unless otherwise associated with a Park authorized silviculture operation.
- Required clearing and grubbing for LWC construction should be limited to within the
  final 10 ft width of the project site whenever possible. Stumps and other vegetation can
  be cut flush with ground wherever the remaining below-ground material will not preclude
  the installation of fabric and rock to the proper depth. All vegetative material such as
  tree stems, branches and stumps shall be mulched onsite or removed from the
  construction corridor as per specifications herein.
- The SUBCONTRACTOR shall coordinate the temporary storage of aggregate materials with the DRP Project Manager at the beginning of the project. Following construction, all project materials temporarily stored on site must be removed.
- The SUBCONTRACTOR shall notify all parties at least four (4) days in advance of scheduling the final inspection.

#### VII. INSTALLATION OF LWCs and Culverts (Figure 2)

- a. General Crossing Specifications:
  - i. All LWC's will be graded and smoothed where necessary to remove existing ruts and washouts, and bring the road up to grade with the adjacent landscape
  - ii. All LWC's will use HP-370 Geotextile or equivalent as an underlayment prior to adding the aggregate(s)
    - All LWC installations will include "staples" for the Geotextile fabric where the LWC is underwater during construction. These staples can be purchased at the time/place of purchasing the Geotextile fabric
  - iii. The overall height of LWC's will not exceed 12" above the graded base/fill
  - iv. All LWC's are marked with blue flagging at both the beginning and the end
  - v. **All Culverts** will be corrugated Galvalume. Culvert ends will be overlain with HP-370 Geotextile fabric (or equivalent) and 8-12" diameter rip rap. Multiple culverts at a single crossing will be spaced at a distance of ½ the diameter of the culverts
    - All culvert installations will be covered with a minimum 6" of compacted fill, overlain with 6" of 2-3" aggregate, then in-filled with ½ - 1" aggregate for trafficability
    - Multiple culverts will be spaced apart at ½ the culvert diameter and the fill between the culverts must be compacted
  - vi. All culvert installation sites should result in a minimum 15' wide drivable surface
  - vii. Where necessary, trees will need to be cleared for installation

#### b. Detailed Crossing Specifications:

#### Site 1:

- Install one (1) 150' long LWC
  - o This installation will include:
    - Smoothing and grading the substrate as much as possible, then install HP-370 Geotextile fabric (or equivalent)
  - The Geotextile fabric will be overlain with 4-6" aggregate to a depth of approximately 10", then in-filled with ½-1" aggregate for trafficability. The total height of the LWC must not exceed 12"

#### Site 2:

- Install one (1) 36" diameter galvalume culvert 30' long
  - The culvert will be installed at the elevation of the channel as much as possible.
     This channels will need to cleared in both directions (for a total of 50') to improve culvert performance
  - This culvert will be placed at an angle (approximately 30°), with a total causeway of 60'
  - Culvert ends will be overlain with HP-370 Geotextile fabric (or equivalent), then
    the entire culvert installation will be covered with 6" of compacted soil, then
    capped with a minimum 6" of 2-3" aggregate and in-filled with ½ 1" aggregate
    for trafficability

**DITCH CROSSINGS:** Ditch crossings will be installed according to **VII.a.v.**, above.

#### Site 3 – Ditch #2

• Install one (1) 36" diameter galvalume culvert – 20' long

#### Site 4 – Ditch #3

• Install one (1) 36" diameter galvalume culvert – 20' long

#### Site 5 - Ditch #4

• Install one (1) 36" diameter galvalume culvert – 20' long

#### Site 6 – Ditch #5

Install one (1) 36" diameter galvalume culvert – 20' long

#### Site 7 – Ditch #6

Install two (2) 36" diameter galvalume culvert – 20' long

#### Site 8 – Ditch #7

• Install one (1) 36" diameter galvalume culvert – 20' long

#### Site 9 – Ditch #8

Install two (2) 36" diameter galvalume culvert – 20' long

#### Site 10 – Ditch #9

- Install one (1) 60' long LWC (Ditch #9)
  - o This installation will include:
    - Smoothing and grading ditch substrate as much as possible then install HP - 370 Geotextile fabric (or equivalent)
    - The Geotextile fabric will be overlain with 4-6" aggregate to a depth of approximately 10", then in-filled with ½-1" aggregate for trafficability. The total height of the LWC must not exceed 12".

\*The Park requests a stockpile of aggregates to be located at an area specified by the Park

Figure 1 - Location Map

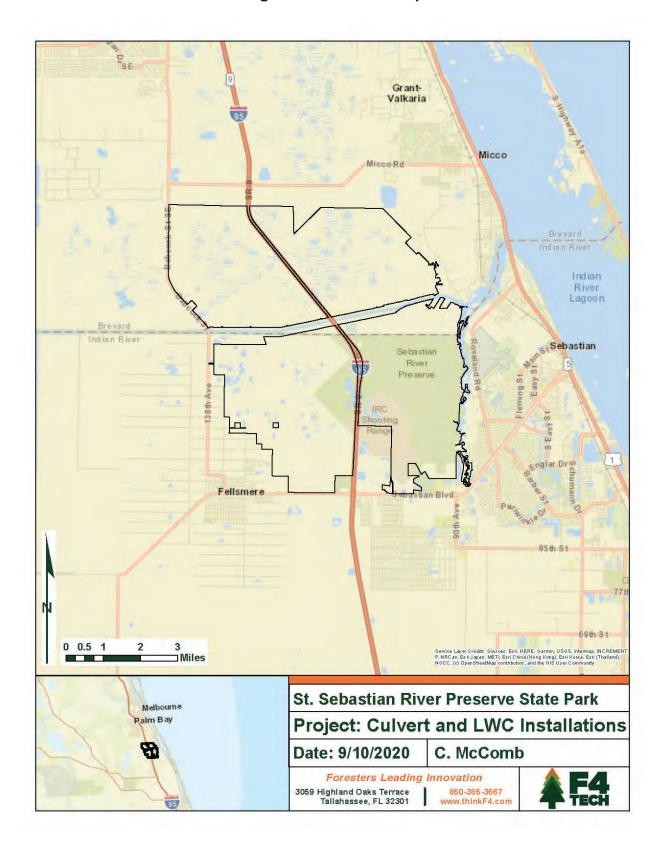


Figure 2 - Project Area Maps Latitude Site Longitude 27.863601 -80.539872 27.860151 -80.536329 -80.604983 27.815892 27.811610 -80.604513 5 27.808810 -80.605093 -80.601283 6 27.804448 -80.601442 27.801104 -80.600927 27.797484 27.793818 -80.598761 -80.592554 27.790137 St. Sebastian River Preserve State Park AIA **Project: Culverts and Low Water Crossings** Roseland astian Date: 2 / 14 / 22 C. McComb

3059 Highland Oaks Terrace Tallahassee, FL 32301

Foresters Leading Innovation

850-385-3667 www.thinkF4.com

Figure 2 - Continued

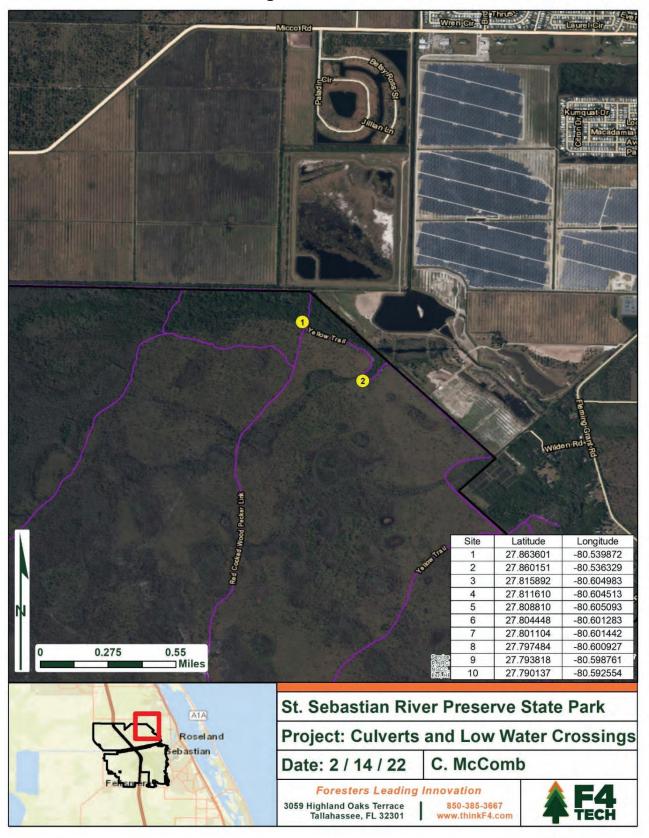
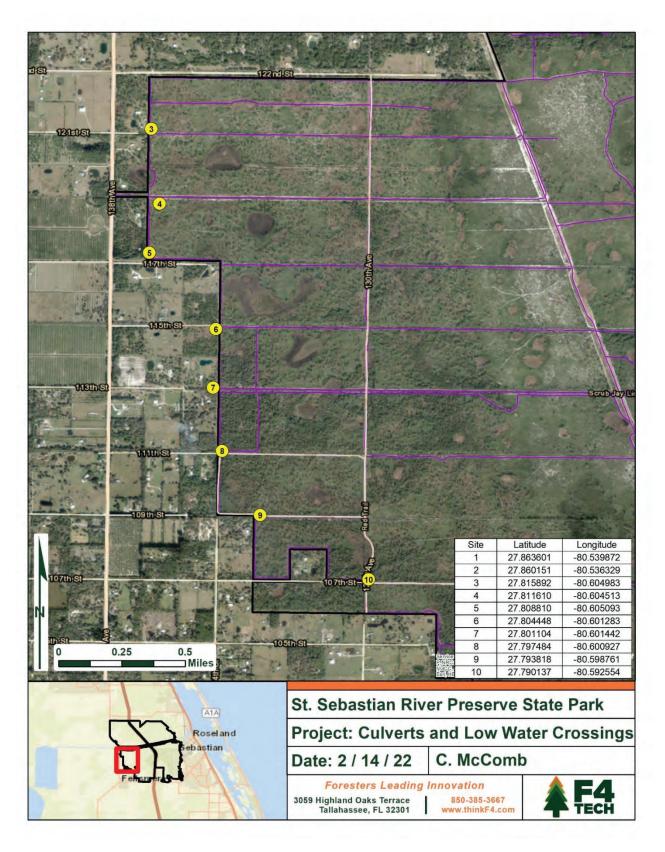


Figure 2 - Continued



#### **ATTACHMENT A**

# PRICE SHEET CULVERT AND LOW WATER CROSSING INSTALLATIONS ST SEBASTIAN RIVER STATE PARK

#### CONTRACTOR SHALL NOT ALTER THE PRICE SHEET IN ANY WAY

Price quoted shall not contain any Federal or State sales or use taxes. The Contractor recognizes that the State of Florida, by virtue of its sovereignty, is not required to pay taxes on services, goods and/or equipment purchased incident to such service. Quoted price shall include all necessary items to complete the project.

Site	Deliverables	Price per Site
1	Install one (1) 150' LWC As Per Specifications	\$
2	Install one (1) 36"X30' Diameter Galvalume Culvert As Per Specifications	\$
	Sub-Total Price	\$
	Ditch Site Deliverables	Price per Site
3	Install one (1) 36"X20' Galvalume Culvert As Per Specifications	\$
4	Install one (1) 36"X20' Galvalume Culvert As Per Specifications	\$
5	Install one (1) 36"X20' Galvalume Culvert As Per Specifications	\$
6	Install one (1) 36"X20' Galvalume Culvert As Per Specifications	\$
7	Install two (2) 36"X20' Galvalume Culvert As Per Specifications	\$
8	Install one (1) 36"X20' Galvalume Culvert As Per Specifications	\$
9	Install two (2) 36"X20' Galvalume Culvert As Per Specifications	\$
10	Install one (1) 60' LWC As Per Specifications	\$
	Sub-Total Price	\$
	Price/Ton of 2-3" Aggregates	\$
	Price/Ton of ½ -1" Aggregates	\$
	Total Project Price:	\$

# ALL JOBS SHALL BE QUOTED, OR THE QUOTE WILL BE REJECTED. THE QUOTE WILL BE AWARDED TO THE RESPONSIVE, RESPONSIBLE CONTRACTOR THAT SUBMITS THE LOWEST TOTAL QUOTED PRICE.

BY SIGNING BELOW, I ATTEST THAT I HAVE READ THE ENTIRE REQUEST FOR QUOTE AND AGREE TO FURNISH THE SERVICES AT THE PRICE QUOTED ABOVE.

Name of Respondent/Company	_
Title	
Address	
City/State/Zip	
Telephone	
Fax/Email	
Signature of Company Owner or Officer	
Date	
Describe Equipment to Be Used Below:	

Prepared By and Return To: Richard M. Carnell, Jr., Esq. Fellsmere Joint Venture LLC 1900 Old Dixie Hwy. Fort Pierce, FL 34946

SPACE ABOVE THIS LINE FOR RECORDING DATA

#### **CORRECTIVE QUIT CLAIM DEED**

THIS CORRECTIVE QUIT CLAIM DEED IS BEING RECORDED TO CORRECT THAT CERTAIN SPECIAL WARRANTY DEED DATED MARCH 9, 2018, AND RECORDED MARCH 16, 2018 IN OR BOOK 3100, PAGE 1055 OF THE PUBLIC RECORDS OF INDIAN RIVER COUNTY, FLORIDA. THE LEGAL DESCRIPTION IS CORRECTED TO CLARIFY AND PROVIDE A FULL METES AND BOUNDS DESCRIPTION OF THE STRIP OF LAND CONVEYED.

THIS CORRECTIVE QUIT CLAIM DEED, executed this \_\_\_\_\_ day of May, 2023, by FELLSMERE WATER CONTROL DISTRICT, a quasi-public body existing under Chapter 298 of the Florida Statutes, whose mailing address is Post Office 438, Fellsmere, Florida 32948, ("Grantor") to FELLSMERE JOINT VENTURE LLC, a Florida limited liability company, whose mailing address is 7735 County Road 512, Fellsmere, Florida 32948, ("Grantee"):

(Wherever used herein the terms "Grantor" and "Grantee" include all the parties to this instrument and their heirs, legal representatives and assigns of individuals, and the successors and assigns of corporations and public bodies. The use of the singular number shall include the plural, and the plural the singular, the use of any gender shall include all genders.)

#### WITNESSETH

That the said Grantor, for and in consideration of the sum of \$10.00 in hand paid by the said Grantee, the receipt whereof is hereby acknowledged, does hereby remise, release and quitclaim unto the said Grantee forever, all the right, title, interest, claim and demand which the Grantor has in and to the following described lot, piece or parcel of land, situate, lying and being in Indian River County, State of Florida, more particularly described as follows:

#### See Exhibit "A" attached hereto

**TO HAVE AND TO HOLD** the same, together with all of the tenements, and appurtenances thereto belonging or in anywise appertaining, and all the estate, right, title, interest, lien, equity and claim whatsoever of the Grantee, either in law or in equity, to the only proper use, benefit and behoof of the said Grantee.

[Signatures appear on next page]

**IN WITNESS WHEREOF** the said Grantor has caused these presents to be executed in its name, the day and year first above written.

Signed, sealed and delivered in the presence of:	FELLSMERE WATER CONTROL DISTRICT a quasi-public body existing under Chapter 298 of the Florida Statutes
Printed Name	By: Gregory P. Nelson, President
Printed Name	- Attest:
	Rodney Tillman, Supervisor
	cknowledged before me this day of May, 2023, by LSMERE WATER CONTROL DISTRICT, who is
	Notary Public, State of Florida My Commission Expires
STATE OF FLORIDA COUNTY OF INDIAN RIVER	
	cknowledged before me this day of May, 2023, by LSMERE WATER CONTROL DISTRICT, who is

#### **EXHIBIT "A"**

A PARCEL OF LAND LYING IN FELLSMERE FARMS COMPANY'S SUBDIVISION OF UNSURVEYED LANDS IN TOWNSHIP 31 SOUTH, RANGE 37 EAST, ACCORDING TO THE PLAT THEREOF, RECORDED IN PLAT BOOK 2, PAGES 1 AND 2, OF THE PUBLIC RECORDS, OF ST. LUCIE COUNTY, FLORIDA, SAID PROPERTY NOW LYING AND BEING IN INDIAN RIVER COUNTY, FLORIDA, AND BEING MORE PARTICULARLY DESCRIBED AS FOLLOWS:

A STRIP OF LAND 107 FEET WIDE OFF THE NORTH SIDE OF TRACTS 100 THROUGH 113, INCLUSIVE, AND A STRIP OF LAND OFF THE NORTH SIDE OF TRACT 114 THAT IS 107 FEET WIDE ON THE WEST AND 76.5 FEET WIDE ON THE EAST, AND A STRIP LAND OFF THE NORTH SIDE OF TRACT 115 THAT IS 76.5 FEET WIDE ON WEST AND 50 FEET WIDE ON THE EAST, AND A STRIP OF LAND BEING THE NORTH 270 FEET OF THE WEST 36.5 FEET OF TRACT 100, THE SOUTHERLY LINE OF SAID STRIP BOUNDED BY THAT SPECIAL WARRANTY DEED RECORDED IN OFFICIAL RECORDS BOOK 3100, PAGE 1055, OF THE PUBLIC RECORDS, OF INDIAN RIVER COUNTY, FLORIDA.

#### **TOGETHER WITH:**

A STRIP OF LAND LYING NORTH OF TRACTS 100 THROUGH 107, AND A PORTION OF TRACT 108, AND SOUTHERLY OF THE FOLLOWING DESCRIBED LINE AS IT APPEARS IN THAT SPECIAL WARRANTY DEED RECORDED IN OFFICIAL RECORDS BOOK 1649, PAGE 2289 AND IN THAT QUIT CLAIM DEED RECORDED IN OFFICIAL RECORDS BOOK 3100, PAGE 1098; COMMENCING AT THE NORTHEAST CORNER OF TRACT 122, AS SHOWN IN THE PLAT OF FELLSMERE FARMS COMPANY'S SUBDIVISION OF UNSURVEYED TOWNSHIP 31 SOUTH, RANGE 36 EAST. ACCORDING TO THE PLAT THEREOF, RECORDED IN PLAT BOOK 2, PAGE 9, OF THE PUBLIC RECORDS OF ST. LUCIE COUNTY, FLORIDA, SAID PROPERTY NOW LYING AND BEING IN INDIAN RIVER COUNTY, FLORIDA, ALSO BEING THE INTERSECTION OF THE WEST RIGHT OF WAY LINE OF THE LATERAL "S" CANAL WITH THE SOUTH RIGHT OF WAY LINE OF THE MAIN CANAL, AS SHOWN ON SAID PLAT: THENCE NORTH 89°49'41" WEST, ALONG THE NORTH LINE OF SAID TRACT 122, A DISTANCE OF 120.00 FEET; THENCE NORTH 00°30'41" EAST, ON THE NORTHERLY PROJECTION OF THE WEST LINE OF THE EAST 120 FEET, OF SAID TRACT 122, A DISTANCE OF 20.01 FEET; THENCE SOUTH 89°50'37" EAST, A DISTANCE OF 251.64 FEET TO A POINT ON THE COMMON RANGE LINE BETWEEN RANGE 36 EAST AND RANGE 37 EAST; THENCE SOUTH 89°49'35" EAST AND INTO PROPERTY AS CONTAINED AND SHOWN ON SAID PLAT BOOK 2, PAGES 1 AND 2, A DISTANCE OF 93.33 FEET, TO THE WEST LINE OF TRACT 100, ALSO BEING THE EAST RIGHT OF WAY LINE OF THE LATERAL "S" CANAL; THENCE NORTH 00°30'11" EAST, ALONG THE WEST LINE OF SAID TRACT 100, AND THE EXTENSION THEREOF, A DISTANCE OF 96.87 FEET TO THE POINT OF BEGINNING OF THE FOLLOWING DESCRIBED LINE; THENCE SOUTH 89°28'21" EAST ALONG THE WESTERLY EXTENSION OF AND SOUTHERLY TOE OF EXISTING LEVEE AND NORTHERLY EDGE OF EXISTING GRADED ROADWAY; A DISTANCE OF 4877.36 FEET, TO A POINT OF CURVATURE: THENCE SOUTHEASTERLY ON A CURVE BEING CONCAVE TO THE SOUTHWEST, HAVING A DELTA ANGLE OF 89º13'19", A RADIUS OF 75.00 FEET, AND AN ARC DISTANCE OF 116.79 FEET, TO POINT OF TANGENCY; THENCE SOUTH 00°15'02" EAST, A DISTANCE OF 11.80 FEET, TO A POINT ON THE CURRENT SOUTH RIGHT OF WAY LINE OF THE MAIN CANAL: THENCE SOUTH 89°50'56" EAST, ALONG SAID SOUTH RIGHT OF WAY LINE, A DISTANCE OF 231.14 FEET; THENCE NORTH 03°54'17" EAST, ALONG A LINE NEAR THE WEST TOP OF SLOPE OF AN EXISTING IRRIGATION DITCH. A DISTANCE OF 149.06 FEET: THENCE SOUTH 89°04'41" EAST, ALONG A LINE NEAR THE NORTH TOP OF SLOPE OF AN EXISTING DRAINAGE DITCH, A DISTANCE OF 229.34 FEET, TO THE POINT OF TERMINUS OF SAID STRIP OF LAND.

THE ABOVE DESCRIBED PROPERTY CONTAINS 27.47 ACRES MORE OR LESS.



## BlueOptions 5461 with Rx \$10/\$30/\$50

Summary of Benefits and Coverage: What this Plan Covers & What You Pay For Covered Services

Coverage for: Individual and/or Family | Plan Type: PPO

The Summary of Benefits and Coverage (SBC) document will help you choose a health plan. The SBC shows you how you and the plan would share the cost for covered health care services. NOTE: Information about the cost of this plan (called the premium) will be provided separately. This is only a summary. For more information about your coverage, or to get a copy of the complete terms of coverage, www.floridablue.com/plancontracts/group For general definitions of common terms, such as allowed amount, balance billing, coinsurance, copayment, deductible, provider, or other underlined terms see the Glossary. You can view the Glossary at www.floridablue.com/plancontracts/groupor call 1-800-352-2583 to request a copy.

Important Questions	Answers	Why This Matters:
What is the overall deductible?	In-Network: \$250 Per Person/\$750 Family. Out-of-Network: \$1,000 Per Person/\$3,000 Family.	Generally, you must pay all of the costs from <u>providers</u> up to the <u>deductible</u> amount before this <u>plan</u> begins to pay. If you have other family members on the <u>plan</u> , each family member must meet their own individual <u>deductible</u> until the total amount of <u>deductible</u> expenses paid by all family members meets the overall family <u>deductible</u> .
Are there services covered before you meet your <u>deductible?</u>	Yes. Preventive care.	This <u>plan</u> covers some items and services even if you haven't yet met the <u>deductible</u> amount. But a <u>copayment</u> or <u>coinsurance</u> may apply. For example, this <u>plan</u> covers certain <u>preventive services</u> without <u>cost sharing</u> and before you meet your <u>deductible</u> . See a list of covered <u>preventive services</u> at <u>www.healthcare.gov/coverage/preventive-care-benefits/</u> .
Are there other deductibles for specific services?	No.	You don't have to meet deductibles for specific services.
What is the <u>out-of-</u> <u>pocket limit</u> for this <u>plan?</u>	In-Network: \$2,000 Per Person/\$4,000 Family. Out-Of-Network: \$5,000 Per Person/\$10,000 Family.	The <u>out-of-pocket limit</u> is the most you could pay in a year for covered services. If you have other family members in this <u>plan</u> , they have to meet their own <u>out-of-pocket limits</u> until the overall family <u>out-of-pocket limit</u> has been met.
What is not included in the out-of-pocket limit?	Premium, balance-billed charges, and health care this plan doesn't cover.	Even though you pay these expenses, they don't count toward the out-of-pocket limit.
Will you pay less if you use a <u>network provider</u> ?	Yes. See <a href="https://providersearch.floridablue.com/providersearch/pub/index.htm">https://providersearch.floridablue.com/providersearch/pub/index.htm</a> or call 1-800-352-2583 for a list of <a href="mailto:network">network</a> <a href="providers">providers</a> .	This <u>plan</u> uses a <u>provider network</u> . You will pay less if you use a <u>provider</u> in the <u>plan's network</u> . You will pay the most if you use an <u>out-of-network provider</u> , and you might receive a bill from a <u>provider</u> for the difference between the <u>provider's charge</u> and what your <u>plan</u> pays ( <u>balance billing</u> ). Be aware your <u>network provider might use an <u>out-of-network provider</u> for some services (such as lab work). Check with your <u>provider before you get services</u>.</u>
Do you need a <u>referral</u> to see a <u>specialist</u> ?	No.	You can see the specialist you choose without a referral.





All copayment and coinsurance costs shown in this chart are after your deductible has been met, if a deductible applies.

Common	Services You May Need	What You Will Pay		Limitations, Exceptions, & Other Important
Medical Event		Network Provider	Out-of-Network Provider	Information
	Primary care visit to treat an injury or illness	(You will pay the least)  Value Choice Provider: No Charge, <u>Deductible</u> does not apply/ Primary Care Visits: \$10 <u>Copay</u> per Visit/ Virtual Visits: No Charge, <u>Deductible</u> does not apply	(You will pay the most)  Deductible + 50% Coinsurance/ Virtual Visits: Not Covered	Physician administered drugs may have higher cost share. Virtual Visit services are only covered for In-Network providers.
If you visit a health care provider's office or clinic	Specialist visit	Value Choice Specialist: \$20 Copay per Visit/ Specialist: \$25 Copay per Visit/ Virtual Visits: \$25 Copay per Visit	Deductible + 50% Coinsurance/ Virtual Visits: Not Covered	Physician administered drugs may have higher cost share. Virtual Visit services are only covered for In-Network providers.
Preventive care immunization	Preventive care/screening/ immunization	No Charge, <u>Deductible</u> does not apply	50% Coinsurance	Physician administered drugs may have higher cost share. You may have to pay for services that aren't <u>preventive</u> . Ask your <u>provider</u> if the services needed are <u>preventive</u> . Then check what your plan will pay for.
If you have a test	<u>Diagnostic test</u> (x-ray, blood work)	Value Choice Specialist: \$20 Copay per Visit/ Independent Clinical Lab: No Charge, Deductible does not apply/ Independent Diagnostic Testing Center: \$50 Copay per Visit	Deductible + 50% Coinsurance	Tests performed in hospitals may have higher cost share.
	Imaging (CT/PET scans, MRIs)	\$75 Copay per Visit	Deductible + 50% Coinsurance	Tests performed in hospitals may have higher cost share. Prior Authorization may be required. Your benefits/services may be denied.

Common		What You Will Pay		Limitations, Exceptions, & Other Important	
Medical Event Services You May Need		Network Provider (You will pay the least)	Out-of-Network Provider (You will pay the most)	Information	
If you need drugs to treat your illness or condition	Generic drugs	\$10 <u>Copay</u> per Prescription at retail, \$25 <u>Copay</u> per Prescription by mail	50% Coinsurance	Up to 30 day supply for retail, 90 day supply for mail order. Responsible Rx programs such as Prior Authorization may apply. See Medication guide for more information.	
More information about prescription drug coverage is	Preferred brand drugs	\$30 <u>Copay</u> per Prescription at retail, \$75 <u>Copay</u> per Prescription by mail	50% Coinsurance	Up to 30 day supply for retail, 90 day supply for mail order.	
available at https://www.floridabl	Non-preferred brand drugs	\$50 Copay per Prescription at retail, \$125 Copay per Prescription by mail	50% Coinsurance	Up to 30 day supply for retail, 90 day supply for mail order.	
ue.com/members/to ols- resources/pharmac y/medication-guide	Specialty drugs	Specialty drugs are subject to the cost share based on applicable drug tier.	Specialty drugs are subject to the cost share based on the applicable drug tier.	Up to 30 day supply for retail. Not covered through Mail Order.	
	Facility fee (e.g., ambulatory surgery center)	Ambulatory Surgical Center: \$75 Copay per Visit/ Hospital Option 1: \$100 Copay per Visit	Deductible + 50% Coinsurance	Option 2 hospitals may have a higher cost share.	
If you have outpatient surgery	Physician/surgeon fees	Ambulatory Surgical Center: \$25 Copay per Visit/ Hospital: \$50 Copay per Visit	Ambulatory Surgical Center: <u>Deductible</u> + 50% <u>Coinsurance</u> / Hospital: \$50 <u>Copay</u> per Visit	none	
	Emergency room care	\$100 Copay per Visit	\$100 Copay per Visit	none	
If you need	Emergency medical transportation	Deductible + 10% Coinsurance	In-Network Deductible + 10% Coinsurance	none	
immediate medical	Urgent care	Value Choice Provider: No Charge, <u>Deductible</u> does not apply - Visits 1-2;\$30 <u>Copay</u> per remaining Visit/ Urgent Care Visits: \$30 <u>Copay</u> per Visit	Deductible + \$30 Copay per Visit	none	
If you have a hospital stay	Facility fee (e.g., hospital room)	Hospital Option 1: \$250 Copay per Admission	Deductible + 50% Coinsurance	Inpatient Rehab Services limited to 21 days. Option 2 hospitals may have a higher cost	

For more information about limitations and exceptions, see the <u>plan</u> or policy document at <u>www.floridablue.com/plancontracts/group</u>



Common		What You V		Limitations, Exceptions, & Other Important	
Medical Event	Services You May Need	Network Provider (You will pay the least)	Out-of-Network Provider (You will pay the most)	Information	
				share.	
	Physician/surgeon fees	\$50 Copay per Visit	\$50 Copay per Visit	none	
If you need mental health, behavioral health, or	Outpatient services	\$25 <u>Copay</u> per Visit/ Specialist Virtual Visits: No Charge, <u>Deductible</u> does not apply/ Hospital Opt 1: \$100 <u>Copay</u> per Visit	Deductible + 50% Coinsurance/ Specialist Virtual Visits: Not Covered	Mental Health Services limited to 20 visits. Option 2 hospitals may have a higher cost share. Virtual Visit services are only covered for In-Network providers.	
substance abuse services  Inpatient services  Physician Services: \$50 Copay per Visit / Hospital Opt 1: \$250  Copay per Admission		Physician Services: \$50 Copay per Visit/ Hospital: Deductible + 50% Coinsurance	Mental Health Services limited to 30 days. Prior Authorization may be required. Your benefits/services may be denied. Option 2 hospitals may have a higher cost share.		
	Office visits	\$25 <u>Copay</u> on initial Visit	Deductible + 50% Coinsurance	Maternity care may include tests and services described elsewhere in the SBC (i.e. ultrasound.)	
If you are pregnant	Childbirth/delivery professional services	\$50 Copay per Visit	\$50 Copay per Visit	none	
	Childbirth/delivery facility services	Hospital Option 1: \$250 Copay per Admission	Deductible + 50% Coinsurance	Option 2 hospitals may have a higher cost share.	
	Home health care	Deductible + 10% Coinsurance	Deductible + 50% Coinsurance	Coverage limited to 20 visits.	
If you need help recovering or have	Rehabilitation services	\$25 <u>Copay</u> per Visit	Deductible + 50% Coinsurance	Coverage limited to 35 visits, including 26 manipulations. Services performed in hospital may have higher cost share. Prior Authorization may be required. Your benefits/services may be denied.	
other special	Habilitation services	Not Covered	Not Covered	Not Covered	
health needs	Skilled nursing care	Deductible + 10% Coinsurance	Deductible + 50% Coinsurance	Coverage limited to 60 days.	
	Durable medical equipment	<u>Deductible</u> + 10% <u>Coinsurance</u>	Deductible + 50% Coinsurance	Excludes vehicle modifications, home modifications, exercise, bathroom equipment and replacement of <u>DME</u> due to use/age.	
	Hospice services	Deductible + 10% Coinsurance	Deductible + 50%	none	

For more information about limitations and exceptions, see the <u>plan</u> or policy document at <u>www.floridablue.com/plancontracts/group</u>

Common		What You	Will Pay	Limitations, Exceptions, & Other Important
Medical Event	Services You May Need	Network Provider (You will pay the least)	Out-of-Network Provider (You will pay the most)	Information
			Coinsurance	
Marian at the same	Children's eye exam	Not Covered	Not Covered	Not Covered
If your child needs	Children's glasses	Not Covered	Not Covered	Not Covered
dental or eye care	Children's dental check-up	Not Covered	Not Covered	Not Covered

#### **Excluded Services & Other Covered Services:**

Services Your Plan Generally Does N	OT Cover (Check your policy or plan document for more	e information and a list of any other excluded services.)
Acupuncture	<ul> <li>Hearing aids</li> </ul>	<ul> <li>Pediatric glasses</li> </ul>
<ul> <li>Bariatric surgery</li> </ul>	<ul> <li>Infertility treatment</li> </ul>	<ul> <li>Private-duty nursing</li> </ul>
<ul> <li>Cosmetic surgery</li> </ul>	<ul> <li>Long-term care</li> </ul>	<ul> <li>Routine eye care (Adult)</li> </ul>
<ul> <li>Dental care (Adult)</li> </ul>	<ul> <li>Pediatric dental check-up</li> </ul>	<ul> <li>Routine foot care unless for treatment of diabetes</li> </ul>
Habilitation services	<ul> <li>Pediatric eye exam</li> </ul>	Weight loss programs

Other Covered Services (Limitations may apply to these services. This isn't a complete list. Please see your plan document.)				
Chiropractic care - Limited to 35 visits	<ul> <li>Most coverage provided outside the United States. See www.floridablue.com.</li> </ul>	<ul> <li>Non-emergency care when traveling outside the U.S.</li> </ul>		

Your Rights to Continue Coverage: There are agencies that can help if you want to continue your coverage after it ends. The contact information for those agencies is: State Department of Insurance at 1-877-693-5236, the Department of Labor's Employee Benefits Security Administration at 1-866-444-EBSA (3272) or <a href="https://www.dol.gov/agencies/ebsa">www.dol.gov/agencies/ebsa</a> or the Department of Health and Human Services, Center for Consumer Information and Insurance Oversight, at 1-877-267-2323 x61565 or <a href="https://www.cciio.cms.gov">www.cciio.cms.gov</a>. Other coverage options may be available to you too, including buying individual insurance coverage through the <a href="https://www.tealthcare.gov">Health Insurance</a> Marketplace. For more information about the Marketplace, visit <a href="https://www.tealthcare.gov">www.tealthcare.gov</a> or call 1-800-318-2596.

Your Grievance and Appeals Rights: There are agencies that can help if you have a complaint against your plan for a denial of a claim. This complaint is called a grievance or appeal. For more information about your rights, look at the explanation of benefits you will receive for that medical claim. Your plan documents also provide complete information to submit a claim, appeal, or a grievance for any reason to your plan. For more information about your rights, this notice, or assistance, contact the insurer at 1-800-352-2583. You may also contact your State Department of Insurance at 1-877-693-5236 or the Department of Labor's Employee Benefits Security Administration at 1-866-444-EBSA (3272) or <a href="https://www.dol.gov/ebsa/healthreform">www.dol.gov/ebsa/healthreform</a>. For group health coverage subject to ERISA contact your employee services department. For non-federal governmental group health plans and church plans that are group health plans contact your employee services department. You may also contact the state insurance department at 1-877-693-5236. Additionally, a consumer assistance program can help you file your <a href="https://www.dol.gov/ebsa/healthreform">appeal</a>. Contact U.S. Department of Labor Employee Benefits Security Administration at 1-866-4-USA-DOL (866-487-2365) or <a href="https://www.dol.gov/ebsa/healthreform">www.dol.gov/ebsa/healthreform</a>.



For more information about limitations and exceptions, see the plan or policy document at www.floridablue.com/plancontracts/group

Does this	plan	provide	Minimum	<b>Essential</b>	Coverage?	Yes
-----------	------	---------	---------	------------------	-----------	-----

Minimum Essential Coverage generally includes plans, health insurance available through the Marketplace or other individual market policies, Medicare, Medicaid, CHIP, TRICARE, and certain other coverage. If you are eligible for certain types of Minimum Essential Coverage, you may not be eligible for the premium tax credit.

#### Does this plan meet the Minimum Value Standards? Yes

If your plan doesn't meet the Minimum Value Standards, you may be eligible for a premium tax credit to help you pay for a plan through the Marketplace.

To see examples of how this plan might cover costs for a sample medical situation, see the next section.

#### **About these Coverage Examples:**



This is not a cost estimator. Treatments shown are just examples of how this <u>plan</u> might cover medical care. Your actual costs will be different depending on the actual care you receive, the prices your <u>providers</u> charge, and many other factors. Focus on the <u>cost sharing</u> amounts (<u>deductibles</u>, <u>copayments</u> and <u>coinsurance</u>) and <u>excluded services</u> under the <u>plan</u>. Use this information to compare the portion of costs you might pay under different health <u>plans</u>. Please note these coverage examples are based on self-only coverage.

#### Peg is Having a Baby

(9 months of <u>in-network</u> pre-natal care and a hospital delivery)

■ The plan's overall deductible	\$250
■ Specialist Copayment	\$25
■ Hospital (facility) Copayment	\$250
Other No Charge	\$0

#### This EXAMPLE event includes services like:

Specialist office visits (prenatal care)
Childbirth/Delivery Professional Services
Childbirth/Delivery Facility Services
Diagnostic tests (ultrasounds and blood work)
Specialist visit (anesthesia)

Total Example Cost	\$12,700
In this example, Peg would pay:	
Cost Sharing	
Deductibles	\$0
Copayments	\$300
Coinsurance	\$0
What isn't covered	
Limits or exclusions	\$60
The total Peg would pay is	\$360

#### Managing Joe's type 2 Diabetes

(a year of routine <u>in-network</u> care of a wellcontrolled condition)

■ The plan's overall deductible	\$250
Specialist Copayment	\$25
■ Hospital (facility) Copayment	\$250
Other Coinsurance	10%

#### This EXAMPLE event includes services like:

Primary care physician office visits (including disease education)

Diagnostic tests (blood work)

Prescription drugs

<u>Durable medical equipment</u> (glucose meter)

Total Example Cost	\$5,600
In this example, Joe would pay:	
Cost Sharing	
Deductibles	\$0
Copayments	\$1,200
Coinsurance	\$0
What isn't covered	
Limits or exclusions	\$20
The total Joe would pay is	\$1,220

#### Mia's Simple Fracture

(<u>in-network</u> emergency room visit and follow up care)

■ The plan's overall deductible	\$250
■ Specialist Copayment	\$25
■ Hospital (facility) Copayment	\$250
Other Copayment	\$100

#### This EXAMPLE event includes services like:

Emergency room care (including medical supplies)

Diagnostic test (x-ray)

Total Francis Con

Durable medical equipment (crutches)

Rehabilitation services (physical therapy)

Total Example Cost \$2,3	
In this example, Mia would pay:	
Cost Sharing	
Deductibles	\$250
Copayments	\$300
Coinsurance	\$70
What isn't covered	
Limits or exclusions	\$0
The total Mia would pay is	\$620

Note: These numbers assume the patient does not participate in the <u>plan's</u> wellness program. If you participate in the <u>plan's</u> wellness program, you may be able to reduce your costs. For more information about the wellness program, please contact: <u>www.floridablue.com</u>.



#### Section 1557 Notification: Discrimination is Against the Law

We comply with applicable Federal civil rights laws and do not discriminate on the basis of race, color, national origin, age, disability, or sex. We do not exclude people or treat them differently because of race, color, national origin, age, disability, or sex.

#### We provide:

- · Free aids and services to people with disabilities to communicate effectively with us, such as:
  - o Qualified sign language interpreters
  - Written information in other formats (large print, audio, accessible electronic formats, other formats)
- · Free language services to people whose primary language is not English, such as:
  - o Qualified interpreters
  - o Information written in other languages

#### If you need these services, contact:

- Health and vision coverage: 1-800-352-2583
- Dental, life, and disability coverage: 1-888-223-4892
- Federal Employee Program: 1-800-333-2227

If you believe that we have failed to provide these services or discriminate on the basis of race, color, national origin, disability, age, sex, gender identity or sexual orientation, you can file a grievance with:

## Health and vision coverage (including FEP members):

Section 1557 Coordinator 4800 Deerwood Campus Parkway, DCC 1-7 Jacksonville, FL 32246 1-800-477-3736 x29070

1-800-955-8770 (TTY)

Fax: 1-904-301-1580

section1557coordinator@floridablue.com

#### Dental, life, and disability coverage:

Civil Rights Coordinator 17500 Chenal Parkway Little Rock, AR 72223 1-800-260-0331 1-800-955-8770 (TTY) civilrightscoordinator@fclife.com

You can file a grievance in person or by mail, fax, or email. If you need help filing a grievance, the Section 1557 Coordinator is available to help you. You can also file a civil rights complaint with the U.S. Department of Health and Human Services, Office for Civil Rights, electronically through the Office for Civil Rights Complaint Portal, available at https://ocrportal.hhs.gov/ocr/portal/lobby.jsf, by mail or phone at:

#### U.S. Department of Health and Human Services

200 Independence Avenue, SW
Room 509F, HHH Building
Washington, D.C. 20201
1-800-368-1019
1-800-537-7697 (TDD)
Complaint forms are available at http://www.hhs.gov/ocr/office/file/index.html

ATENCIÓN: Si habla español, tiene a su disposición servicios gratuitos de asistencia lingüística. Llame al 1-800-352-2583 (TTY: 1-877-955-8773). FEP: Llame al 1-800-333-2227

ATANSYON: Si w pale Kreyòl ayisyen, ou ka resevwa yon èd gratis nan lang pa w. Rele 1-800-352-2583 (pou moun ki pa tande byen: 1-800-955-8770). FEP: Rele 1-800-333-2227

CHÚ Ý: Nếu bạn nói Tiếng Việt, có dịch vụ trợ giúp ngôn ngữ miễn phí dành cho bạn. Hãy gọi số 1-800-352-2583 (TTY: 1-800-955-8770). FEP: Gọi số 1-800-333-2227

ATENÇÃO: Se você fala português, utilize os serviços linguísticos gratuitos disponíveis. Ligue para 1-800-352-2583 (TTY: 1-800-955-8770). FEP: Ligue para 1-800-333-2227

注意:如果您使用繁體中文,您可以免費獲得語言援助服務。請致電1-800-352-2583(TTY: 1-800-955-8770)。FEP: 請致電1-800-333-2227

ATTENTION: Si vous parlez français, des services d'aide linguistique vous sont proposés gratuitement. Appelez le 1-800-352-2583 (ATS: 1-800-955-8770). FEP: Appelez le 1-800-333-2227



PAUNAWA: Kung nagsasalita ka ng Tagalog, maaari kang gumamit ng mga serbisyo ng tulong sa wika nang walang bayad. Tumawag sa 1-800-352-2583 (TTY: 1-800-955-8770). FEP: Tumawag sa 1-800-333-2227

ВНИМАНИЕ: Если вы говорите на русском языке, то вам доступны бесплатные услуги перевода. Звоните 1-800-352-2583 (телетайп: 1-800-955-8770). FEP: Звоните 1-800-333-2227

ملحوظة: إذا كنت تتحدث اذكر اللغة، فإن خدمات المساعدة اللغوية تتوافل الله بالمجان. اتصل برقم 1-808-253-3852 (رقم هاتف الصم والبكم: 1-808-559-570. اتصل برقم 1-808-253-3852 (رقم هاتف الصم والبكم: 1-808-559-570. اتصل برقم 1-808-7222.

ATTENZIONE: Qualora fosse l'italiano la lingua parlata, sono disponibili dei servizi di assistenza linguistica gratuiti. Chiamare il numero 1-800-352-2583 (TTY: 1-800-955-8770). FEP: chiamare il numero 1-800-333-2227

ACHTUNG: Wenn Sie Deutsch sprechen, stehen Ihnen kostenlos sprachliche Hilfsdienstleistungen zur Verfügung. Rufnummer: +1-800-352-2583 (TTY: +1-800-955-8770). FEP: Rufnummer +1-800-333-2227

주의: 한국어 사용을 원하시는 경우, 언어 지원 서비스를 무료로 이용하실 수 있습니다. 1-800-352-2583 (TTY: 1-800-955-8770) 로 전화하십시오. FEP: 1-800-333-2227 로 연락하십시오.

UWAGA: Jeżeli mówisz po polsku, możesz skorzystać z bezpłatnej pomocy językowej. Zadzwoń pod numer 1-800-352-2583 (TTY: 1-800-955-8770). FEP: Zadzwoń pod numer 1-800-333-2227.

સુયના: જો તમે ગુજરાતી બોલતા હો, તો નિ:શુલ્ક ભાષા સહાય સેવા તમારા માટે ઉપલબ્ધ છે. કોન કરો 1-800-352-2583 (TTY: 1-800-955-8770). FEP: ફોન કરો 1-800-333-2227

ประกาศ:ถ้าคุณพูดภาษาไทย คุณสามารถใช้บริการช่วยเหลือทางภาษาได้ฟรี โดยติดต่อหมายเลงโทรฟรี 1-800-352-2583 (TTY: 1-800-955-8770) หรือ FEP โทร 1-800-333-2227

注意事項:日本語を話される場合、無料の言語支援をご利用いただけます。1-800-352-2583(TTY: 1-800-955-8770)まで、お電話にてご連絡ください。FEP: 1-800-333-2227

توجه: اگر به زبان فارسی صحبت می کنید، تسهیلات زیانی رایگان در دسترس شما خواهد بود. با شماره (8770-555-800-1 :TTY) 2583-352-800-1 تماس بگیرید. FEP: با شماره 2227-333-800-1 تماس بگیرید.

Baa ákonínzin: Diné bizaad bee yánílti go, saad bee áká anáwo', t'áá jíík'eh, ná hóló. Koji hodíílnih 1-800-352-2583 (TTY: 1-800-955-8770). FEP ígíí éi koji hodíílnih 1-800-333-2227.





Group Name: FELLSMERE WATER CONTROL DISTRICT

Group Number: 41095 Anniversary Date: 06/01/2023

#### BlueOptions Predictable Cost 5461 w/ (\$10/\$30/\$50)

Age Band	Male Ee	Female Ee	Male Ee+Sp	Female Ee+Sp	Male Ee+Ch	Female Ee+Ch	Male Ee+Family	Female Ee+Family
00-24	\$381.38	\$949.52	\$1,330.90	\$1,330.90	\$1,526.48	\$2,094.62	\$2,476.00	\$2,476.00
25-29	\$494.38	\$1,086.07	\$1,580.45	\$1,580.45	\$1,616.45	\$2,208.14	\$2,702.52	\$2,702.52
30-34	\$632.49	\$1,103.33	\$1,735.82	\$1,735.82	\$1,786.92	\$2,257.76	\$2,890.25	\$2,890.25
35-39	\$657.60	\$1,130.01	\$1,787.61	\$1,787.61	\$1,788.79	\$2,261.20	\$2,918.80	\$2,918.80
40-44	\$929.12	\$1,260.28	\$2,189.40	\$2,189.40	\$1,954.18	\$2,285.34	\$3,214.46	\$3,214.46
45-49	\$1,177.10	\$1,345.03	\$2,522.13	\$2,522.13	\$2,153.87	\$2,321.80	\$3,498.90	\$3,498.90
50-54	\$1,566.32	\$1,662.06	\$3,228.38	\$3,228.38	\$2,465.30	\$2,561.04	\$4,127.36	\$4,127.36
55-59	\$2,010.48	\$1,932.01	\$3,942.49	\$3,942.49	\$2,944.21	\$2,865.74	\$4,876.22	\$4,876.22
60-64	\$2,757.54	\$2,371.45	\$5,128.99	\$5,128.99	\$3,395.21	\$3,009.12	\$5,766.66	\$5,766.66
65+	\$772.17	\$718.81	\$1,490.98	\$1,490.98	\$981.58	\$928.22	\$1,700.39	\$1,700.39

隧

Final Rates, monthly premiums, benefits and effective dates are subject to Home Office Approval. Issuance of the Group Policy by Florida Blue/Florida Blue HMO will be deemed acceptance of this application. The renewal process begins 90 days in advance of the group's renewal date, any changes occurring (adds/terms) will not be reflected in the monthly. premium estimate.

Date	Signature of Applicant	Print / Type Name and Title
Date	BlueCross and BlueShield of Florida, Inc. /	Health Options, Inc./Licensed Agent (Print)
	Signature of Agent	Agent License Identification Number

affiliate of Blue Cross and Blue Shield of Florida, Inc. These companies are Independent Licensees of the Blue Cross and Blue Shield Association.



## **BlueOptions 14001**

All Copay

Summary of Benefits and Coverage: What this Plan Covers & What You Pay For Covered Services Coverage for: Individual and/or Family | Plan Type: PPO/EPO

The Summary of Benefits and Coverage (SBC) document will help you choose a health <u>plan</u>. The SBC shows you how you and the <u>plan</u> would share the cost for covered health care services. NOTE: Information about the cost of this <u>plan</u> (called the <u>premium</u>) will be provided separately. This is only a summary. For more information about your coverage, or to get a copy of the complete terms of coverage, <u>www.floridablue.com/plancontracts/group</u> For general definitions of common terms, such as <u>allowed amount</u>, <u>balance billing</u>, <u>coinsurance</u>, <u>copayment</u>, <u>deductible</u>, <u>provider</u>, or other <u>underlined</u> terms see the Glossary. You can view the Glossary at <u>www.floridablue.com/plancontracts/group</u>or call 1-800-352-2583 to request a copy.

Important Questions	Answers	Why This Matters:
What is the overall deductible?	In-Network: \$250 Per Person/\$750 Family. Out-of-Network: \$1,000 Per Person/\$3,000 Family.	Generally, you must pay all of the costs from <u>providers</u> up to the <u>deductible</u> amount before this <u>plan</u> begins to pay. If you have other family members on the <u>plan</u> , each family member must meet their own individual <u>deductible</u> until the total amount of <u>deductible</u> expenses paid by all family members meets the overall family <u>deductible</u> .
Are there services covered before you meet your deductible?	Yes. Preventive care.	This <u>plan</u> covers some items and services even if you haven't yet met the <u>deductible</u> amount. But a <u>copayment</u> or <u>coinsurance</u> may apply. For example, this <u>plan</u> covers certain <u>preventive services</u> without <u>cost sharing</u> and before you meet your <u>deductible</u> . See a list of covered <u>preventive services</u> at <u>www.healthcare.gov/coverage/preventive-care-benefits/</u> .
Are there other deductibles for specific services?	No.	You don't have to meet deductibles for specific services.
What is the <u>out-of-</u> <u>pocket limit</u> for this <u>plan</u> ?	In-Network: \$2,450 Per Person/\$4,900 Family. Out-Of-Network: \$5,400 Per Person/\$10,800 Family.	The <u>out-of-pocket limit</u> is the most you could pay in a year for covered services. If you have other family members in this <u>plan</u> , they have to meet their own <u>out-of-pocket limits</u> until the overall family <u>out-of-pocket limit</u> has been met.
What is not included in the out-of-pocket limit?	Premium, balance-billed charges, and health care this plan doesn't cover.	Even though you pay these expenses, they don't count toward the out-of-pocket limit.
Will you pay less if you use a <u>network provider</u> ?	Yes. See <a href="https://providersearch.floridablue.com/providersearch/pub/index.htm">https://providersearch.floridablue.com/providersearch/pub/index.htm</a> or call 1-800-352-2583 for a list of <a href="network">network</a> <a href="providers">providers</a> .	This <u>plan</u> uses a <u>provider network</u> . You will pay less if you use a <u>provider</u> in the <u>plan's network</u> . You will pay the most if you use an <u>out-of-network provider</u> , and you might receive a bill from a <u>provider</u> for the difference between the <u>provider's</u> charge and what your <u>plan</u> pays ( <u>balance billing</u> ). Be aware your <u>network provider</u> might use an <u>out-of-network provider</u> for some services (such as lab work). Check with your <u>provider</u> before you get services.
Do you need a <u>referral</u> to see a <u>specialist</u> ?	No.	You can see the specialist you choose without a referral.



All copayment and coinsurance costs shown in this chart are after your deductible has been met, if a deductible applies.

Common	Services You May Need	What You Will Pay		Limitations, Exceptions, & Other Important
Medical Event		Network Provider	Out-of-Network Provider	Information
Wedical Event		(You will pay the least)	(You will pay the most)	Illioillation
If you visit a health care provider's office or clinic	Primary care visit to treat an injury or illness	Value Choice Provider: No Charge, <u>Deductible</u> does not apply/ Primary Care Visits: \$10 <u>Copay</u> per Visit/ Virtual Visits: No Charge, <u>Deductible</u> does not apply	Deductible + 50% Coinsurance/ Virtual Visits: Not Covered	Physician administered drugs may have higher cost share. Virtual Visit services are only covered for In-Network providers.
	Specialist visit	Value Choice Specialist: \$20 Copay per Visit/ Specialist: \$25 Copay per Visit/ Virtual Visits: \$25 Copay per Visit	Deductible + 50% Coinsurance/ Virtual Visits: Not Covered	Physician administered drugs may have higher cost share. Virtual Visit services are only covered for In-Network providers.
	Preventive care/screening/ immunization	No Charge, <u>Deductible</u> does not apply	50% Coinsurance	Physician administered drugs may have higher cost share. You may have to pay for services that aren't <u>preventive</u> . Ask your <u>provider</u> if the services needed are <u>preventive</u> . Then check what your <u>plan</u> will pay for.
If you have a test	Diagnostic test (x-ray, blood work)	Value Choice Specialist: \$20 Copay per Visit/ Independent Clinical Lab: No Charge, Deductible does not apply/ Independent Diagnostic Testing Center: \$50 Copay per Visit	Deductible + 50% Coinsurance	Tests performed in hospitals may have higher cost share.
	Imaging (CT/PET scans, MRIs)	Physician Office: \$25 Copay per Visit/ Independent Diagnostic Testing Center: \$75 Copay per Visit	Deductible + 50% Coinsurance	Tests performed in hospitals may have higher cost share. Prior Authorization may be required. Your benefits/services may be denied.

Common		What You W	Vill Pay	Limitations, Exceptions, & Other Important
Medical Event	Services You May Need	Network Provider (You will pay the least)	Out-of-Network Provider (You will pay the most)	Information
If you need drugs to treat your illness or condition More information about prescription drug coverage is	Generic drugs	Preventive: No Charge, Deductible does not apply (retail/mail order)/ Condition Care Rx: \$4 Copay per Prescription (retail)/ All Other Generic: \$10 Copay per Prescription (retail)	Not Covered	Up to 30 day supply for retail, 90 day supply for mail order at 2 times the retail amount. Responsible Rx programs such as Prior Authorization may apply. See Medication guide for more information.
available at <a href="https://www.floridablue.com/members/to">https://www.floridablue.com/members/to</a>	Preferred brand drugs	Condition Care Rx: \$15 Copay per Prescription (retail)/ All Other Preferred Brand: \$30 Copay per Prescription (retail)	Not Covered	Up to 30 day supply for retail, 90 day supply for mail order at 2 times the retail amount.
ols- resources/pharmac	Non-preferred brand drugs	\$50 Copay per Prescription (retail)	Not Covered	Up to 30 day supply for retail, 90 day supply for mail order at 2 times the retail amount.
y/medication-guide	Specialty drugs	\$150 Copay per Prescription (retail)	Not Covered	Up to 30 day supply for retail. Not covered through Mail Order.
If you have	Facility fee (e.g., ambulatory surgery center)	Ambulatory Surgical Center: \$100 Copay per Visit/ Hospital Option 1: \$200 Copay per Visit	Deductible + 50% Coinsurance	Option 2 hospitals may have a higher cost share.
outpatient surgery	Physician/surgeon fees	No Charge, <u>Deductible</u> does not apply	No Charge, <u>Deductible</u> does not apply	none
	Emergency room care	\$100 Copay per Visit	\$100 Copay per Visit	none
If you need	Emergency medical transportation	Deductible + 10% Coinsurance	In-Network Deductible + 10% Coinsurance	none
immediate medical attention	Urgent care	Value Choice Provider: No Charge, <u>Deductible</u> does not apply - Visits 1-2;\$30 <u>Copay</u> per remaining Visit/ Urgent Care Visits: \$30 <u>Copay</u> per Visit	<u>Deductible</u> + \$30 <u>Copay</u> per Visit	none
If you have a hospital stay	Facility fee (e.g., hospital room)	Hospital Option 1: \$250 Copay per Day / \$750 maximum	Deductible + 50% Coinsurance	Inpatient Rehab Services limited to 30 days. Inpatient Habilitation Services limited to 30 days. Option 2 hospitals may have a higher cost share.

For more information about limitations and exceptions, see the <u>plan</u> or policy document at <u>www.floridablue.com/plancontracts/group</u>



Common		What You Will Pay		Limitations, Exceptions, & Other Important	
Medical Event	Services You May Need	Network Provider	Out-of-Network Provider	Information	
modiodi Evont		(You will pay the least)	(You will pay the most)	Information	
	Physician/surgeon fees	No Charge, <u>Deductible</u> does not	No Charge, Deductible	none	
	1 Trystolati/surgeon rees	apply	does not apply	- Hone	
If you need mental health, behavioral health, or substance abuse services	Outpatient services	No Charge, <u>Deductible</u> does not apply/ Specialist Virtual Visits: No Charge, <u>Deductible</u> does not apply/ Hospital Opt 1: No Charge, <u>Deductible</u> does not apply	Deductible + 50% Coinsurance/ Specialist Virtual Visits: Not Covered	Virtual Visit services are only covered for In- Network providers.	
	Inpatient services	No Charge, <u>Deductible</u> does not apply	Physician Services: No Charge, Deductible does not apply/ Hospital: No Charge after Deductible	Prior Authorization may be required. Your benefits/services may be denied.	
	Office visits	\$25 <u>Copay</u> on initial Visit	Deductible + 50% Coinsurance	Maternity care may include tests and services described elsewhere in the SBC (i.e. ultrasound.)	
If you are pregnant	Childbirth/delivery professional services	No Charge, <u>Deductible</u> does not apply	No Charge, <u>Deductible</u> does not apply	none	
	Childbirth/delivery facility services	Hospital Option 1: \$250 Copay per Day / \$750 maximum	Deductible + 50% Coinsurance	Option 2 hospitals may have a higher cost share.	
	Home health care	Deductible + 10% Coinsurance	Deductible + 50% Coinsurance	Coverage limited to 60 visits.	
If you need help recovering or have other special health needs	Rehabilitation services	\$25 <u>Copay</u> per Visit	Deductible + 50% Coinsurance	Coverage limited to 35 visits, including 35 manipulations. Services performed in hospital may have higher cost share. Prior Authorization may be required. Your benefits/services may be denied.	
	Habilitation services	\$25 Copay per Visit	Deductible + 50% Coinsurance	Coverage limited to 35 visits. Services performed in hospital may have higher cost share. Prior Authorization may be required. Your benefits/services may be denied.	
	Skilled nursing care	Deductible + 10% Coinsurance	Deductible + 50% Coinsurance	Coverage limited to 60 days.	

For more information about limitations and exceptions, see the <u>plan</u> or policy document at <u>www.floridablue.com/plancontracts/group</u>

Common		What You W	Vill Pay	Limitations, Exceptions, & Other Important
Medical Event	Services You May Need	Network Provider (You will pay the least)	Out-of-Network Provider (You will pay the most)	Information
	Durable medical equipment	Deductible + 10% Coinsurance	Deductible + 50% Coinsurance	Excludes vehicle modifications, home modifications, exercise, bathroom equipment and replacement of <u>DME</u> due to use/age.
	Hospice services	Deductible + 10% Coinsurance	Deductible + 50% Coinsurance	none
	Children's eye exam	No Charge, <u>Deductible</u> does not apply	Not Covered	One exam per calendar year.
If your child needs dental or eye care	Children's glasses	No Charge, <u>Deductible</u> does not apply	Not Covered	One pair per calendar year. Additional cost shares may apply for Non-Collection Frame.
	Children's dental check-up	No Charge, <u>Deductible</u> does not apply	Not Covered	Coverage includes preventive cleanings once per 6 months, and 1 set of bitewing x-rays.

#### **Excluded Services & Other Covered Services:**

Services Your Plan Generally Does N	OT Cover (Check your policy or plan document for m	ore information and a list of any other excluded services.)
Acupuncture	<ul> <li>Hearing aids</li> </ul>	<ul> <li>Routine eye care (Adult)</li> </ul>
Bariatric surgery	<ul> <li>Infertility treatment</li> </ul>	<ul> <li>Routine foot care unless medically necessary</li> </ul>
Cosmetic surgery	<ul> <li>Long-term care</li> </ul>	<ul> <li>Weight loss programs</li> </ul>
<ul> <li>Dental care (Adult)</li> </ul>	<ul> <li>Private-duty nursing</li> </ul>	

## Other Covered Services (Limitations may apply to these services. This isn't a complete list. Please see your <u>plan</u> document.) Other Covered Services (Limitations may apply to these services. This isn't a complete list. Please see your <u>plan</u> document.) Other Covered Services (Limitations may apply to these services. This isn't a complete list. Please see your <u>plan</u> document.) Other Covered Services (Limitations may apply to these services. This isn't a complete list. Please see your <u>plan</u> document.) Other Covered Services (Limitations may apply to these services. This isn't a complete list. Please see your <u>plan</u> document.) Other Covered Services (Limitations may apply to these services. This isn't a complete list. Please see your <u>plan</u> document.) Other Covered Services (Limitations may apply to these services. This isn't a complete list. Please see your <u>plan</u> document.)

Your Rights to Continue Coverage: There are agencies that can help if you want to continue your coverage after it ends. The contact information for those agencies is: State Department of Insurance at 1-877-693-5236, the Department of Labor's Employee Benefits Security Administration at 1-866-444-EBSA (3272) or <a href="https://www.dol.gov/agencies/ebsa">www.dol.gov/agencies/ebsa</a> or the Department of Health and Human Services, Center for Consumer Information and Insurance Oversight, at 1-877-267-2323 x61565 or <a href="https://www.cciio.cms.gov">www.cciio.cms.gov</a>. Other coverage options may be available to you too, including buying individual insurance coverage through the <a href="https://www.delthcore.gov">Health Insurance</a> Marketplace. For more information about the Marketplace, visit <a href="https://www.HealthCore.gov">www.HealthCore.gov</a> or call 1-800-318-2596.

Your Grievance and Appeals Rights: There are agencies that can help if you have a complaint against your plan for a denial of a claim. This complaint is called a grievance or appeal. For more information about your rights, look at the explanation of benefits you will receive for that medical claim. Your plan documents also provide complete information to submit a claim, appeal, or a grievance for any reason to your plan. For more information about your rights, this notice, or assistance,

For more information about limitations and exceptions, see the plan or policy document at www.floridablue.com/plancontracts/group



contact the insurer at 1-800-352-2583. You may also contact your State Department of Insurance at 1-877-693-5236 or the Department of Labor's Employee Benefits Security Administration at 1-866-444-EBSA (3272) or <a href="www.dol.gov/ebsa/healthreform">www.dol.gov/ebsa/healthreform</a>. For group health coverage subject to ERISA contact your employee services department. For non-federal governmental group health <a href="plans">plans</a> that are group health <a href="plans">plans</a> contact your employee services department. You may also contact the state insurance department at 1-877-693-5236. Additionally, a consumer assistance program can help you file your <a href="mappeal">appeal</a>. Contact U.S. Department of Labor Employee Benefits Security Administration at 1-866-4-USA-DOL (866-487-2365) or <a href="www.dol.gov/ebsa/healthreform">www.dol.gov/ebsa/healthreform</a>.

#### Does this plan provide Minimum Essential Coverage? Yes

Minimum Essential Coverage generally includes plans, health insurance available through the Marketplace or other individual market policies, Medicare, Medicaid, CHIP, TRICARE, and certain other coverage. If you are eligible for certain types of Minimum Essential Coverage, you may not be eligible for the premium tax credit.

#### Does this plan meet the Minimum Value Standards? Yes

If your plan doesn't meet the Minimum Value Standards, you may be eligible for a premium tax credit to help you pay for a plan through the Marketplace.

#### **About these Coverage Examples:**



This is not a cost estimator. Treatments shown are just examples of how this <u>plan</u> might cover medical care. Your actual costs will be different depending on the actual care you receive, the prices your <u>providers</u> charge, and many other factors. Focus on the <u>cost sharing</u> amounts (<u>deductibles</u>, <u>copayments</u> and <u>coinsurance</u>) and <u>excluded services</u> under the <u>plan</u>. Use this information to compare the portion of costs you might pay under different health <u>plans</u>. Please note these coverage examples are based on self-only coverage.

#### Peg is Having a Baby

(9 months of <u>in-network</u> pre-natal care and a hospital delivery)

■ The plan's overall deductible	\$250
Specialist Copayment	\$25
■ Hospital (facility) Copayment	\$250
Other No Charge	\$0

#### This EXAMPLE event includes services like:

Specialist office visits (prenatal care)
Childbirth/Delivery Professional Services
Childbirth/Delivery Facility Services
Diagnostic tests (ultrasounds and blood work)
Specialist visit (anesthesia)

Total Example Cost	\$12,700
In this example, Peg would pay:	
Cost Sharing	
Deductibles	\$0
Copayments	\$300
Coinsurance	\$0
What isn't covered	
Limits or exclusions	\$60
The total Peg would pay is	\$360

#### Managing Joe's type 2 Diabetes

(a year of routine <u>in-network</u> care of a wellcontrolled condition)

■ The plan's overall deductible	\$250
Specialist Copayment	\$25
Hospital (facility) Copayment	\$250
Other Coinsurance	10%

#### This EXAMPLE event includes services like:

Primary care physician office visits (including disease education)

Diagnostic tests (blood work)

Prescription drugs

Durable medical equipment (glucose meter)

Total Example Cost	\$5,600	
In this example, Joe would pay:		
Cost Sharing		
Deductibles	\$0	
Copayments	\$1,100	
Coinsurance	\$0	
What isn't covered		
Limits or exclusions	\$20	
The total Joe would pay is	\$1,120	

#### Mia's Simple Fracture

(<u>in-network</u> emergency room visit and follow up care)

■ The plan's overall deductible	\$250
Specialist Copayment	\$25
Hospital (facility) Copayment	\$250
Other Copayment	\$100

#### This EXAMPLE event includes services like:

Emergency room care (including medical supplies)

Diagnostic test (x-ray)

<u>Durable medical equipment</u> (crutches)

Rehabilitation services (physical therapy)

Total Example Cost	\$2,800
In this example, Mia would pay:	
Cost Sharing	
Deductibles	\$250
Copayments	\$300
Coinsurance	\$70
What isn't covered	
Limits or exclusions	\$0
The total Mia would pay is	\$620

Note: These numbers assume the patient does not participate in the <u>plan's</u> wellness program. If you participate in the <u>plan's</u> wellness program, you may be able to reduce your costs. For more information about the wellness program, please contact: <u>www.floridablue.com</u>.



#### Section 1557 Notification: Discrimination is Against the Law

We comply with applicable Federal civil rights laws and do not discriminate on the basis of race, color, national origin, age, disability, or sex. We do not exclude people or treat them differently because of race, color, national origin, age, disability, or sex.

#### We provide:

- · Free aids and services to people with disabilities to communicate effectively with us, such as:
  - o Qualified sign language interpreters
  - o Written information in other formats (large print, audio, accessible electronic formats, other formats)
- Free language services to people whose primary language is not English, such as:
  - o Qualified interpreters
  - o Information written in other languages

#### If you need these services, contact:

Health and vision coverage: 1-800-352-2583

Dental, life, and disability coverage: 1-888-223-4892

Federal Employee Program: 1-800-333-2227

If you believe that we have failed to provide these services or discriminate on the basis of race, color, national origin, disability, age, sex, gender identity or sexual orientation, you can file a grievance with:

## Health and vision coverage (including FEP members):

Section 1557 Coordinator 4800 Deerwood Campus Parkway, DCC 1-7 Jacksonville, FL 32246 1-800-477-3736 x29070 1-800-955-8770 (TTY)

Fax: 1-904-301-1580

section1557coordinator@floridablue.com

#### Dental, life, and disability coverage:

Civil Rights Coordinator 17500 Chenal Parkway Little Rock, AR 72223 1-800-260-0331 1-800-955-8770 (TTY) civilrightscoordinator@fclife.com

You can file a grievance in person or by mail, fax, or email. If you need help filing a grievance, the Section 1557 Coordinator is available to help you. You can also file a civil rights complaint with the U.S. Department of Health and Human Services, Office for Civil Rights, electronically through the Office for Civil Rights Complaint Portal, available at https://ocrportal.hhs.gov/ocr/portal/lobby.jsf, by mail or phone at:

#### U.S. Department of Health and Human Services

200 Independence Avenue, SW
Room 509F, HHH Building
Washington, D.C. 20201
1-800-368-1019
1-800-537-7697 (TDD)
Complaint forms are available at http://www.hhs.gov/ocr/office/file/index.html

ATENCIÓN: Si habla español, tiene a su disposición servicios gratuitos de asistencia lingüística. Llame al 1-800-352-2583 (TTY: 1-877-955-8773). FEP: Llame al 1-800-333-2227

ATANSYON: Si w pale Kreyòl ayisyen, ou ka resevwa yon èd gratis nan lang pa w. Rele 1-800-352-2583 (pou moun ki pa tande byen: 1-800-955-8770). FEP: Rele 1-800-333-2227

CHÚ Ý: Nếu bạn nói Tiếng Việt, có dịch vụ trợ giúp ngôn ngữ miễn phí dành cho bạn. Hãy gọi số 1-800-352-2583 (TTY: 1-800-955-8770). FEP: Gọi số 1-800-333-2227

ATENÇÃO: Se você fala português, utilize os serviços linguísticos gratuitos disponíveis. Ligue para 1-800-352-2583 (TTY: 1-800-955-8770). FEP: Ligue para 1-800-333-2227

注意:如果您使用繁體中文,您可以免費獲得語言援助服務。請致電1-800-352-2583 (TTY: 1-800-955-8770)。FEP: 請致電1-800-333-2227

ATTENTION: Si vous parlez français, des services d'aide linguistique vous sont proposés gratuitement. Appelez le 1-800-352-2583 (ATS : 1-800-955-8770). FEP : Appelez le 1-800-333-2227



PAUNAWA: Kung nagsasalita ka ng Tagalog, maaari kang gumamit ng mga serbisyo ng tulong sa wika nang walang bayad. Tumawag sa 1-800-352-2583 (TTY: 1-800-955-8770). FEP: Tumawag sa 1-800-333-2227

ВНИМАНИЕ: Если вы говорите на русском языке, то вам доступны бесплатные услуги перевода. Звоните 1-800-352-2583 (телетайп: 1-800-955-8770). FEP: Звоните 1-800-333-2227

ملحوظة: إذا كنت تتحدث اذكر اللغة، فإن خدمات المساعدة اللغوية تتوافر لك بالمجان. اتصل برقم 1-808-253-3852 (رقم هاتف الصم والبكم: 1-808-559-559. اتصل برقم 1-808-253-3852 (رقم هاتف الصم والبكم: 1-808-559-559. اتصل برقم 1-808-253-3852 (رقم هاتف الصم والبكم: 1-808-559-559.

ATTENZIONE: Qualora fosse l'italiano la lingua parlata, sono disponibili dei servizi di assistenza linguistica gratuiti. Chiamare il numero 1-800-352-2583 (TTY: 1-800-955-8770). FEP: chiamare il numero 1-800-333-2227

ACHTUNG: Wenn Sie Deutsch sprechen, stehen Ihnen kostenlos sprachliche Hilfsdienstleistungen zur Verfügung. Rufnummer: +1-800-352-2583 (TTY: +1-800-955-8770). FEP: Rufnummer +1-800-333-2227

주의: 한국어 사용을 원하시는 경우, 언어 지원 서비스를 무료로 이용하실 수 있습니다. 1-800-352-2583 (TTY: 1-800-955-8770) 로 전화하십시오. FEP: 1-800-333-2227 로 연락하십시오.

UWAGA: Jeżeli mówisz po polsku, możesz skorzystać z bezpłatnej pomocy językowej. Zadzwoń pod numer 1-800-352-2583 (TTY: 1-800-955-8770). FEP: Zadzwoń pod numer 1-800-333-2227.

સુચના: જો તમે ગુજરાતી બોલતા હો, તો નિ:શુલ્ક ભાષા સહાય સેવા તમારા માટે ઉપલબ્ધ છે. ફોન કરો 1-800-352-2583 (TTY: 1-800-955-8770). FEP: ફોન કરો 1-800-333-2227

ประกาศ:ถ้าคุณทูดภาษาไทย คุณสามารถใช้บริการช่วยเหลือทางภาษาได้ฟริ โดยติดต่อหมายเลขโทรฟริ 1-800-352-2583 (TTY: 1-800-955-8770) หรือ FEP โทร 1-800-333-2227

注意事項:日本語を話される場合、無料の言語支援をご利用いただけます。1-800-352-2583(TTY: 1-800-955-8770)まで、お電話にてご連絡ください。FEP: 1-800-333-2227

توجه: اگر به زبان فارسی صحبت می کنید، تسهیلات زبانی رایگان در دسترس شما خواهد بود. با شماره (8770-955-950-1TT): 2583-352-800-1 تماس بگیرید. FEP: با شماره 2227-333-800-1 ثماس بگیرید.

Baa ákonínzin: Diné bizaad bee yánílti go, saad bee áká anáwo', t'áá jíík'eh, ná hóló. Koji hodíílnih 1-800-352-2583 (TTY: 1-800-955-8770). FEP ígíí éi koji hodíílnih 1-800-333-2227.

Group Proposal For: FELLSMERE WATER CONTROL DISTRICT Quote Number: RI-99160

Plan		
Age	# Members Quoted	Rates
0-14	0	\$413.34
15	0	\$450.09
16	0	\$464.13
17	0	\$478.18
18	0	\$493.31
19	0	\$508.44
20	0	\$524.11
21	0	\$540.32
22	0	\$540.32
23	0	\$540.32
24	0	\$540.32
25	0	\$542.48
26	0	\$553.29
27	0	\$566.26
28	0	\$587.33
29	0	\$604.62
30	0	\$613.26
31	0	\$626.23
32	0	\$639.20
33	0	\$647.30
34	0	\$655.95
35	0	\$660.27
36	0	\$664.59
37	0	\$668.92
38	0	\$673.24
39	0	\$681.88
40	0	\$690.53
41	0	\$703.50
42	0	\$715.92
43	0	\$733.21
44	0	\$754.83
45	0	\$780.22
46	0	\$810.48
47	0	\$844.52
48	0	\$883.42
49	0	\$921.79
50	0	\$965.01
51	0	\$1,007.70
52	0	\$1,054.70
53	0	\$1,102.25
54	0	\$1,153.58
55	0	\$1,204.91
56	0	\$1,260.57
57	0	\$1,316.76

Proposal Expiration Date: 06/01/2023 Coverage Effective Date: 06/01/2023

Group Proposal For: FELLSMERE WATER CONTROL DISTRICT

Quote Number: RI-99160

Plan Age # Members Quoted Rates 58 0 \$1,376.74 59 \$1,406.45 60 0 \$1,466,43 61 0 \$1,518.30 62 0 \$1,552.34 63 0 \$1,595.02 64 0 \$1,620.96 65+ 0 \$1,620.96 Total Monthly Premium \$1406.45

Proposal Expiration Date: 06/01/2023

Coverage Effective Date: 06/01/2023

<sup>1</sup> Florida Blue HSA Plans: Non-Embedded Deductible- Deductible is shared for all individuals on plan. Embedded Deductible - Deductible must be met by each individual on the plan up to the family amount. Embedded Out of Pocket - Each individual on the plan will not pay more than the individual OOP amount.

<sup>&</sup>lt;sup>2</sup> The Out-of-Pocket Maximum is the most a member will pay for covered health care services during your plan's benefit period and includes Deductible, Coinsurance, and Copays.

<sup>3</sup> If a Deductible is present, it doesn't apply to Preventive or Condition Care Rx Generic and Brand prescription drugs, Review the Benefit Summary for the plan to determine if the deductible applies to any other prescription drugs.

<sup>4</sup> Condition Care Rx Lists are available in the Medication Guide.

Preventive Medical Services and Preventive Prescription Drugs are covered at 100% in accordance with the Affordable Care Act.

Certain services on BlueOptions and BlueSelect may be subject to an Exclusive Service Provider arrangement. Exclusive Provider Services: If the member does not receive care from an Exclusive Provider for pharmacy and/or benefit services, they will have to pay the full cost (except in certain situations, such as emergencies).

The benefit summary is only a partial description of the many benefits and services provided or authorized by Florida Blue/Florida Blue HMO/FHCP.

Benefit cost shares provided are only In-Network values unless otherwise specified.



#### FELLSMERE WATER CONTROL DISTRICT

May 11, 2023

Bank of America Small Business Correspondence PO Box 672050 Dallas, TX 75267

#### ACCOUNT CLOSURE LETTER

RE: Business Card Account Number 4339-9300-1490-3647

To whom it may concern,

The Fellsmere Water Control District (District) requests the above account be closed and final statement be provided to the District. Our records indicate the authorized signers on this account are "Jerry Tillman" and "Joyce Hertel", both of whom are no longer employed by the District.

Please govern yourselves accordingly. Greg Nelson, President Fellsmere Water Control District Board of Supervisors Richard Carnell, Vice President Fellsmere Water Control District Board of Supervisors

**Enclosures** 





#### FELLSMERE WATER CONTROL 4339 9300 1490 3647

**Business Card** March 16, 2023 - April 15, 2023 Company Statement Account Information: Payment Information Account Summary www.bankofamerica.com New Balance Total ......\$0.00 Previous Balance .......\$549.00 Mail Billing Inquiries to: Minimum Payment Due ......\$0.00 BANK OF AMERICA Payments and Other Credits .....-\$549.00 PO BOX 660441 Payment Due Date ...... 05/11/23 Balance Transfer Activity ......\$0.00 DALLAS, TX 75266-0441 Minimum Payment Warning: If you make only the Cash Advance Activity ......\$0.00 minimum payment each period, you will pay more in Mail Payments to: Purchases and Other Charges ......\$0.00 interest and it will take you longer to pay off your **BUSINESS CARD** Fees Charged ...... \$0.00 balance. PO BOX 15796 WILMINGTON, DE 19886-5796 Finance Charge ...... \$0.00 New Balance Total ......\$0.00 **Customer Service:** 1.800.673.1044, 24 Hours Credit Limit \$25,000 Outside the U.S.: Credit Available ...... .....\$25,000.00 1.509.353.6656, 24 Hours Statement Closing Date ...... 04/15/23 For Lost or Stolen Card: Days in Billing Cycle ...... 31

**Business Offers:** 

1.800.673.1044, 24 Hours

www.bankofamerica.com/mybusinesscenter

#### Transactions

Posting Date	Transaction Date	Description	Reference Number	Amount
	MERE WATER of Number: 364	7.300.007.77	, 13171 THE / 1810 W	Amount
04/12	04/10	Payments and Other Credits PAYMENT - THANK YOU TOTAL PAYMENTS AND OTHER CREDITS FOR THIS PERIOD	10215300000000599248865	- 549.00 -\$549.00

0054900 0000000 0000000 4339930014903647

կկ||ՈրգեսՈց||սերիկորսի|ԱսիկՈւկՈւկ||Ալեւի#

**BUSINESS CARD** PO BOX 15796 WILMINGTON, DE 19886-5796

սիշկներութինիկկիկիկիկունիութենիրիկի

FELLSMERE WATER CONTROL 2501 BURNS RD PALM BEACH GARDENS, FL 33410-5207 \$

Enter payment amount

For change of address/phone number, see reverse side.

New Balance Total ......\$0.00 Minimum Payment Due ......\$0.00

Payment Due Date ...... 05/11/23

Mail this coupon along with your check payable to: BUSINESS CARD, or make your payment online at www.bankofamerica.com

Account Number: 4339 9300 1490 3647 March 16, 2023 - April 15, 2023

\*\*NDD10292



FELLSMERE WATER CONTROL 4339 9300 1490 **3647** March 16, 2023 - April 15, 2023 Page 3 of 4

#### **Finance Charge Calculation**

Your Annual Percentage Rate (APR) is the annual interest rate on your account.

	Annual Percentage Rate	Balance Subject to Interest Rate	Finance Charges by Transaction Type
PURCHASES	9.99% V	\$0.00	\$0.00
CASH	28.99% V	\$0.00	\$0.00

V = Variable Rate (rate may vary), Promotional Balance = APR for limited time on specified transactions.



BANK OF AMERICA BUSINESS ADVANTAGE

# See your security level at a glance

Our security meter lets you visualize your account security and moves up as you take additional steps to help protect your account.

Visit the Security Center in Business Advantage 360, our online and mobile banking platform, to see your security level today. To learn more, scan this code or visit **bofa.com/SecurityCenter**.



When you use the QRC feature certain information is collected from your mobile device for business purposes. Apple, the Apple logo, and iPhone are trademarks of Apple Inc., registered in the U.S. and other countries. Google Play and the Google Play logo are trademarks of Google LLC.

Mobile Banking requires that you download the Mobile Banking app and is only available for select mobile devices. Message and data rates may apply.

SSM-06-22-0009.C | 4762393



P.O Box 1115 Hastings, FL 32145

3878 Prospect Ave Suite 13, Riviera Beach, FL 33404

April 20, 2023

### **QUOTATION**

TO: Fellsmere Water Control District

Attn: Frank

bsakuma@sdsinc.org 772-345-5119

We are pleased to offer you the following options:

\*

	the de
Description	Price
******************	******
Option 1:	
Apply State and Federal approved aquatic herbicides to emergent and	\$46,895.00
floating aquatic plants in 57 miles of District canals (see attached map)	
using invert application equipment. Future Horizons, Inc. will furnish all	
labor (certified applicators), chemicals and invert application equipment	
acor (comme approacors), enemicals and invert approacors equipment	

Option 2:

Apply Fellsmere Farms aquatic herbicides to emergent and floating aquatic plants in 57 miles of District canals (see attached map) using Future Horizons, Inc. invert application equipment and certified applicators. District will purchase all chemicals, needed to treat canals.

\$25,590.00

- \* Chemical costs are based on an increased rates of Weedar 64 for the 2023 season (3.0 gallons), Glyphosate (12 gallons) and Invert Oil (12 gallons per tank).
- \*\*Future Horizons chemical costs are based on using 2023 prices. If District chemicals are used, part of chemical cost will be based on 2022 prices. However, invert oil will need to be purchased at 2023 prices.

Quote is only good for thirty (30) days from date.

FUTURE HORIZONS, INC.

Robert D. Blackburn, Sr.

CEO

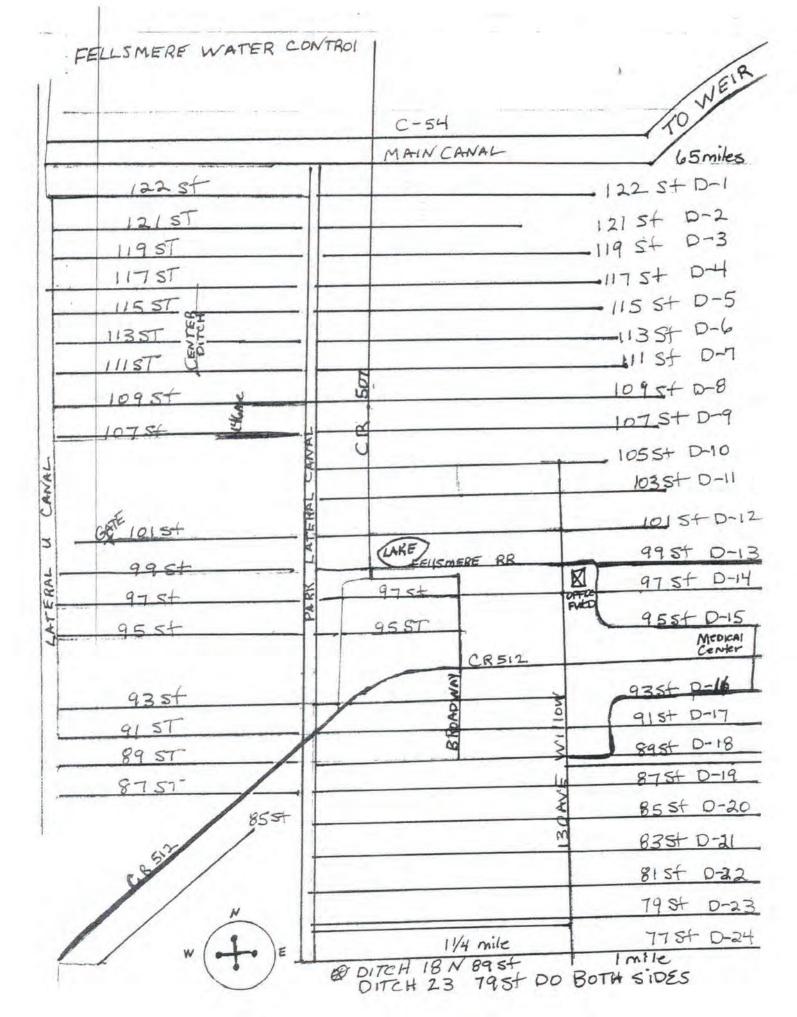
P (800) 682-1187

F (904) 692-1193

E info@futurehorizonsinc.com

w www.futurehorizonsinc.com

The District has glyphosate and Weedar 64 stored in the Fellsmere warehouse that was not used in the 2022 application. The IVOID (invert oil) stored cannot be used because it has separated. In 2022, Future Horizons treated the District canals using their glyphosate and Weedar 64 and gave them credit for the chemicals used on the final invoice. If Futures is awarded the bid, he would suggest we use the same procedure in 2023. If this chemical is not used soon, it will separate and loose effectiveness. Because the 2022 application was not successful on parrot's feather (milfoil), we have increased the rate of Weedar 64 to be applied in 2023. This increased rate should increase the effectiveness of the application on this plant.



#### RESOLUTION 2023-01

A RESOLUTION OF THE BOARD OF SUPERVISORS OF THE FELLSMERE WATER CONTROL DISTRICT RE-DESIGNATING A REGISTERED AGENT AND REGISTERED OFFICE OF THE DISTRICT, AND PROVIDING FOR AN EFFECTIVE DATE.

WHEREAS, the Fellsmere Water Control District (the "District") is a local unit of specialpurpose government created and existing pursuant to Chapter 298, Florida Statutes, being situated entirely within Indian River County, Florida; and

WHEREAS, the District is statutorily required to designate a registered agent and a registered office location for the purposes of accepting any process, notice, or demand required or permitted by law to be served upon the District in accordance with Section 189.014(1), Florida Statutes.

#### NOW, THEREFORE, BE IT RESOLVED BY THE BOARD OF SUPERVISORS OF THE FELLSMERE WATER CONTROL DISTRICT:

SECTION 1. Jonathan T. Johnson is hereby designated as the Registered Agent for the Fellsmere Water Control District.

The District's Registered Office shall be located at the office of Kutak Rock LLP – Tallahassee, 107 W. College Avenue, Tallahassee, Florida 32301, Phone (850) 692-7301, e-mail: Jonathan.Johnson@KutakRock.com.

In accordance with Section 189.014, Florida Statutes, the District's Secretary is hereby directed to file certified copies of this Resolution with Indian River County, and the Florida Department of Economic Opportunity.

SECTION 4. This Resolution shall become effective immediately upon adoption.

**PASSED AND ADOPTED** this 11<sup>th</sup> day of May, 2023.

FELLSMERE WATER CONTROL DISTRICT
President/Vice-President

#### **RESOLUTION NO. 2023-02**

A RESOLUTION OF THE BOARD OF SUPERVISORS OF THE FELLSMERE WATER CONTROL DISTRICT APPROVING A PROPOSED BUDGET FOR FISCAL YEAR 2023/2024 AND PROVIDING AN EFFECTIVE DATE.

**WHEREAS**, the Board of Supervisors ("Board") of the Fellsmere Water Control District ("District") is required by Chapter 298, *Florida Statutes*, to approve a Proposed Budget for each fiscal year; and,

**WHEREAS,** the Proposed Budget including the Assessments for Fiscal Year 2023/2024 has been prepared and considered by the Board.

## NOW, THEREFORE, BE IT RESOLVED BY THE BOARD OF SUPERVISORS OF THE FELSLMERE WATER CONTROL DISTRICT THAT:

· · · · · · · · · · · · · · · · · · ·	roposed Budget including the A Exhibit "A" is approved and adopted	
at <u>11:00 a.m.</u> at 109 North W	ic Hearing is hereby scheduled for fillow Street, Fellsmere, Florida 3294 osed Fiscal Year 2023/2024 Budget.	
PASSED, ADOPTEI	<b>D and EFFECTIVE</b> this <u>11<sup>th</sup></u> day of <u>1</u>	<u>May</u> , 2023.
ATTEST:	FELLSMERE WA CONTROL DISTI	
By:	By:	

Secretary/Assistant Secretary

President/Vice-President

## Fellsmere Water Control District

Proposed Budget Fiscal Year 2023/2024 October 1, 2023 - September 30, 2024

## **CONTENTS**

I	PROPOSED BUDGET
II	PROPOSED MAINTENANCE BUDGET
III	DETAILED PROPOSED BUDGET
IV	DETAILED PROPOSED MAINTENANCE BUDGET
V	ASSESSMENT COMPARISON

#### **PROPOSED BUDGET**

#### FELLSMERE WATER CONTROL DISTRICT FISCAL YEAR 2023/2024 OCTOBER 1, 2023 - SEPTEMBER 30, 2024

REVENUES	FISCAL YEAR 2023/2024 BUDGET	
	BODGET	000 400
Tax Revenue		600,462
Revenue Other		0
Interest Income		1,800
TOTAL REVENUES	\$	602,262
ADMINISTRATIVE EXPENDITURES		
Contingency		0
Salaries and Wages		0
Payroll Taxes - Admin		0
State Retirement - Admin		0
Workers Comp - Admin		0
Group Med/Life Insurance - Admin		0
Legal and Professional		10,000
Management Fees		72,000
Audit Fees		15,000
Engineering		24,000
Website Management		3,000
Office Supplies		2,500
Miscellaneous		2,000
Postage		150
Insurance - Admin		13,500
Transportation - Admin		2,500
Sundry		2,300
Licenses/Permits		0
Memberships		2,790
Legal Advertising		1,800
Maintenance Buildings & Grounds		2,300
Utilities		4,000
Telephone		4,500
Payroll Processing Fee		4,300
Payroll Expenses		0
Property Taxes		900
Property Appraiser Fees		<u>0</u> 500
Annual Assesment Roll		
Reserve		2,160
TOTAL ADMINISTRATIVE EXPENDITURES		161,600
TOTAL MAINTENANCE EXPENDITURES		404,635
TOTAL EXPENDITURES	\$	566,235
BALANCE	\$	36,027
DALAINE		30,021
Tax Collector Fee		(12,009)
Discounts For Early Payments		(24,018)
EXCESS/ (SHORTFALL)	\$	-
Carryover From Prior Year		
NET EXCESS/ (SHORTFALL)	\$	

1

#### PROPOSED MAINTENANCE BUDGET

FELLSMERE WATER CONTROL DISTRICT FISCAL YEAR 2023/2024 OCTOBER 1, 2023 - SEPTEMBER 30, 2024

	FISCAL YEAR 2023/2024
	BUDGET
MAINTENANCE EXPENDITURES	
Contract Services	
Aerial Spraying	45,000
Contract/Mechanical - Lease	61,000
Canal/Ditch Spraying	94,000
Canal/Ditch Mowing	37,600
Water Testing	2,200
Chemical Control	
Equipment R & M/Supplies	0
Gas & Oil - Chemical	0
Insurance	0
Chemicals Used	
Rodeo	0
Invert Blend	0
Chemicals Miscellaneous	0
Ditch Maintenance	
Equipment R & M	1,000
Supplies/Services	2,500
Gas & Oil - Maint.	4,500
Insurance - Maint.	0
Transportation - Maint.	5,000
Contingency	58,675
<u>Ditch Maintenance-Personnel</u>	
Labor/Equipment Operations	56,860
Payroll Taxes - Maint.	5,000
State Retirement - Maint.	9,200
Workers Comp - Maint.	2,300
Group Med/Life Insurance - Maint.	19,800
TOTAL MAINTENANCE EXPENDITURES	404,635

П

#### **DETAILED PROPOSED BUDGET**

FELLSMERE WATER CONTROL DISTRICT FISCAL YEAR 2023/2024 OCTOBER 1, 2023 - SEPTEMBER 30, 2024

	FISCAL YEAR	F	ISCAL YEAR	FISCAL YEAR	
	2021/2022		2022/2023	2023/2024	
REVENUES	ACTUAL		BUDGET	BUDGET	COMMENTS
Tax Revenue	629,09	94	600,462		Expenditures Less Interest & Carryover/.94
Revenue Other	70,74		2,055	0	
nterest Income	1,8	_	9,208	1.800	Interest Projected At \$150.00 Per Month
TOTAL REVENUES	\$ 701,65		611,725	\$ 602,262	The section of the se
	Ţ 101,00	J 4	011,120	<del>V</del> 002,202	
ADMINISTRATIVE EXPENDITURES					
Contingency	7,93	35	98,373	0	Moved to Ditch Maintenance
Salaries and Wages	85,45	57	0	0	To Be Removed
Payroll Taxes - Admin	9,2		0	0	To Be Removed
State Retirement - Admin	11,78	_	0	0	To Be Removed
Norkers Comp - Admin	1,19	_	0	0	To Be Removed
Group Med/Life Insurance - Admin	35,62	_	0		To Be Removed
egal and Professional	82,47		66,429		Decrease
Management Fees	19,66		0		As Per Agreement
Audit Fees	3,89		0		Need To Advertise For 2022/2023 Audit
Engineering	15,35	_	0		Increase
Website Management	2,19		0		Increase
Office Supplies	13,78		6,859	-,	Decrease
Miscellaneous	46		0,039	· · · · · · · · · · · · · · · · · · ·	No Change From 2022/2023 Budget
Postage		0	0		Increase
nsurance - Admin	12,44	-	10,186		Increase
Fransportation - Admin	9,92	_	10,000		Decrease
Sundry	2,5	_	7,350		To Be Removed
		00	425		To Be Removed
Licenses/Permits					
Memberships	3,69	66	2,790		No Change From 2022/2023 Budget Increase
Legal Advertising	7,20		446		
Maintenance Buildings & Grounds  Jtilities		_	10,157		Security Alarm/Pest Control/Landscape Maint FPL/Water
	11,15	_	2,336		Phones/Internet/Firewall/Mobile(1)
Telephone	4,64		7,485		` '
Payroll Processing Fee	75	_	0		To Be Removed
Payroll Expenses	12,65	_	0		To Be Removed
Property Taxes	80		802		Increase
Property Appraiser Fees		0	1,800		Moved to Annual Assessment Roll
Annual Assesment Roll		0	0		Moved from Property Appraiser Fee
Reserve	055.0	0	0	2,160	
TOTAL ADMINISTRATIVE EXPENDITURES	355,38	39	225,438	161,600	
TOTAL MAINTENANCE EXPENDITURES	319,9	11	386,287	404,635	
TOTAL MAINTENANCE EXTENDITORES	313,3		300,207	+0+,033	
TOTAL EXPENDITURES	\$ 675,30	0 \$	611,725	\$ 566,235	
BALANCE	\$ 26,35	0 \$	-	\$ 36,027	
Tax Collector Fee	(1,80	0)	0	(12,009)	Two Percent Of Total Assessment Roll
Discounts For Early Payments		0	0	(24,018)	Four Percent Of Total Assessment Roll
EXCESS/ (SHORTFALL)	\$ 24,55	n ¢	-	\$ -	
-AOLOGI (SHORTFALL)	φ 24,33	ψ	-	Ψ -	
		0	0		Carryover Balance From Prior Years
Carryover From Prior Year		U	U		Carryover Dalarice From Frior Fears
Carryover From Prior Year		U	0		Carryover Balance From Frior Fears

#### **DETAILED PROPOSED MAINTENANCE BUDGET**

FELLSMERE WATER CONTROL DISTRICT FISCAL YEAR 2023/2024 OCTOBER 1, 2023 - SEPTEMBER 30, 2024

	FISCAL YEAR	FISCAL YEAR	FISCAL YEAR	
	2021/2022	2022/2023	2023/2024	
	ACTUAL	BUDGET	BUDGET	COMMENTS
MAINTENANCE EXPENDITURES				
Contract Services				
Aerial Spraying	61,853	36,900	45,000	Single Treatment Estimate
Contract/Mechanical - Lease	64,776	189,824	61,000	Estimate for New Lease
Canal/Ditch Spraying	33,692	0	94,000	Two Times Per Year Estimate
Canal/Ditch Mowing		0	37,600	Two Times Per Year Estimate
Water Testing	1,748	1,800	2,200	Increase
Chemical Control				
Equipment R & M/Supplies	2	1,286	0	To Be Removed/Included in Contract Services
Gas & Oil - Chemical	3,943	2,275	0	To Be Removed/Included in Contract Services
Insurance	0	969	0	To Be Removed/Included in Contract Services
Chemicals Used				
Rodeo	4,087	35,730	0	To Be Removed/Included in Contract Services
Invert Blend	1,545	4,132	0	To Be Removed/Included in Contract Services
Chemicals Miscellaneous	39,991	3,127	0	To Be Removed/Included in Contract Services
Ditch Maintenance				
Equipment R & M	27,976	1,072	1,000	Decrease
Supplies/Services	7,146	5,000	2,500	Decrease
Gas & Oil - Maint.	3,700	4,500	4,500	No Change From 2022/2023 Budget
Insurance - Maint.	3,124	2,187	0	To Be Removed
Transportation - Maint.	8,074	7,028	5,000	Decrease
Contingency			58,675	Moved from Administration
Ditch Maintenance-Personnel				
Labor/Equipment Operations	14,430	52,879	56,860	CPI Adjustment (3% of Actual)
Payroll Taxes - Maint.	1,255	5,000	5,000	No Change From 2022/2023 Budget
State Retirement - Maint.	7,303	9,200	9,200	No Change From 2022/2023 Budget
Workers Comp - Maint.	1,025	1,728	2,300	Increase
Group Med/Life Insurance - Maint.	34,241	21,650	19,800	Decrease - Health Plan Change
TOTAL MAINTENANCE EXPENDITURES	319,911	386,287	404,635	

# Fellsmere Water Control District Assessment Comparison

V

Fiscal Year 2022/2023

#### Fiscal Year 2023/2024

#### Assessment\*

Area	Asse	essment	Acres	Total	
West	\$	12.50	10,857.25	\$	135,715.63
East	\$	29.00	16,025.75	\$	464,746.75
Total	_			\$	600.462.38

#### Projected Assessment\*

Assessment		Assessment Acres		Total
\$	12.50	10,857.25	\$	135,715.63
\$	29.00 16,025.75		\$	464,746.75
			\$	600,462.38

#### \* Assessments Include the Following:

- 4% Discount for Early Payments
- 1% County Tax Collector Fee
- 1% County Property Appraiser Fee

#### Community Information:

Total	26,883.00
East Acres	16,025.75
West Acres	10,857.25

5/4/2023 1:27 PM

#### **RESOLUTION 2023-03**

A RESOLUTION OF THE BOARD OF SUPERVISORS OF THE FELLSMERE WATER CONTROL DISTRICT LEVYING NON-AD VALOREM ASSESSMENTS FOR THE FELLSMERE WATER CONTROL DISTRICT FOR THE FISCAL YEAR BEGINNING OCTOBER 1, 2023, AND ENDING SEPTEMBER 30, 2024.

**WHEREAS,** the Fellsmere Water Control District (the "District") is a local unit of special-purpose government created and existing pursuant to Chapter 298, Florida Statutes, being situated entirely within Indian River County, Florida; and

**WHEREAS,** within the District certain costs of administration, operation, repairs and maintenance are being incurred; and

	WHE	<b>REAS</b> , the	Board of Sup	ervisor	s of Distri	ct No. 1	("Boa	rd") fii	nds that the	total
General	Fund	Operations	Assessments	for the	e District	during	Fiscal	Year	2023/2024	will
amount	to \$			;	and					

**WHEREAS**, the Board finds that the costs of administration, operation, repairs and maintenance provide special and peculiar benefit to parcels within the District; and

**WHEREAS,** the Board finds that the assessments on the affected parcels of property to pay for the special and peculiar benefits is fairly and reasonably apportioned, in proportion to the benefits received;

## NOW, THEREFORE BE IT RESOLVED BY THE BOARD OF SUPERVISORS OF FELLSMERE WATER CONTROL DISTRICT:

**SECTION 1.** There is hereby levied for the fiscal year of 2023-2024, a Non-Ad Valorem Assessment of the rate of \$12.50 per acre against all land in the Fellsmere Water Control District located westerly of Lateral U and County Road 512 and a Non Ad Valorem Assessment of the rate of \$29.00 per acre on all lands located easterly of Lateral U in order to maintain and preserve the ditches, drains and drainage works of this District and to repair and restore the same whenever needed, as well as, for the purpose of defraying the current expenses of this District. The said Non-Ad Valorem shall be equal and uniform in amount upon each acre of land assessed separately westerly of Lateral U/ County Road 512 and separately east of Lateral U/ County Road 512 and the minimum Non-Ad Valorem Assessment shall be not less than a one-acre rate established. The minimum Non-Ad Valorem assessment shall apply to any one parcel separately assessed.

**SECTION 2.** The collection and enforcement of the aforesaid assessments on parcels shall be by the Tax Collector serving as agent of the State of Florida in Indian River County (Tax Collector) and shall be at the same time and in like manner as ad valorem taxes and subject to all ad valorem tax collection and enforcement procedures which attend the use of the official annual tax notice under Section 290.021 Florida Statutes.

**SECTION 3.** The said assessment levies on assessable lands within the District to be levied upon, are hereby certified to the Indian River County Property Appraiser, to be extended on the Indian River County Tax Roll and shall be collected by the Tax Collector in the same manner and time as Indian River County taxes. The proceeds therefrom shall be paid to the District.

**SECTION 4.** Be it further resolved, a copy of this Resolution shall be transmitted to the proper officials so that its purpose and effect may be carried out in accordance with the law.

PASSED AND ADOPTED this 11th day of May, 2023.

ATTEST:	FELLSMERE WATER CONTROL DISTRICT
Secretary/Assistant Secretary	President/Vice-President

#### EXHIBIT "A"

#### MAINTENANCE ASSESSMENT ROLL

# Fellsmere Water Control District

# Financial Report For April 2023

#### FELLSMERE WATER CONTROL DISTRICT MONTHLY FINANCIAL REPORT **APRIL 2023**

	Annual Budget	Actual	Year To Date Actual
REVENUES	10/1/22 - 9/30/23	Apr-23	10/1/22 - 4/30/23
Tax Revenue	600,46		
Revenue Other	2,05		
Interest Income	9,20		
Total Revenues	\$ 611,725	\$ 13,800	\$ 616,950
EXPENDITURES			
Contract Services			
Aerial Spraying	36,90	0	0
Contract/Mechanical	189,82		59,605
Canal/Ditch Spraying		0	
Water Testing	1,80	0 0	525
Chemical Control			
Equipment R & M/Supplies - Chemical Control	1,28	6 0	0
Gas & Oil - Chemical Control	2,27		2,659
Insurance - Chemical Control	96	9 0	0
Chemicals Used			
Rodeo	35,73	0	0
Invert Blend	4,13		0
Chemicals Miscellaneous	3,12	7 0	0
Ditch Maintenance			
Labor/Equipment Operations - Ditch Maintenance	52,87	9 4,246	29,725
Payroll Taxes - Ditch Maintenance	5,00		2,274
State Retirement - Ditch Maintenance	9,20		5,384
Workers Comp - Ditch Maintenance	1,72		0
Group Med/Life Insurance - Ditch Maintenance	21,65		12,896
Equipment R & M - Ditch Maintenance	1,07	2 0	19,612
Supplies/Services - Ditch Maintenance	5,00		0
Gas & Oil - Ditch Maintenance	4,50		
Insurance - Ditch Maintenance	2,18		1,387
Transportation - Ditch Maintenance	7,02	8 733	2,108
<u>Administrative</u>			
Contingency	98,37	3 0	0
Legal and Professional	66,42	9 0	1,607
Management Fees		0 6,000	42,000
Legal		0 0	0
Audit Fees		0 0	
Engineering		0	23,199
Website Management		0 250	1,750
Office Supplies	6,85		1,207
Miscellaneous - General Admin		0 191	1,411
Postage		0 75	141
Insurance - General Admin	10,18	6 0	16,123
Transportation - General Admin	10,00		
Sundry	7,35		0
Licenses/Permits	42		175
Memberships	2,79		1,500
Legal Advertising	44		539
Maintenance Buildings and Grounds	10,15		1,100
Utilities	2,33		1,956
Telephone	7,48		3,416
Property Taxes Property Appraiser Fees	1,80		
Payroll Processing Fee		0 134	1,800 933
Bank Service Charges		0 0	11
Total Expenditures	\$ 611,725	5 \$ 16,972	
		·	·
EXCESS/ (SHORTFALL)	\$	- \$ (3,172)	\$ 362,244
Bond Payments	(	0	0
Palanea	e	6 (0.470)	
Balance	\$	- \$ (3,172)	\$ 362,244
Tax Collector Fee		0	(1,500)
Discounts For Early Payments			
		(12)	(21,330)
NET EXCESS/ (SHORTFALL)	\$	- \$ (3,184)	\$ 338,814
Pouls Polarice Ac 06 4/20/02	¢ 4 500 227 65	_	

Bank Balance As Of 4/30/23	\$	1,598,327.65
Accounts Payable As Of 4/30/23	\$	7,822.44
Accounts Receivable As Of 4/30/23	\$	-
Designated For Contingency As Of 4/30/23	\$	300,000.00
Other Assets As Of 4/30/23	\$	-
Available Funds As Of 4/30/23	S	1,290,505,21

Note: Deferred Inflow Pension As Of 9/30/22: \$106,570 - Deferred Outflow Pension As Of 9/30/22: \$53,137

	Date	Num	Name	Memo	Amount
Expenditures					
4000 Contract Services					
4003 Contract/Mechanical					
	10/14/2022	33056853	Caterpillar Financial Services Corporatio	wheeled hydraulic excavator payment	53,621.35
	12/15/2022	33677118	Caterpillar Financial Services Corporatio	wheeled hydraulic excavator payment	5,983.73
Total 4003 Contract/Mechanical					59,605.08
4004 Canal, Ditch Spraying					
	10/19/2022	16401	A Quality Bushog Services Inc	right of way mowing and hedge clearing	18,800.00
Total 4004 Canal, Ditch Spraying					18,800.00
4005 Water Testing					
	03/02/2023	2335535219	Pace Analytical Services LLC	water sample 2/8/23	525.40
Total 4005 Water Testing					525.40
Total 4000 Contract Services					78,930.48
4030 Chemical Control					
4033 Gas & Oil					
	10/06/2022	1604923	Como Oil	fuel	2,658.78
Total 4033 Gas & Oil					2,658.78
Total 4030 Chemical Control					2,658.78
4100 Ditch Maintenance					
4111 Labor-Equip Oper					
	10/17/2022	PR 10/21/22		Payroll 10/1/22 - 10/14/22 - salaries	2,061.38
	11/01/2022	PR 11/04/22		Payroll 11/4/2022 10/17/22 - 10/30/22 - salaries	2,061.38
	11/15/2022	PR 11/04/22		Payroll 11/18/2022 10/31/22 - 11/11/22 - salaries	2,061.38
	11/29/2022	PR 12/02/22		Payroll 12/02/2022 11/12/22 - 11/25/22 - salaries	2,061.38
	12/12/2022	PR 12/16/22		Payroll 12/16/2022 11/26/22 - 12/09/22 - salaries	2,061.38
	12/28/2022	PR 12/30/22		Payroll 12/30/2022 12/10/22 - 12/23/22 - salaries	2,061.38
	01/10/2023	PR 12/30/22		Payroll 12/30/2022 12/10/22 - 12/23/22 - salaries	2,061.38
	01/24/2023	PR 01-27-23		Payroll 01/27/23 01/09/23 -01/22/23 - salaries	2,061.38
	02/06/2023	PR 02/10/23		Payroll 02/10/23 01/23/23 -02/05/23 - salaries	2,061.38
	02/22/2023	PR 02/24/23		Payroll 02/24/23 02/05/23 -02/18/23 - salaries	2,061.38
	03/06/2023	PR 03/10/23		Payroll 02/24/23 02/05/23 -02/18/23 - salaries	2,061.38
	03/20/2023	PR 03/24/23		Payroll 03/24/23 03/04/23 -03/17/23 - salaries	2,803.46
	04/03/2023	PR 04/05/23		Payroll 04/05/23 03/18/23 -03/31/23 - salaries	2,123.22
	04/18/2023	PR 04/21/23		Payroll 04/21/23 04/01/23 -04/14/23 - salaries	2,123.22
Total 4111 Labor-Equip Oper					29,725.08
4121 Payroll Taxes					
	10/17/2022	PR 10/21/22		Payroll 10/1/22 - 10/14/22 - ER SS&MED liab	157.70
	11/01/2022	PR 11/04/22		Payroll 11/4/2022 10/17/22 - 10/30/22 - ER SS&MED liab	157.69
	11/15/2022	PR 11/04/22		Payroll 11/18/2022 10/31/22 - 11/11/22 - ER SS&MED liab	157.70
	11/29/2022	PR 12/02/22		Payroll 12/02/2022 11/12/22 - 11/25/22 - ER SS&MED liab	157.69
	12/12/2022	PR 12/16/22		Payroll 12/16/2022 11/26/22 - 12/09/22 - ER SS&MED liab	157.70
	12/28/2022	PR 12/30/22		Payroll 12/30/2022 12/10/22 - 12/23/22 - ER SS&MED liab	157.69
	01/10/2023	PR 12/30/22		Payroll 12/30/2022 12/10/22 - 12/23/22 - ER SS&MED liab	157.70

	Date	Num	Name	Memo Memo	Amount
	01/24/2023	PR 01-27-23		Payroll 01/27/23 01/09/23 -01/22/23 - ER SS&MED liab	157.69
	02/06/2023	PR 02/10/23		Payroll 02/10/23 01/23/23 -02/05/23 - ER SS&MED liab	157.70
	02/22/2023	PR 02/24/23		Payroll 02/24/23 02/05/23 -02/18/23 - ER SS&MED liab	157.69
	03/06/2023	PR 03/10/23		Payroll 02/24/23 02/05/23 -02/18/23 - ER SS&MED liab	157.70
	03/20/2023	PR 03/24/23		Payroll 03/24/23 03/04/23 -03/17/23 - ER SS&MED liab	214.46
	04/03/2023	PR 04/05/23		Payroll 04/05/23 03/18/23 -03/31/23 - ER SS&MED liab	162.43
	04/18/2023	PR 04/21/23		Payroll 04/21/23 04/01/23 -04/14/23 - ER SS&MED liab	162.43
	04/18/2023	PR 04/21/23		Payroll 04/21/23 04/01/23 -04/14/23 - EE FED WH liab	0.00
Total 4121 Payroll Taxes					2,273.97
4122 State Retirement					
	10/17/2022	PR 10/21/22		Payroll 10/1/22 - 10/14/22 - FRS ER expense	245.51
	10/18/2022		FL Div Retirement	October retirement contribution	614.70
	11/01/2022	PR 11/04/22		Payroll 11/4/2022 10/17/22 - 10/30/22 - FRS ER expense	245.51
	11/15/2022	PR 11/04/22		Payroll 11/18/2022 10/31/22 - 11/11/22 - FRS ER expense	245.51
	11/18/2022		FL Div Retirement	November retirement contribution	614.70
	11/29/2022	PR 12/02/22		Payroll 12/02/2022 11/12/22 - 11/25/22 - FRS ER expense	245.51
	12/12/2022	PR 12/16/22		Payroll 12/16/2022 11/26/22 - 12/09/22 - FRS ER expense	245.51
	12/28/2022	PR 12/30/22		Payroll 12/30/2022 12/10/22 - 12/23/22 - FRS ER expense	245.51
	01/10/2023	PR 12/30/22		Payroll 12/30/2022 12/10/22 - 12/23/22 - FRS ER expense	245.51
	01/24/2023	PR 01-27-23		Payroll 01/27/23 01/09/23 -01/22/23 - FRS ER expense	245.51
	02/06/2023	PR 02/10/23		Payroll 02/10/23 01/23/23 -02/05/23 - FRS ER expense	245.51
	02/22/2023		FL Div Retirement	February retirement contribution	614.70
	02/22/2023	PR 02/24/23		Payroll 02/24/23 02/05/23 -02/18/23 - FRS ER expense	245.51
	03/06/2023	PR 03/10/23		Payroll 02/24/23 02/05/23 -02/18/23 - FRS ER expense	245.51
	03/20/2023	PR 03/24/23		Payroll 03/24/23 03/04/23 -03/17/23 - FRS ER expense	333.89
	04/03/2023	PR 04/05/23		Payroll 04/05/23 03/18/23 -03/31/23 - FRS ER expense	252.88
	04/18/2023	PR 04/21/23		Payroll 04/21/23 04/01/23 -04/14/23 - FRS ER expense	252.88
Total 4122 State Retirement					5,384.36
4124 Group Med, Life Ins.					
	10/01/2022		Blue Cross Blue Shield	health insurance October	1,859.08
	10/06/2022		aflac		52.32
	10/17/2022	PR 10/21/22		Payroll 10/1/22 - 10/14/22- health insurance	-28.95
	11/01/2022	PR 11/04/22		Payroll 11/4/2022 10/17/22 - 10/30/22- health insurance	-28.95
	11/01/2022		Blue Cross Blue Shield	health insurance November	1,859.08
	11/04/2022		aflac		78.48
	11/15/2022	PR 11/04/22		Payroll 11/18/2022 10/31/22 - 11/11/22- health insurance	-28.95
	11/29/2022	PR 12/02/22		Payroll 12/02/2022 11/12/22 - 11/25/22- health insurance	-28.95
	12/01/2022		Blue Cross Blue Shield	health insurance December	1,859.08
	12/07/2022		aflac	AFLAC December 2022	52.32
	12/12/2022	PR 12/16/22		Payroll 12/16/2022 11/26/22 - 12/09/22- health insurance	-28.95
	12/28/2022	PR 12/30/22		Payroll 12/30/2022 12/10/22 - 12/23/22- health insurance	-28.95
	01/01/2023		Blue Cross Blue Shield	health insurance January	1,859.08
	01/05/2023		aflac	AFLAC January 2023	52.32
	01/10/2023	PR 12/30/22		Payroll 12/30/2022 12/10/22 - 12/23/22- health insurance	-28.95
				•	

	Date	Num	Name	Memo	Amount
	01/24/2023	PR 01-27-23		Payroll 01/27/23 01/09/23 -01/22/23- health insurance	-28.95
	02/03/2023		aflac	AFLAC February 2023	52.32
	02/03/2023		Blue Cross Blue Shield	health insurance February	1,859.08
	02/06/2023	PR 02/10/23		Payroll 02/10/23 01/23/23 -02/05/23- health insurance	-28.95
	02/22/2023	PR 02/24/23		Payroll 02/24/23 02/05/23 -02/18/23- health insurance	-28.95
	03/01/2023		Blue Cross Blue Shield	health insurance March	1,859.08
	03/06/2023	PR 03/10/23		Payroll 02/24/23 02/05/23 -02/18/23- health insurance	-28.95
	03/20/2023	PR 03/24/23		Payroll 03/24/23 03/04/23 -03/17/23- health insurance	-28.95
	04/01/2023		Blue Cross Blue Shield	health insurance April	1,859.08
	04/03/2023	PR 04/05/23		Payroll 04/05/23 03/18/23 -03/31/23- health insurance	-28.95
	04/18/2023	PR 04/21/23		Payroll 04/21/23 04/01/23 -04/14/23 - health insurance	-28.95
Total 4124 Group Med, Life Ins.					12,896.02
4131 Equipment R & M					
	10/05/2022	E101G0021810	Kelly Tractor	wheeled excavator 9/14-10/11	10,414.00
	10/27/2022	E101G0021915	Kelly Tractor	rental return transport	1,200.00
	12/01/2022	SV1485815	Kelly Tractor	repair wiring harness	5,379.23
	12/23/2022	SV1487974	Kelly Tractor	trouble shoot grease lines	2,147.03
	01/12/2023	17PC8395369	Ring Power	parts	165.08
	01/26/2023	SV1491129	Kelly Tractor	trouble shoot hydraulic hoses/lines	306.89
Total 4131 Equipment R & M					19,612.23
4136 Insurance					
	04/15/2023	648550	Guardian	vision, life, and dental 4/15/23 - 4/14/23	1,386.86
Total 4136 Insurance					1,386.86
4137 Transportation					
	10/31/2022	Oct-2022	Rob Vereen (reimbursement)	mileage for October 560.6 miles @ \$0.625	350.38
	11/30/2022	11-22	Rob Vereen (reimbursement)	mileage for November 2022 275 miles @ \$0.625	171.88
	12/22/2022	12-22	Rob Vereen (reimbursement)	mileage for December 2022 233 miles @ \$0.625	145.63
	01/31/2023	January 2023	Rob Vereen (reimbursement)	mileage for January 2023 558.8 miles @ \$0.655	366.01
	02/28/2023	Feb-23	Rob Vereen (reimbursement)	mileage for February 2023 520 miles @ \$0.655	340.60
	04/03/2023	Mar 2023	Rob Vereen (reimbursement)	mileage for March 2023 558.8 miles @ \$0.655	366.01
	04/30/2023	April 2023	Rob Vereen (reimbursement)	mileage for April 2023 560.6 miles @ \$0.655	367.19
Total 4137 Transportation					2,107.70
Total 4100 Ditch Maintenance					73,386.22
5000 · General Admin					
5018 · Bank Service Charges					
	10/31/2022			Service Charge	2.00
	11/30/2022			Service Charge	2.00
	12/31/2022			Service Charge	2.00
	01/31/2023			Service Charge	2.00
	02/28/2023			Service Charge	3.00
Total 5018 · Bank Service Charges					11.00
5079 · Postage	0410415	0000 0004	0 11811110	E 15V B 1 2000	0
	01/31/2023	2023-0081	Special District Services	FedEX - December 2022	62.80

	Date	Num	Name	Memo	Amount
	02/28/2023	2023-0189	Special District Services	postage - January 2023	2.94
	03/31/2023	2023-0298	Special District Services	postage - February 2023	0.60
	04/30/2023	2023-0405	Special District Services	FedEx - March 2023	74.69
Total 5079 · Postage					141.03
5003 · Miscellaneous					
	10/31/2022	2022-1680	Special District Services	travel September 2022	134.38
	11/30/2022	2022-1784	Special District Services	travel October 2022	175.00
	12/31/2022	2022-1994	Special District Services	travel November 2022	25.63
	01/31/2023	2023-0081	Special District Services	Travel - December 2022	170.00
	02/28/2023	2023-0189	Special District Services	travel - January 2023	91.70
	03/15/2023	4339 9300 1490 3647	Bank of America	February 2023	549.00
	03/31/2023	2023-0298	Special District Services	conference calls February 2023	27.99
	03/31/2023	2023-0298	Special District Services	travel - February 2023	45.85
	04/30/2023	2023-0405	Special District Services	travel - March 2023	191.26
Total 5003 · Miscellaneous					1,410.81
5002 · Website management					
	10/31/2022	2022-1680	Special District Services	website fee October 2022	250.00
	11/30/2022	2022-1784	Special District Services	website fee November 2022	250.00
	12/31/2022	2022-1994	Special District Services	website fee December 2022	250.00
	01/31/2023	2023-0081	Special District Services	website fee January 2023	250.00
	02/28/2023	2023-0189	Special District Services	website fee January 2023	250.00
	03/31/2023	2023-0298	Special District Services	website fee February 2023	250.00
	04/30/2023	2023-0405	Special District Services	website management April 2023	250.00
Total 5002 · Website management					1,750.00
5091 · Payroll processing fee					
	10/17/2022	PR 10/21/22		Payroll 10/1/22 - 10/14/22 - payroll fee	66.65
	11/01/2022	PR 11/04/22		Payroll 11/4/2022 10/17/22 - 10/30/22 - payroll fee	66.65
	11/15/2022	PR 11/04/22		Payroll 11/18/2022 10/31/22 - 11/11/22 - payroll fee	66.65
	11/29/2022	PR 12/02/22		Payroll 12/02/2022 11/12/22 - 11/25/22 - payroll fee	66.65
	12/12/2022	PR 12/16/22		Payroll 12/16/2022 11/26/22 - 12/09/22 - payroll fee	66.65
	12/28/2022	PR 12/30/22		Payroll 12/30/2022 12/10/22 - 12/23/22 - payroll fee	66.65
	01/10/2023	PR 12/30/22		Payroll 12/30/2022 12/10/22 - 12/23/22 - payroll fee	66.65
	01/24/2023	PR 01-27-23		Payroll 01/27/23 01/09/23 -01/22/23 - payroll fee	66.65
	02/06/2023	PR 02/10/23 PR 02/24/23		Payroll 02/10/23 01/23/23 -02/05/23 - payroll fee	66.65
	02/22/2023	PR 02/24/23 PR 03/10/23		Payroll 02/24/23 02/05/23 -02/18/23 - payroll fee	66.65 66.65
	03/00/2023	PR 03/24/23		Payroll 02/24/23 02/05/23 -02/18/23 - payroll fee	66.65
	03/20/2023	PR 03/24/23 PR 04/05/23		Payroll 03/24/23 03/04/23 -03/17/23 - payroll fee Payroll 04/05/23 03/18/23 -03/31/23 - payroll fee	66.65
	04/03/2023	PR 04/21/23		Payroll 04/03/23 03/16/23 -03/31/23 - payroll fee	66.65
Total 5091 · Payroll processing fee	04/10/2020	111 04/21/20		1 ayılon 04/21/20 04/01/20 -04/14/20 - paylon loc	933.10
5017 · Management Fee					503.10
oo management ree	10/31/2022	2022-1680	Special District Services	October 2022 management fee	6,000.00
	11/30/2022	2022-1000	Special District Services	November 2022 management fee	6,000.00
	12/31/2022	2022-1704	Special District Services	December 2022 management fee	6,000.00
				real for the control of the co	0,000.00

	Date	Num	Name	Memo	Amount
	01/31/2023	2023-0081	Special District Services	January 2023 management fee	6,000.00
	02/28/2023	2023-0189	Special District Services	February 2023 management fee	6,000.00
	03/31/2023	2023-0298	Special District Services	March 2023 management fee	6,000.00
	04/30/2023	2023-0405	Special District Services	April 2023 management fee	6,000.00
Total 5017 · Management Fee					42,000.00
5015 · Engineeering					
	11/14/2022	9009-300	Carter Associates, Inc	October 2022	4,775.00
	11/30/2022	9009-301	Carter Associates, Inc	November 2022	2,357.50
	12/31/2022	9009-302	Carter Associates, Inc	December 2022	4,768.13
	01/31/2023	9009-303	Carter Associates, Inc	January 2023	3,148.75
	02/28/2023	9009-304	Carter Associates, Inc	February 2023	1,646.25
	03/31/2023	9009-305	Carter Associates, Inc	March 2023	6,503.88
Total 5015 · Engineeering					23,199.51
5013 · Legal & Professional					
	02/28/2023	3196586	Kutak Rock	February 2023	867.50
	03/31/2023	3209855	Kutak Rock	March 2023	739.50
Total 5013 · Legal & Professional					1,607.00
5014 · Insurance					
	10/01/2022	16805	Egis Insurance Advisors	policy WC100122939 10/1/22 - 10/1/23	2,220.32
	10/01/2022	16959	Egis Insurance Advisors	policy 100122939 10/1/22 - 10/1/23	13,245.00
	10/11/2022	17484	Egis Insurance Advisors	policy 012896090 11/14/22 - 11/14/23 Storage tank liability	566.10
	12/20/2022	65137	Preferred Gov Insurance Trust	workers comp audit 21/22	92.00
Total 5014 · Insurance					16,123.42
5053 · Prop Appraiser Fees					
	10/01/2022	6 2022	Indian River County Property Appraiser	property appraiser fees	1,800.00
Total 5053 · Prop Appraiser Fees					1,800.00
5074 · Property Taxes					
	12/01/2022	31-37-00-00009-0001-	IRC Tax Collector	property tax	546.47
	12/01/2022	31-37-00-00009-0010-	IRC Tax Collector	property tax	201.28
	12/01/2022	31-37-00-00004-0020-	IRC Tax Collector	property tax	114.85
Total 5074 · Property Taxes					862.60
5076 · Licenses, Permits					
	10/03/2022	85969	Dept of Economic Opportunity	Special District fee 2022/2023	175.00
Total 5076 · Licenses, Permits					175.00
5077 · Memberships					
	12/19/2022	489	FASD	FASD memebership	1,500.00
Total 5077 · Memberships					1,500.00
5078 · Advertising					
	10/01/2022	0005044206	Treasure Coast Newspaper	FY 22/23 Mtg Schedule	155.61
	11/30/2022	0005126124	Treasure Coast Newspaper	Notice of Special Board Mtg	131.67
	01/03/2023	0005310848	Treasure Coast Newspaper	Notice of Reg Board Mtg	126.54
	02/27/2023	0005388005	Treasure Coast Newspaper	Notice of Reg Board Mtg	124.83
Total 5078 · Advertising					538.65

	Date	Num	Name	Memo	Amount
5082 · Maint Bldg & Grounds					
	10/01/2022	10/01/2022	Herrera Lawn Care	monthly lawn care	140.00
	11/01/2022	11/01/2022	Herrera Lawn Care	monthly lawn care	140.00
	11/22/2022	49408837	Stark Exterminators	interior and exterior service	40.00
	12/01/2022	12/01/2022	Herrera Lawn Care	monthly lawn care December 2022	140.00
	01/01/2023	01/01/2023	Herrera Lawn Care	monthly lawn care January 2023	140.00
	01/18/2023	50074828	Stark Exterminators	interior and exterior service	40.00
	02/01/2023	02/01/2023	Herrera Lawn Care	monthly lawn care February 2023	140.00
	03/01/2023	03/01/2023	Herrera Lawn Care	monthly lawn care March 2023	140.00
	03/17/2023	50813432	Stark Exterminators	interior and exterior service	40.00
	04/01/2023	04/01/2023	Herrera Lawn Care	monthly lawn care April 2023	140.00
Total 5082 · Maint Bldg & Grounds					1,100.00
5083 · Utilities					
	10/06/2022	85682-24037 1022	FPL	85682-24037 9/7/22-10/6/22	191.38
	11/04/2022	85682-24037 1122	FPL	85682-24037 10/6/22-11/4/22	177.18
	11/30/2022	9204519517	City of Fellsmere	water usage and stormwater fee	26.90
	12/06/2022	85682-24037	FPL	85682-24037 11/4/22 - 12/6/22	176.32
	12/29/2022	9204519517	City of Fellsmere	water usage and stormwater fee	49.78
	01/06/2023	85682-24037	FPL	85682-24037 12/6/22 - 01/06/23	160.35
	01/30/2023	9204519517	City of Fellsmere	water usage and stormwater fee	7.34
	02/06/2023	85682-24037	FPL	85682-24037 01/06/23 - 02/06/23	168.87
	02/24/2023	9204519517	City of Fellsmere	water usage and stormwater fee	30.22
	03/07/2023	85682-24037 0323	FPL	85682-24037 02/06/23 - 03/07/23	162.43
	03/21/2023	326232638	AT & T	account # 326232638	186.18
	03/28/2023	9204519517	City of Fellsmere	water usage and stormwater fee	15.54
	04/06/2023	85682-24037 0423	FPL	85682-24037 03/07/23 - 04/06/23	194.15
	04/07/2023	4506418709	AT&T (831-001-2595 734)	AT&T business services	172.48
	04/10/2023	287326384239X0418202	AT&T (287326384239)	wireless 04/04/23 - 04/10/23	130.34
	04/21/2023	326232638	AT & T	account # 326232638	106.29
Total 5083 · Utilities					1,955.75
5086 · Telephone	40/40/0000		ATOT (004 000 0040 040)		
	10/19/2022	831-000-9619 913	AT&T (831-000-9619 913)	acct# 831-000-9619 913 (9/19/22 - 10/18/22)	484.41
	11/19/2022	6605105708	AT&T (831-000-9619 913)	acct# 831-000-9619 913 (10/19/22 - 11/18/22)	484.11 8.95
	11/19/2022 12/19/2022	7081925702 4775875706	AT&T (831-000-9619 920)	11/19/22 - 12/18/22 acc# 831-000-9619 913 (11/19/22 - 12/18/22)	8.95 484.11
	12/19/2022	4785875704	AT&T (831-000-9619 913) AT&T (831-000-9619 920)	12/19/22 - 01/18/23	130.73
	01/19/2023	4856936708	AT&T (831-000-9619 920)	01/19/23 - 02/18/23	115.30
	01/19/2023	4846936700	AT&T (831-000-9619 920) AT&T (831-000-9619 913)	acct# 831-000-9619 913 (01/19/23 - 02/18/23)	486.77
	02/19/2023	1201396701	AT&T (831-000-9619 913)	acct# 831-000-9619 913 (01/19/23 - 02/16/23)	484.11
	02/19/2023	9509356708	AT&T (831-000-9619 913)	02/19/23 - 03/18/23	126.56
	03/19/2023	1135386703	AT&T (831-000-9619 920) AT&T (831-000-9619 913)	acct# 831-000-9619 913 (03/19/23 - 04/18/23)	484.11
	03/19/2023	4402647709	AT&T (831-000-9619 913)	03/19/23 - 04/18/23	126.56
Total 5086 · Telephone	33, 13,2323		(301 000 0010 020)	23. 13.20 O II TO/20	3,415.72
5090 · Office Supplies					3,413.72
ooso Onice Supplies					

Special District Services

Amazon Capital Services

Amazon Capital Services

Amazon Capital Services

Special District Services

Special District Services

Name

Date

03/31/2023

04/06/2023

04/14/2023

04/14/2023

04/30/2023

04/30/2023

1NVP-3YMC-3HRJ

1F6Y-GRMW-1KKF

17Y4-FPL1-4KD4

2023-0405

2023-0405

10/31/2022 2022-1680 Special District Services copies - September 2022 38.85 10/31/2022 2022-1680 Special District Services FedEx September 2022 31.40 10/31/2022 2022-1680 Special District Services meeting books - September 2022 24.00 10/31/2022 2022-1680 Special District Services charge back for USPS 53.24 11/30/2022 2022-1784 Special District Services copies - October 2022 4.35 11/30/2022 2022-1784 Special District Services FedEx October 2022 77.10 12/31/2022 2022-1994 Special District Services copies - November 2022 113.55 12/31/2022 2022-1994 Special District Services meeting books - November 2022 28.00 01/31/2023 2023-0081 Special District Services copies - December 2022 6.45 01/31/2023 2023-0081 Special District Services meeting books - December 2022 20.00 01/31/2023 2023-0081 Special District Services WD-40, office supplies, holiday gift card 165.65 02/28/2023 2023-0189 Special District Services copies - January 2023 4.95 02/28/2023 Special District Services office supplies January 2023 48.98

copies - February 2023

copies - March 2023

Meeting books March 2023

Otterbox Defender phone case

toner cartridge for Brother machine

24 pack of master locks keyed alike for gates

Total 5090 · Office Supplies
Total 5000 · General Admin
Total Expenditures

424.51

63.47

30.08

28.00

1,207.31 99,730.90

254 706 38

### FELLSMERE WATER CONTROL DISTRICT TAX COLLECTIONS 2022-2023

#	ID#	PAYMENT FROM	DATE	FOR		Fax Collect Receipts	terest ceived	Co	mmissions Paid		Discount	Net From Tax Collector \$600,462.00	D \$	O & M Assessment Income (Before Discounts & Fee) 6600,462.00	O & M Assessmen Income (After Discounts & Fee) \$600,462.00	&
												\$564,434.28	\$	5564,434.28	\$564,434.28	
1		Paid to Indian River County Prop Appraiser		Fees	_			\$	(1,800.00)			\$ (1,800.00)			\$ (1,800.	
2		Indian River County Tax Collector		NAV Taxes/Interest	\$	17,186.64	\$ 2.20	\$	(331.22)	_	(737.23)	16,120.39		17,188.84		
3		Indian River County Tax Collector		NAV Taxes	\$	25,967.33		\$	(418.78)	_	(1,035.89)	24,512.66		25,967.33		
4		Indian River County Tax Collector		NAV Taxes	\$	14,993.00				\$	(599.72)	14,393.28		14,993.00		
5		Indian River County Tax Collector		NAV Taxes	\$	100,514.00				\$	(4,020.57)	96,493.43		100,514.00		
6		Indian River County Tax Collector		NAV Taxes	\$	36,147.92				\$	(1,445.36)	34,702.56		36,147.92	\$ 34,702.	
7		Indian River County Tax Collector		NAV Taxes	\$	312,651.76		\$	(750.00)	\$	(12,443.28)	299,458.48		312,651.76		
8		Indian River County Tax Collector		NAV Taxes/Interest	\$	7,877.23	\$ 5.35			\$	(235.44)	7,647.14		7,882.58		
9	8	Indian River County Tax Collector		NAV Taxes	\$	6,834.04				\$	(204.58)	\$ 6,629.46	\$	6,834.04	\$ 6,629.	46
10	9	Indian River County Tax Collector	01/13/23	NAV Taxes/Interest	\$	4,747.84	\$ 29.65			\$	(121.33)	\$ 4,656.16	\$	4,777.49	\$ 4,656.	16
11		Indian River County Tax Collector		NAV Taxes	\$	7,414.23				\$	(149.64)	\$ 7,264.59		7,414.23		59
12	Int - 1	Indian River County Tax Collector	01/27/23	Interest			\$ 121.92					\$ 121.92	\$	121.92	\$ 121.	92
13		Indian River County Tax Collector	02/10/23	NAV Taxes	\$	30,675.87				\$	(612.48)	\$ 30,063.39	\$	30,675.87	\$ 30,063.	39
14	12	Indian River County Tax Collector	02/24/23	NAV Taxes	\$	7,552.25				\$	(153.35)	\$ 7,398.90	\$	7,552.25	\$ 7,398.	90
15	13	Indian River County Tax Collector	03/10/23	NAV Taxes	\$	6,293.00				\$	(62.93)	\$ 6,230.07	\$	6,293.00	\$ 6,230.	.07
16	14	Indian River County Tax Collector	03/24/23	NAV Taxes	\$	17,495.54				\$	(96.86)	\$ 17,398.68	\$	17,495.54	\$ 17,398.	.68
17	15	Indian River County Tax Collector	04/28/23	NAV Taxes	\$	13,250.49				\$	(11.60)	\$ 13,238.89	\$	13,250.49	\$ 13,238.	89
18	Int - 2	Indian River County Tax Collector	04/28/23	Interest			\$ 49.70					\$ 49.70	\$	49.70	\$ 49.	70
19												\$ -				
20												\$ -				$\exists$
21												\$ -				
22												\$ -		ĺ		$\exists$
					\$	609,601.14	\$ 208.82	\$	(3,300.00)	\$	(21,930.26)	\$ 584,579.70	\$	609,809.96	\$ 584,579.	70

609,601.14 208.82 \$ 584,579.70 (609,809.96) \$ (584,579.70) Note: \$600,462 is 2022/2023 Budgeted assessments before discounts and fees. \$564,434.28 is 2022/2023 Budgeted assessments after discounts and fees.



March 02, 2023

Frank Sakuma
Felllsmere WCD
10807 SW Tradition Square
Port Saint Lucie, FL 34987

RE: Project: Quarterly SW

Pace Project No.: 35777944

#### Dear Frank Sakuma:

Enclosed are the analytical results for sample(s) received by the laboratory on February 08, 2023. The results relate only to the samples included in this report. Results reported herein conform to the applicable TNI/NELAC Standards and the laboratory's Quality Manual, where applicable, unless otherwise noted in the body of the report.

The test results provided in this final report were generated by each of the following laboratories within the Pace Network:

- Pace Analytical Services Ormond Beach
- Pace Analytical Services South Florida

If you have any questions concerning this report, please feel free to contact me.

Sincerely,

David Hernandez

Paul Hernande

david.hernandez@pacelabs.com

(205)614-6630 Project Manager

Enclosures





#### **CERTIFICATIONS**

Project: Quarterly SW Pace Project No.: 35777944

**Pace Analytical Services Ormond Beach** 

8 East Tower Circle, Ormond Beach, FL 32174

Alaska DEC- CS/UST/LUST Alabama Certification #: 41320

Colorado Certification: FL NELAC Reciprocity

Connecticut Certification #: PH-0216

Delaware Certification: FL NELAC Reciprocity

Florida Certification #: E83079 Georgia Certification #: 955

Guam Certification: FL NELAC Reciprocity

Hawaii Certification: FL NELAC Reciprocity

Illinois Certification #: 200068

Indiana Certification: FL NELAC Reciprocity

Kansas Certification #: E-10383 Kentucky Certification #: 90050

Louisiana Certification #: FL NELAC Reciprocity

Louisiana Environmental Certificate #: 05007

Maine Certification #: FL01264 Maryland Certification: #346

Massachusetts Certification #: M-FL1264

Michigan Certification #: 9911

Mississippi Certification: FL NELAC Reciprocity

Missouri Certification #: 236 Montana Certification #: Cert 0074 Nebraska Certification: NE-OS-28-14 New Hampshire Certification #: 2958

New Jersey Certification #: FL022

New York Certification #: 11608 North Carolina Environmental Certificate #: 667

North Carolina Certification #: 12710 North Dakota Certification #: R-216

Ohio DEP 87780

Oklahoma Certification #: D9947
Pennsylvania Certification #: 68-00547
Puerto Rico Certification #: FL01264
South Carolina Certification: #96042001
Tennessee Certification #: TN02974
Texas Certification: FL NELAC Reciprocity

US Virgin Islands Certification: FL NELAC Reciprocity

Virginia Environmental Certification #: 460165

West Virginia Certification #: 9962C Wisconsin Certification #: 399079670

Wyoming (EPA Region 8): FL NELAC Reciprocity

Pace Analytical Services South Florida

3610 Park Central Blvd N, Pompano Beach, FL 33064

Florida Certification #: E86240



#### **SAMPLE SUMMARY**

Project: Quarterly SW Pace Project No.: 35777944

Lab ID	Sample ID	Matrix	Date Collected	Date Received	
35777944001	BRIDGE	Water	02/08/23 10:12	02/08/23 16:30	



#### **SAMPLE ANALYTE COUNT**

Project: Quarterly SW Pace Project No.: 35777944

Lab ID	Sample ID	Method	Analysts	Analytes Reported	Laboratory
35777944001	BRIDGE	EPA 6010	AME	1	PASI-O
		SM 9222D	AMG	1	PASI-O
		SM 2520B Modified	LTP	1	PASI-SF
		SM 2540D	RMB	1	PASI-O
		SM 5210B	MCD	1	PASI-O
		EPA 300.0	RMS	1	PASI-O
		EPA 350.1	RMB	1	PASI-O
		EPA 351.2	CLL	1	PASI-O
		EPA 353.2	MRC	3	PASI-O
		EPA 365.1	KW1	1	PASI-O
		EPA 365.4	CLL	1	PASI-O
		FLDEP SOP 10/03/83	RMB	2	PASI-O

PASI-O = Pace Analytical Services - Ormond Beach PASI-SF = Pace Analytical Services - South Florida



#### **ANALYTICAL RESULTS**

Project: Quarterly SW Pace Project No.: 35777944

Date: 03/02/2023 11:41 AM

Pace Project No.: 35777944									
Sample: BRIDGE	Lab ID:	35777944001	Collected	d: 02/08/23	10:12	Received: 02/	08/23 16:30 M	atrix: Water	
Parameters	Results	Units	PQL	MDL	DF	Prepared	Analyzed	CAS No.	Qual
Field Data	Analytical Pace Anal	Method: ytical Services	- Ormond B	Beach					
Field pH Field Temperature Field Specific Conductance Oxygen, Dissolved Turbidity	7.49 19.4 1061.0 6.23 5.47	Std. Units deg C umhos/cm mg/L NTU			1 1 1 1		02/08/23 10:12 02/08/23 10:12 02/08/23 10:12 02/08/23 10:12 02/08/23 10:12	7782-44-7	
6010 MET ICP	-	Method: EPA 6 ytical Services			od: EPA	A 3010			
Iron	0.82	mg/L	0.040	0.025	1	02/09/23 05:56	02/10/23 04:38	7439-89-6	
9222D Fecal Coliform	•	Method: SM 92 ytical Services			od: SM	1 9222D			
Fecal Coliforms	66.0	CFU/100 mL	2.0	2.0	2	02/08/23 17:58	02/09/23 16:02		
Salinity by Conductivity	•	Method: SM 25 ytical Services							
Salinity	7.0 U	ppt	7.0	7.0	1		02/19/23 11:04		
2540D Total Suspended Solids	•	Method: SM 25 ytical Services		Beach					
Total Suspended Solids	5.0 U	mg/L	5.0	5.0	1		02/14/23 21:22		PP
5210B BOD, 5 day	-	Method: SM 52 ytical Services		Beach					
BOD, 5 day	2.0 U	mg/L	2.0	2.0	1	02/09/23 13:35	02/14/23 15:44		
300.0 IC Anions 28 Days	-	Method: EPA 3 ytical Services		Beach					
Chloride	219	mg/L	25.0	12.5	5		02/14/23 06:37	16887-00-6	
350.1 Ammonia	•	Method: EPA 3 ytical Services		Beach					
Nitrogen, Ammonia	0.070	mg/L	0.050	0.035	1		02/09/23 21:55	7664-41-7	
351.2 Total Kjeldahl Nitrogen	-	Method: EPA 3 ytical Services			od: EP	A 351.2			
Nitrogen, Kjeldahl, Total	0.66	mg/L	0.50	0.20	1	02/10/23 14:32	02/19/23 15:24	7727-37-9	
353.2 Nitrogen, NO2/NO3 unpres	•	Method: EPA 3 ytical Services		Beach					
Nitrogen, NO2 plus NO3 Nitrogen, Nitrate Nitrogen, Nitrite	0.20 0.20 0.025 U	mg/L mg/L mg/L	0.050 0.050 0.050	0.015 0.025 0.025	1 1 1		02/09/23 07:12 02/09/23 07:12 02/09/23 07:12	14797-55-8	



#### **ANALYTICAL RESULTS**

Project: Quarterly SW Pace Project No.: 35777944

Date: 03/02/2023 11:41 AM

Sample: BRIDGE	Lab ID:	35777944001	Collected	d: 02/08/23	3 10:12	Received: 02/	/08/23 16:30 Ma	atrix: Water	
Parameters	Results	Units	PQL	MDL	DF	Prepared	Analyzed	CAS No.	Qual
365.1 Orthophosphate as P	Analytical	Method: EPA 3	65.1						
	Pace Anal	ytical Services	- Ormond E	Beach					
Orthophosphate as P	0.032	mg/L	0.0040	0.0038	1		02/08/23 20:37		
365.4 Phosphorus, Total		Method: EPA 3 lytical Services			od: EP	A 365.4			
Phosphorus, Total (as P)	0.077 I	mg/L	0.10	0.070	1	02/10/23 14:32	02/19/23 15:24	7723-14-0	
Un-ionized Ammonia, Ammonium	•	Method: FLDE							
Nitrogen, Ammonium Nitrogen, Ammonia (Unionized)	0.069 0.020 U	mg/L mg/L	0.050 0.020	0.035 0.020	1 1		03/02/23 07:25 03/02/23 07:25	7764-41-7	N2



Project: Quarterly SW

Pace Project No.: 35777944

QC Batch: 895279

SM 9222D

Analysis Method: Analysis Description: SM 9222D

9222D MBIO Fecal Coliform

MDL

Laboratory:

Pace Analytical Services - Ormond Beach

Associated Lab Samples: 35777944001

Parameter

METHOD BLANK: 4924283

Matrix: Water

Associated Lab Samples: 35777944001

> Blank Result

Reporting Limit

Analyzed

Qualifiers

Fecal Coliforms

Date: 03/02/2023 11:41 AM

QC Batch Method:

Units CFU/100 mL

1.0 U

1.0

1.0 02/09/23 16:02

Results presented on this page are in the units indicated by the "Units" column except where an alternate unit is presented to the right of the result.



Project: Quarterly SW
Pace Project No.: 35777944

QC Batch: 892944 Analysis Method: EPA 6010
QC Batch Method: EPA 3010 Analysis Description: 6010 MET

Laboratory: Pace Analytical Services - Ormond Beach

Associated Lab Samples: 35777944001

METHOD BLANK: 4909873 Matrix: Water

Associated Lab Samples: 35777944001

Iron

Date: 03/02/2023 11:41 AM

 Parameter
 Units
 Blank Reporting Result
 Reporting Limit
 MDL
 Analyzed
 Qualifiers

 Iron
 mg/L
 0.025 U
 0.040
 0.025 02/10/23 03:27

LABORATORY CONTROL SAMPLE: 4909874

mg/L

1300 ug/L

Spike LCS LCS % Rec Conc. Result % Rec Limits Qualifiers Parameter Units Iron mg/L 2.5 2.6 103 80-120

2.5

MATRIX SPIKE & MATRIX SPIKE DUPLICATE: 4909875 4909876 MSD MS 35777678001 Spike Spike MS MSD MS MSD % Rec Max Parameter Units Conc. Conc. Result Result % Rec % Rec **RPD** RPD Qual Result Limits

2.5

3.8

3.9

102

104

75-125

20

Results presented on this page are in the units indicated by the "Units" column except where an alternate unit is presented to the right of the result.



Project:

Salinity

Salinity

SAMPLE DUPLICATE: 4925474

Date: 03/02/2023 11:41 AM

Parameter

Quarterly SW

#### **QUALITY CONTROL DATA**

Pace Project No.: 35777944 QC Batch: 895470 Analysis Method: SM 2520B Modified QC Batch Method: SM 2520B Modified Analysis Description: Salinity Conductivity Laboratory: Pace Analytical Services - South Florida Associated Lab Samples: 35777944001 METHOD BLANK: Matrix: Water Associated Lab Samples: 35777944001 Blank Reporting Limit MDL Qualifiers Parameter Units Result Analyzed Salinity 7.0 U 7.0 7.0 02/19/23 11:02 ppt LABORATORY CONTROL SAMPLE: 4925472 Spike LCS LCS % Rec Conc. Result % Rec Limits Qualifiers Parameter Units Salinity 35 36.9 105 90-110 ppt SAMPLE DUPLICATE: 4925473 35777944001 Dup Max Parameter Units Result Result **RPD RPD** Qualifiers

7.0 U

34.3

35779098001

Result

ppt

Units

ppt

7.0 U

34.4

RPD

0

Dup

Result

5

5

Qualifiers

Max

RPD

Results presented on this page are in the units indicated by the "Units" column except where an alternate unit is presented to the right of the result.



Total Suspended Solids

Total Suspended Solids

Date: 03/02/2023 11:41 AM

SAMPLE DUPLICATE: 4917908

Parameter

Quarterly SW

35777944

Project:

#### **QUALITY CONTROL DATA**

Pace Project No.: QC Batch: 894283 Analysis Method: SM 2540D QC Batch Method: SM 2540D Analysis Description: 2540D Total Suspended Solids Pace Analytical Services - Ormond Beach Laboratory: Associated Lab Samples: 35777944001 METHOD BLANK: 4917906 Matrix: Water Associated Lab Samples: 35777944001 Blank Reporting Limit MDL Qualifiers Parameter Units Result Analyzed Total Suspended Solids 5.0 U 5.0 5.0 02/14/23 21:22 mg/L LABORATORY CONTROL SAMPLE: 4917907 Spike LCS LCS % Rec Conc. Result % Rec Limits Qualifiers Parameter Units

93.0

Dup

Result

11.0

93

**RPD** 

5

90-110

Max

**RPD** 

Qualifiers

10 PP

SAMPLE DUPLICATE: 4917909						
		35777653003	Dup		Max	
Parameter	Units	Result	Result	RPD	RPD	Qualifiers
Total Suspended Solids	mg/L	80.0	100	22	10	J(D6)

10.5

99.7

35777989002

Result

mg/L

Units

mg/L

Results presented on this page are in the units indicated by the "Units" column except where an alternate unit is presented to the right of the result.



Project: Quarterly SW Pace Project No.: 35777944

QC Batch: 893026 Analysis Method: SM 5210B
QC Batch Method: SM 5210B Analysis Description: 5210B BOD, 5 day

Laboratory: Pace Analytical Services - Ormond Beach

Associated Lab Samples: 35777944001

METHOD BLANK: 4910190 Matrix: Water

Associated Lab Samples: 35777944001

ParameterUnitsBlank Reporting ResultReporting LimitMDLAnalyzedQualifiersBOD, 5 daymg/L2.0 U2.02.002/14/23 14:52

*y* 

LABORATORY CONTROL SAMPLE: 4910192

Spike LCS LCS % Rec Conc. Result % Rec Limits Qualifiers Parameter Units BOD, 5 day mg/L 198 172 87 85-115

SAMPLE DUPLICATE: 4910193

Date: 03/02/2023 11:41 AM

35777748001 Dup Max **RPD** Parameter Units Result Result **RPD** Qualifiers 590 BOD, 5 day mg/L 589 0 20

Results presented on this page are in the units indicated by the "Units" column except where an alternate unit is presented to the right of the result.



Project: Quarterly SW Pace Project No.: 35777944

QC Batch: 893917 QC Batch Method: EPA 300.0 Analysis Method: EPA 300.0
Analysis Description: 300.0 IC Anions

Laboratory:

Pace Analytical Services - Ormond Beach

Associated Lab Samples: 35777944001

METHOD BLANK: 4915413

Date: 03/02/2023 11:41 AM

Chloride

Matrix: Water

Associated Lab Samples: 35777944001

 Parameter
 Units
 Blank Reporting Result
 Limit
 MDL
 Analyzed
 Qualifiers

 mg/L
 2.5 U
 5.0
 2.5 02/14/23 03:43

LABORATORY CONTROL SAMPLE: 4915414

Spike LCS LCS % Rec Conc. Result % Rec Limits Qualifiers Parameter Units Chloride mg/L 50 49.0 98 90-110

MATRIX SPIKE & MATRIX SPIKE DUPLICATE: 4917151 4917152

MS MSD

35777835005 Spike Spike MS MSD MS MSD % Rec Max Parameter Units Conc. Conc. Result Result % Rec % Rec **RPD** RPD Qual Result Limits 20 Chloride mg/L 15.2 50 50 63.9 65.5 97 101 90-110 3

Results presented on this page are in the units indicated by the "Units" column except where an alternate unit is presented to the right of the result.



Quarterly SW Project: Pace Project No.: 35777944

QC Batch: 893278 QC Batch Method: EPA 350.1

Date: 03/02/2023 11:41 AM

Analysis Method: EPA 350.1 Analysis Description:

350.1 Ammonia

Laboratory:

Pace Analytical Services - Ormond Beach

Associated Lab Samples: 35777944001

METHOD BLANK: Matrix: Water

Associated Lab Samples: 35777944001

> Blank Reporting MDL Qualifiers Parameter Units Result Limit Analyzed

Nitrogen, Ammonia 0.035 U 0.050 0.035 02/09/23 21:04 mg/L

LABORATORY CONTROL SAMPLE: 4911715

Spike LCS LCS % Rec Conc. Result % Rec Limits Qualifiers Parameter Units Nitrogen, Ammonia 1.0 100 90-110 mg/L

MATRIX SPIKE & MATRIX SPIKE DUPLICATE: 4911717 4911716

MSD MS 35776887001 Spike Spike MS MSD MS MSD % Rec Max Parameter Units Conc. Result Result % Rec % Rec **RPD** RPD Qual Result Conc. Limits 19.1 20 J(M1) Nitrogen, Ammonia mg/L 18.2 19.1 87 82 90-110

MATRIX SPIKE & MATRIX SPIKE DUPLICATE: 4911718 4911719

MS MSD 35777029001 MS MSD MS MSD % Rec Spike Spike Max **RPD** RPD Parameter Units Result Conc. Conc. Result Result % Rec % Rec Limits Qual 0.035 U 1 1 1.0 99 Nitrogen, Ammonia 0.99 100 0 20 mg/L 90-110

Results presented on this page are in the units indicated by the "Units" column except where an alternate unit is presented to the right of the result.



Project: Quarterly SW Pace Project No.: 35777944

QC Batch: 893260 QC Batch Method: EPA 351.2 Analysis Method:

EPA 351.2

Analysis Description:

351.2 TKN

Laboratory:

Pace Analytical Services - Ormond Beach

Associated Lab Samples: 35777944001

METHOD BLANK: 4911583

Matrix: Water

Associated Lab Samples: 35777944001

LABORATORY CONTROL SAMPLE:

Date: 03/02/2023 11:41 AM

Blank Reporting

ParameterUnitsResultLimitMDLAnalyzedQualifiersNitrogen, Kjeldahl, Totalmg/L0.20 U0.500.20 02/19/23 14:56

Spike LCS LCS % Rec Conc. Result % Rec Limits Qualifiers Parameter Units Nitrogen, Kjeldahl, Total 20 19.2 96 90-110 mg/L

MATRIX SPIKE & MATRIX SPIKE DUPLICATE: 4911586 4911585

4911584

MS MSD

35778015001 Spike Spike MS MSD MS MSD % Rec Max Parameter Units Conc. Conc. Result Result % Rec **RPD** RPD Result % Rec Limits Qual Nitrogen, Kjeldahl, Total 20 mg/L 51.9 20 20 71.6 71.4 98 97 90-110 0

MATRIX SPIKE & MATRIX SPIKE DUPLICATE: 4911588 4911587

MS MSD

35778015002 MS MSD MS MSD % Rec Spike Spike Max **RPD** RPD Parameter Units Result Conc. Conc. Result Result % Rec % Rec Limits Qual 51.5 20 20 Nitrogen, Kjeldahl, Total 73.3 73.2 109 109 0 20 mg/L 90-110

Results presented on this page are in the units indicated by the "Units" column except where an alternate unit is presented to the right of the result.



QC Batch Method:

Date: 03/02/2023 11:41 AM

#### **QUALITY CONTROL DATA**

Project: Quarterly SW Pace Project No.: 35777944

QC Batch: 892936 EPA 353.2

Analysis Description: 353.2 Nitrate + Nitrite, Unpres.

EPA 353.2

Laboratory:

Analysis Method:

Pace Analytical Services - Ormond Beach

Associated Lab Samples: 35777944001

METHOD BLANK: 4909843 Matrix: Water

Associated Lab Samples: 35777944001

		Blank	Reporting			
Parameter	Units	Result	Limit	MDL	Analyzed	Qualifiers
Nitrogen, Nitrate	mg/L	0.025 U	0.050	0.025	02/09/23 07:03	
Nitrogen, Nitrite	mg/L	0.025 U	0.050	0.025	02/09/23 07:03	
Nitrogen, NO2 plus NO3	mg/L	0.015 U	0.050	0.015	02/09/23 07:03	

LABORATORY CONTROL SAMPLE:	4909844	Spike	LCS	LCS	% Rec	
Parameter	Units	Conc.	Result	% Rec	Limits	Qualifiers
Nitrogen, Nitrite	mg/L	1	0.97	97	90-110	
Nitrogen, NO2 plus NO3	mg/L	2	2.1	103	90-110	

MATRIX SPIKE & MATRIX SF	PIKE DUPLI	ICATE: 4909	846		4909845							
			MS	MSD								
		35777921002	Spike	Spike	MS	MSD	MS	MSD	% Rec		Max	
Parameter	Units	Result	Conc.	Conc.	Result	Result	% Rec	% Rec	Limits	RPD	RPD	Qual
Nitrogen, Nitrite	mg/L	0.025 U	1	1	0.84	0.85	84	85	90-110	1	20	J(M1)
Nitrogen, NO2 plus NO3	mg/L	0.85	2	2	2.6	2.6	87	88	90-110	1	20	J(M1)

MATRIX SPIKE & MATRIX SI	PIKE DUPLIC	CATE: 4909	848		4909847	'						
			MS	MSD								
	3	5777999002	Spike	Spike	MS	MSD	MS	MSD	% Rec		Max	
Parameter	Units	Result	Conc.	Conc.	Result	Result	% Rec	% Rec	Limits	RPD	RPD	Qual
Nitrogen, Nitrite	mg/L	0.025 U	1	1	0.86	0.87	86	87	90-110	0	20	J(M1)
Nitrogen, NO2 plus NO3	mg/L	0.015 U	2	2	1.8	1.8	90	90	90-110	0	20	

Results presented on this page are in the units indicated by the "Units" column except where an alternate unit is presented to the right of the result.



EPA 365.1

Project: Quarterly SW Pace Project No.: 35777944

QC Batch: 892879

QC Batch Method: EPA 365.1 Analysis Description: 365.1 Orthophosphate as P

Laboratory: Pace Analytical Services - Ormond Beach

Associated Lab Samples: 35777944001

METHOD BLANK: 4909286 Matrix: Water

Associated Lab Samples: 35777944001

Date: 03/02/2023 11:41 AM

Blank Reporting
Parameter Units Result Limit MDL Analyzed Qualifiers

Analysis Method:

Orthophosphate as P mg/L 0.0038 U 0.0040 0.0038 02/08/23 20:11

LABORATORY CONTROL SAMPLE: 4909287

Spike LCS LCS % Rec Conc. Result % Rec Limits Qualifiers Parameter Units Orthophosphate as P mg/L 0.1 0.098 98 90-110

MATRIX SPIKE & MATRIX SPIKE DUPLICATE: 4909289 4909288

MSD MS 35777834002 Spike Spike MS MSD MS MSD % Rec Max Parameter Units Conc. Conc. Result Result **RPD** RPD Result % Rec % Rec Limits Qual Orthophosphate as P 0.59 20 mg/L 0.1 0.1 0.68 0.68 97 96 90-110 0

MATRIX SPIKE & MATRIX SPIKE DUPLICATE: 4909291 4909290

MS MSD 35777826002 MS MSD MS MSD % Rec Spike Spike Max **RPD** RPD Parameter Units Result Conc. Conc. Result Result % Rec % Rec Limits Qual 0.1 0.74 93 Orthophosphate as P 0.65 0.1 0.74 89 90-110 20 J(M1) mg/L

Results presented on this page are in the units indicated by the "Units" column except where an alternate unit is presented to the right of the result.



Project: Quarterly SW Pace Project No.: 35777944

QC Batch: 893262

OC Batch Method: EPA 365.4

QC Batch Method: EPA 365.4 Analysis Description:

Analysis Description: 365.4 Phosphorus

Laboratory: Pace Analytical Services - Ormond Beach

EPA 365.4

Associated Lab Samples: 35777944001

METHOD BLANK: 4911594 Matrix: Water

Associated Lab Samples: 35777944001

Blank Reporting
Parameter Units Result Limit MDL Analyzed Qualifiers

Analysis Method:

Phosphorus, Total (as P) mg/L 0.070 U 0.10 0.070 02/19/23 15:28

LABORATORY CONTROL SAMPLE: 4911595

Date: 03/02/2023 11:41 AM

Spike LCS LCS % Rec Conc. Result % Rec Limits Qualifiers Parameter Units Phosphorus, Total (as P) 3.9 97 90-110 mg/L

MATRIX SPIKE & MATRIX SPIKE DUPLICATE: 4911597 4911596

MSD MS 35778015001 Spike Spike MS MSD MS MSD % Rec Max Parameter Units Conc. Result Result **RPD** RPD Result Conc. % Rec % Rec Limits Qual Phosphorus, Total (as P) 0.088 1 20 mg/L 4 4 4.0 4.0 98 98 80-120

MATRIX SPIKE & MATRIX SPIKE DUPLICATE: 4911599 4911598

MS MSD 35778015002 MS MSD MS MSD % Rec Spike Spike Max **RPD** RPD Parameter Units Result Conc. Conc. Result Result % Rec % Rec Limits Qual Phosphorus, Total (as P) 0.10 4 4 4.1 4.0 99 99 80-120 0 20 mg/L

Results presented on this page are in the units indicated by the "Units" column except where an alternate unit is presented to the right of the result.



#### **QUALIFIERS**

Project: Quarterly SW Pace Project No.: 35777944

#### **DEFINITIONS**

DF - Dilution Factor, if reported, represents the factor applied to the reported data due to dilution of the sample aliquot.

ND - Not Detected at or above adjusted reporting limit.

TNTC - Too Numerous To Count

MDL - Adjusted Method Detection Limit.

PQL - Practical Quantitation Limit.

RL - Reporting Limit - The lowest concentration value that meets project requirements for quantitative data with known precision and bias for a specific analyte in a specific matrix.

S - Surrogate

1,2-Diphenylhydrazine decomposes to and cannot be separated from Azobenzene using Method 8270. The result for each analyte is a combined concentration.

Consistent with EPA guidelines, unrounded data are displayed and have been used to calculate % recovery and RPD values.

LCS(D) - Laboratory Control Sample (Duplicate)

MS(D) - Matrix Spike (Duplicate)

**DUP - Sample Duplicate** 

RPD - Relative Percent Difference

NC - Not Calculable.

SG - Silica Gel - Clean-Up

U - Indicates the compound was analyzed for, but not detected.

N-Nitrosodiphenylamine decomposes and cannot be separated from Diphenylamine using Method 8270. The result reported for each analyte is a combined concentration.

Reported results are not rounded until the final step prior to reporting. Therefore, calculated parameters that are typically reported as "Total" may vary slightly from the sum of the reported component parameters.

Pace Analytical is TNI accredited. Contact your Pace PM for the current list of accredited analytes.

TNI - The NELAC Institute.

#### **ANALYTE QUALIFIERS**

Date: 03/02/2023 11:41 AM

1	The reported value is between the laboratory method detection limit and the laboratory practical quantitation limit.	

U Compound was analyzed for but not detected.

J(D6) Estimated Value. The relative percent difference (RPD) between the sample and sample duplicate exceeded laboratory control limits

J(M1) Estimated Value. Matrix spike recovery exceeded QC limits. Batch accepted based on laboratory control sample (LCS) recovery.

N2 The lab does not hold NELAC/TNI accreditation for this parameter but other accreditations/certifications may apply. A

complete list of accreditations/certifications is available upon request.

PP The mass of dried residue obtained did not meet the test method requirements based on volume used.



#### **QUALITY CONTROL DATA CROSS REFERENCE TABLE**

Project: Quarterly SW Pace Project No.: 35777944

Date: 03/02/2023 11:41 AM

Lab ID	Sample ID	QC Batch Method	QC Batch	Analytical Method	Analytical Batch
35777944001	BRIDGE			_	
35777944001	BRIDGE	EPA 3010	892944	EPA 6010	893036
35777944001	BRIDGE	SM 9222D	895279	SM 9222D	895281
35777944001	BRIDGE	SM 2520B Modified	895470		
35777944001	BRIDGE	SM 2540D	894283		
35777944001	BRIDGE	SM 5210B	893026	SM 5210B	893974
35777944001	BRIDGE	EPA 300.0	893917		
35777944001	BRIDGE	EPA 350.1	893278		
35777944001	BRIDGE	EPA 351.2	893260	EPA 351.2	894723
35777944001	BRIDGE	EPA 353.2	892936		
35777944001	BRIDGE	EPA 365.1	892879		
35777944001	BRIDGE	EPA 365.4	893262	EPA 365.4	894724
35777944001	BRIDGE	FLDEP SOP 10/03/83	898500		

# MO#: 35777944

# CHAIN-OF-CUSTODY / Analytical Request Document The Chain-of-Custody is a LEGAL DOCUMENT. All relevant fields must be completed accurately.

	3		Joyce Hartel			Attention		Joyce Hartel	le.											
Address		Copy To:				Compar	Company Name:	Fellsmere WCD	re WCD							Regu	Regulatory Agency	encv		
	Fellsmere, FL 32948					Address:		PO Box 438 Fellsmere FL	Felism !	ere FL	32948		Z D	NPDES	Ö	GROUND WATER	WATER		☐ DRINKING WATER	NG WA
Email 10:		er No				Pace Quote	note:						TSU 🗆	Ti		RCRA		et.	VOTHER	V
Phone:	9		Quarterly SW			Pace Pr	Pace Project Manager:		Vicky Rickman	ckman						Stat	State / Location	ш		п
ednest	Requested Due Date/TAT: Standard TOT	Project Number:				Pace Profile #:	П	4640									교	l		
											æ	equeste	d Analy	Requested Analysis Filtered (Y/N)	ned (Y/N					L
	Section D Required Client Information MATRIX	CODE to left)		COLLECTED	No		Pres	Preservatives	Sé	↑N/A					×			0		
	Dinking Water Water Waste Water Product Soll/Solid	OW WT S L OL	COMPOSITE	E COMPOSITE END/GRAB		SA				tis9T s		СНИПО	MF				(N/Y) en			
ITEM #	Wipe (A-Z, 0-9 / , -) Sample IDs MUST BE UNIQUE Tissue	다 다 다 한 수 등 등 등 등 등 등 등 등 등 등 등 등 등 등 등 등 등 등	DATE	NE DATE	H M SAMPLE TEMP A	# OF CONTAINE	°ONH °OS <sup>z</sup> H	NgOH HCI	Na <sub>2</sub> S <sub>2</sub> O <sub>3</sub> Methanol	<b>↑Analyse</b>	103, NO2, CI 30D	188 183, ТКИ, ТР,	Fecal Coliform	salinity PO40	+O.10		Residual Chlori	9	Pare Project Noil ah I D	1,00 1,40 1,40
1	BRIDGE	WT G		15	10i7	8	<i>-</i>		ļ-		-	+	-	5		F	-		and and and	970
2						-														
n										, ili						F				
4																				
10																				
9 1																				
. 00												-			+	F	+	Į.	1	
6								-		7										
10										114										
11																				
12	ADDITIONAL COMMENTS	RELINQUIS	RELINQUISHED BY / AFFILIATION	ATION	DATE	TIME		ACC	ACCEPTED BY / AFFILIATION	3Y/AFF	FILIATION		10	DATE	_ F	TIME	<b>=</b> "	AMPLE	SAMPLE CONDITIONS	SNS
		W III	VO /VT	1/4	7 503	ū	25 AM	и.	16/2	2.2	0/5	5	G		12.	Ċ	1			
			10	/	1	-		1		1	1	Y	1	0	4	-	1		•	
		044	Sali Me	9	N N N	(6.	m	>	A			O	-0	-73	9	630 (	20	7	2	7
			0	A MANOI CO NAME	AE AND CICNATUDE	u														
			PRIN		SAMPLER	100							2	Ĭ.				uo pe	Á	S
Pag			SIGN		SAMPLER:	FILE	Sur Norton	Mostra	m		DATE	DATE Signed	1	X	73		TEMP	Y/N)	belied belied TelooC	X/N)
10						-					(IMINE)	11111	,	)	1		1	1	S	3

rm (SCUR)

Proje Project Mana

Due Date: 02/20/23

CLIENT: 36-FELLSM

Clie

Date and Initials of person: Examining contents: Label:\_ Deliver: pH:\_

Thermometer Used: T-4-07 Date: 215	8 123 Time: 1650 Initials: ZRB
State of Origin:	WV projects, all containers verified to ≤6 °C
Cooler #1 Temp.*CO.4 (Visual) - 0.1 (Correction Factor)	(Actual) Samples on ice, cooling process has begun
Cooler #2 Temp.°C (Visual) (Correction Factor)	
Cooler #3 Temp.*C(Visual)(Correction Factor)	
Cooler #4 Temp.°C(Visual)(Correction Factor)	
Cooler #5 Temp.*C(Visual)(Correction Factor)	
Cooler #6 Temp.*C(Visual)(Correction Factor)	
Recheck for OOT °C(Visual)(Correction Facto	
Courier: ☐ Fed Ex ☐ UPS ☐ USPS ☐ Client ☐	Commercial Pace Other
Shipping Method: ☐ First Overnight ☐ Priority Overnight ☐ Stand	dard Overnight ☐ Ground ☐ International Priority
□ Other	
Billing: ☐ Recipient ☐ Sender ☐ Third Party	☐ Credit Card ☐ Unknown
Tracking #	
Custody Seal on Cooler/Box Present: Yes No Seal	s intact: Yes No lce: Wet Blue Melted None
Packing Material: Bubble Wrap Bubble Bags None [	Other . SPS.
Samples shorted to lab (If Yes, complete) Shorted Date: 2	-8-23 Shorted Time: \7\0 Qty:
	Comments:
Chain of Custody Present	
Chain of Custody Filled Out	
Relinquished Signature & Sampler Name COC Yes I No IN/	
Samples Arrived within Hold Time	
Rush TAT requested on COC	
Sufficient Volume	
Correct Containers Used	
Containers Intact	
Sample Labels match COC (sample IDs & date/time of	
Collection)  All containers needing acid/base preservation have	Preservation Information:
been checked.  All Containers needing preservation are found to be in	Preservative:
compliance with EPA recommendation:	Lot #/Trace #:  Date: Time:
Exceptions: Vials, Microbiology, O&G, PPAS	Initials:
Headspace in VOA Vials? ( >6mm): ☐Yes ☐ No ☐N//	
Trip Blank Present: □Yes □ No □N//	A Company of the Comp
Comments/ Resolution (use back for additional comments):	ĬĬ.